

DOW JONES | News Corp * * * * *

DJIA 38797.38 **▲** 125.69 0.33% **NASDAQ** 15942.55 **V** 0.3%

STOXX 600 487.46 **▲** 0.5%

10-YR. TREAS. ▲ 4/32, yield 4.170%

OIL \$76.92 **\$**0.08

GOLD \$2,018.20 **v** \$5.10

 $\star \star \star \star \5.00

EURO \$1.0773 YEN 149.35

What's News

 Decades after automation began taking and transforming manufacturing jobs, artificial intelligence is coming for the higher-ups in the corporate office, with the list of white-collar layoffs growing almost daily. A1

The S&P 500 backed off its record, shedding 0.1% ahead of inflation data and a spate of earnings this week, while the Nasdaq fell 0.3% and the Dow gained 0.3%. B11

Carl Icahn has a nearly 10% stake in JetBlue and may consider pushing for board representation, in one of the billionaire's boldest moves since a short-seller attacked his firm last year. B1

The U.S. is attempting to break China's dominance in solar energy by employing subsidies to help build a solar-manufacturing supply chain almost from scratch. B1

◆ California startup Lilac plans to start construction this summer on a project to extract lithium, obtaining a key element for rechargeable batteries used in electric vehicles. B1

• CymaBay shares jumped nearly 25% to hit a record after the clinical-stage biopharmaceutical company agreed to be acquired by Gilead for \$4.3 billion. B6

Digital freight broker CDL 1000 acquired competitor NEXT Trucking in an equity deal that extends consolidation in the business of matching trucks and shipments. B4

A consortium of investors including private-equity company EQT agreed to offer the equivalent of \$1.64 billion for French digital music company Believe. B4

World-Wide

Israeli counterterrorism police and intelligence agents rescued two hostages held in Rafah, on the Gaza Strip's border with Egypt, killing at least three militants as Israeli airstrikes rained down on Hamas operation centers. A1 **israei proposeα τne** cre ation of sprawling tent cities in Gaza as part of an evacuation plan to be funded by the U.S. and its Arab Gulf partners ahead of an impending invasion of Rafah. A6



CLOSE-UP: Model Irina Shayk presents a creation from the Carolina Herrera Fall/Winter 2024 collection as Vogue Editor-in-Chief Anna Wintour, Demi Moore, Diane Kruger and Becky G attend the show during New York Fashion Week.

Fast-Evolving AI at Work Starts To Threaten White-Collar Jobs

INSIDE

BY RAY A. SMITH

Decades after automation began taking and transforming manufacturing jobs, artificial intelligence is coming for the higher-ups in the corporate office.

The list of white-collar layoffs is growing almost daily and include jobs cuts at Google, Duolingo and UPS in recent weeks. While the total number of jobs directly lost to generative AI remains low, some of these companies and others have linked cuts to new productivity-boosting technologies like machine learning and other AI applications.

Generative AI could soon upend a much bigger share of white-collar jobs, including middle and high-level managers, according to company consultants and executives. Unlike previous waves of automation technology, generative AI doesn't just speed up rou-tine tasks or make predictions by recognizing data patterns. It has the power to create content and synthesize ideas-in essence, the kind of knowledge work millions of people now do behind computers.

That includes managerial roles, many of which might

never come back, the corporate from AI. Other companies are executives and consultants said. They predict the fast-evolving technology will revamp or replace work now done up and down the corporate ladder in industries ranging from tech-

"This wave [of technology] is a potential replacement or an enhancement for lots of critical-thinking, white-collar jobs," said Andy Challenger, senior vice president of outplacement firm Challenger, Gray & Christmas.

Some of the job cuts taking place already are a direct result of the changes coming

cutting jobs to spend more money on the promise of AI and under pressure to operate more efficiently.

Meanwhile, business leaders said AI could affect future head counts in other ways. At chemical company Chemours, executives predicted they won't have to recruit as many people in the future.

"As the company grows, we'll need fewer new hires as opposed to having to do a significant retrenchment," Chief Executive Mark E. Newman said.

Since last May, companies Please turn to page A10

Inside **Israel's** Daring Hostage Rescue

Elite team stormed building as airstrikes rained down, killing about 70 Palestinians

TEL AVIV—Palestinians in the city of Rafah, on the Gaza Strip's border with Egypt, awoke Monday to the sound of explosions. It was 1:50 a.m., but it looked like daytime outside.

> By Chao Deng, Fatima AbdulKarim, Anat Peled and Carrie Keller-Lynn

"I never witnessed such a violent night since the war began," said Hanan Abdulkarim. who said her window was flashing white when she and her 6-year-old son woke up. "I was 100% sure we were going to die at that moment."

Minutes earlier, an elite Israeli team of counterterrorism police and intelligence agents had used explosives to break through a blast door and rush into the second floor of a residential building in the city. They exchanged fire with militants, killing at least three of them.

They quickly surrounded two men—70-year-old Luis Har and 61-year-old Fernando Simon Marman-and attempted to shield them with their bodies. Both men are dual Israeli-Argentinian citizens and had been taken from Kibbutz Nir Yitzhak on Oct. 7. They were thin and weak after 129 days in captivity.

As the rescue at the residential building unfolded, airstrikes rained down on opera-Please turn to page A6

 Israel proposes evacuation before attack.....

nology to chemicals.

China's Baby Bust

Trump asked the Supreme Court to block a recent ruling that denied him blanket immunity for alleged crimes he committed as president, a move that could further delay proceedings on charges he plotted to overturn the 2020 election results. A3

Uterine cancer rates have been increasing by about 1% annually over the past decade, and will kill some 13,250 women in the U.S. this year, the American Cancer Society estimates. A1

Two former executives at FirstEnergy and the former chairman of the Public Utilities Commission of Ohio were indicted on public corruption charges related to a nuclear bribery scandal in the state. A2

The U.S. seized a Venezuelan-owned cargo jet with ties to Iran's Islamic Revolutionary Guard Corps that was grounded in Argentina after its arrival two years ago prompted an investigation into possible terrorism ties, Biden administration officials said. A16

The Biden campaign,

ramping up its efforts to reach younger voters, joined TikTok despite national-security concerns over the app. A4

Finance & Markets B11	Markets Digest B7 Opinion
Heard on Street B12	World News A6,16



Cancer Is On the Rise, Survival Rate Isn't

By BRIANNA ABBOTT

Uterine

Stacy Hernandez always had irregular periods. But when the bleeding wouldn't stop, she got scared.

She said she visited her general practitioner and urgent care at least six times. Doctors changed her birth-control medications, blamed her excess weight and suggested the bleeding would eventually subside.

It didn't. After more than a year, a doctor ordered an ultrasound followed by a test that finally identified the problem: uterine cancer.

"It was surreal," said Hernandez, 31 years old, who is undergoing treatment near her home in Utah. "It's not OK for them to dismiss it like that.'

Uterine is the only cancer for which survival has fallen in the past four decades, the American Cancer Society said. The disease will kill some 13,250 women in the U.S. this year, the group estimated, surpassing ovarian cancer to become the deadliest gynecologic cancer.

Case rates have been increasing by about 1% annually over the past decade, with steeper rises for Black and Hispanic women. Rising obesity rates are partly to blame because excess weight increases estrogen levels that can fuel the cancer. researchers said. And fewer women are getting their uteruses removed to treat abnormal Please turn to page A2



U.S. NEWS Kamala Harris, in an interview with the Journal, details her priorities. A4

These Wedding Venues Give New Twist on Ol' Ball and Chain

Former clinks, such as one that held Al Capone, rent space for your special event

By JOEL MILLMAN

PHILADELPHIA—Christina Spence is already looking forward to her next stint at Eastern State Penitentiary.

The prison (that once held Al Capone and bank robber Willie Sutton) is where she and husband Ricky Scalia eloped in 2021. In 2026, she expects to be back behind those walls-celebrating her fifth wedding anniversary in a venue some might describe as de-

cidedly catchy and anti-fancy. 'My cousin got married in a castle. We wanted to have a unique stress free ceremony.' says Spence, the 41-year-old mother of three, about her nuptials to Scalia, a barber. It was the two of them, a pastor



PERSONAL JOURNAL Parental controls don't work-here's how to keep children safe online. A9

and a photographer. dragged my dress past Al Ca-

pone's cell and we laughed and danced and had a ball!" Spence is not solitary in her pursuit.

Eastern State, which operated as a Pennsylvania maximum security penitentiary for 142 years and closed in 1971, today is a historic site, which, like other museums and landmarks, rents its halls and domed chambers to private parties. Couples looking for

are choosing a stretch behind bars at former prisons for weddings, anniversaries and Valentine's Day dates. Others bunk on cell slabs in Airbnbs that offer stays in former jails from Iowa to New Zealand to

Is Hard to Reverse

Miscalculations 40 years ago led to a lasting one-child mindset

BY LIYAN QI

China's baby bust is happening faster than many expected, raising fears of a demographic collapse. And coping with the fallout may now be complicated by miscalculations made more than 40 years ago.

The rapid shift under way today wasn't projected by the architects of China's onechild policy-one of the biggest social experiments in history, instituted in 1980. At the time, governments around the world feared overpopulation would hold back economic growth. A Moscow-trained missile scientist led the push for China's policy, based on tables of calculations that applied mathematical models

Super Bowl viewership

125 million

100

75

25

1970

'80

'90

2000

'10

'20

used to calculate rocket trajectories to population growth.

Four decades later, China is aging much earlier in its development than other major economies did. The shift to fewer births and more elderly citizens threatens to hold back economic growth. In a generation that grew up without siblings, young women are increasingly reluctant to have children-and there are fewer of them everv year. Beijing is at a loss to change the mindset brought about by the policy.

Births in China fell by more than 500,000 last year, according to recent government data, accelerating a population drop that started in 2022. Officials cited a

123.4 million*

Please turn to page A8

Super Bowl Sets TV Record

Ratings for the Kansas City Chiefs' victory in the Super Bowl on Sunday were the highest for any television program in U.S history, according to preliminary data. breaking the record of the 2023 Super Bowl that the Chiefs also won. B3

Belle of the ball

something different

*preliminary Source: Nielsen Please turn to page A8

BY SURYATAPA BHATTACHARYA

One person was killed and five others were wounded in a shooting on a New York City subway platform, according to police.

shooting occurred The around 4:30 p.m. Monday at the Mount Eden Avenue station in the Bronx, the New York City Police Department said

No one had been apprehended in connection with the shooting and no weapons had been recovered. Authorities said they were looking for at least one suspect.

Police think the shooting stemmed from a dispute between two groups of teenagers who started fighting while riding the train, according to NYPD Transit Chief Michael Kemper. The shooting started when the train's doors opened, Kemper said. At least one shot was fired in a subway car, and more were fired as passengers fled the train.

A man in his 30s was pronounced dead at a local hospi-



NYPD officers at the Mount Eden Avenue station in the Bronx, where the shooting occurred.

tal. The five other people iniured in the shooting-who range in age from 14 to 71 years old—were in stable con-

dition, police said. Some of the victims were bystanders and some were part of the two teen groups,

police said.

"To the shooter. You are now NYPD's most wanted. And you have the greatest de-

tectives in the world looking for you. We suggest you turn yourself in," said Tarik Shep-pard, the NYPD's deputy commissioner of public information.

* * * * *

There have been several high-profile instances of violent crime on New York City subways in recent years, including a mass shooting on a subway car and platform in April 2022 that injured 10 people.

The NYPD said this month that the city's transit system saw 222 index crimes in January 2024, compared with 152 in the same period last year. Index crimes are serious offenses that include murder, rape, robbery and aggravated assault.

The department said the transit network accounts for about 2% of all major crime committed in the city.

Kathy New York Gov. Hochul, a Democrat, said in September 2022 that the state planned to install two cameras in each of the city's subway cars by 2025.

TEXAS

Motive Sought In Church Shooting

The shooter at a Texas megachurch had a history of mental illness and brought their young son to the attack that was carried out using an AR-style rifle and ended in an exchange of gunfire with two off-duty officers, authorities said Monday.

Houston police identified the shooter as Genesse lvonne Moreno, 36, who they say wore a trench coat Sunday and carried a backpack upon entering Lakewood Church, led by celebrity pastor Joel Osteen. Moreno used both male and female aliases, but investigators who looked at past police reports found that Moreno identified as female, police Cmdr. Chris Hassig said.

During the shooting, Moreno's 7-year-old son was shot in the head and remained in critical condition Monday, authorities said. Police said a

Uterine Cancer Is On the Rise

57-year-old man who was shot in the hip was discharged from the hospital. Police and FBI investigators said they haven't established a motive for the shooting but are looking into a dispute involving Moreno and the family of Moreno's ex-

husband. Hassig and others said Moreno had a history of mental illness. Investigators also found antisemitic writings by the shooter, and Hassig noted Moreno's rifle had a "Pales-

tine" sticker on the buttstock. He described Moreno as a "lone wolf" who acted alone.

Police searched Moreno's residence in Conroe, more than 50 miles north of the church. Court records show that Moreno had prior arrests and was involved in a divorce and child custody battle in 2022, in which Moreno's exmother-in-law indicated she had sought advice from pastoral staff at Lakewood. -Associated Press

U.S. WATCH

CALIFORNIA Body of Missing Hiker Is Found

A hiker who was missing for days on Southern California's Mount Baldy was found dead over the weekend, authorities said.

A helicopter crew recovered the body of Lefei Huang, 22, on Sunday morning from the upper San Antonio Creek Falls area of the mountain, the San Bernardino County Sheriff's Department said.

A drone operator reported possibly spotting her Saturday afternoon, but conditions prevented searchers from immediately hiking to the spot and high winds prevented an aerial search.

Huang, of suburban El Monte, was reported missing shortly before midnight Feb. 4. She had set out on a solo hike at around 2 p.m. and hadn't been heard from since about 4 p.m. that day. -Associated Press

Christopher Bailey, a 25year veteran of the Indianapolis Metropolitan Police Department, was named police

Veteran Officer

Randal Taylor, who said in December that after four vears as chief he would step down at the end of 2023.

past month as acting chief, a period during which Mayor Joe Hogsett tasked him with moving forward with an outside review of the department's officer-involved shoot-

years, working closely with ers to "reform some of the department's most critical policies," the mayor's office said.

-Associated Press

OBITUARY

Bob Edwards, Named Police Chief Radio Anchor, 76

Bob Edwards, who anchored National Public Radio's "Morning Edition" for iust under 25 years and was the baritone voice who told many Americans what had happened while they slept, has died.

Edwards, who died Saturday, was 76 years old. NPR had no further details.

He became co-host of "All Things Considered" with Susan Stamberg in 1974 shortly after joining NPR, and was the founding anchor of "Morning Edition" in 1979. He left NPR after being replaced on the show in 2004 and he joined SiriusXM satellite radio.

Edwards' deep, commanding voice gave many listeners the impression that he was older than he was. "His was the voice we woke up to," Stamberg said.

-Associated Press

gist at NYU Langone's Perlmutter Cancer Center.

Boyd and her colleagues found that among their pa-tients from 2010 to 2018, white women went to the doctor about three months after symptoms emerged, while for Black women the lag was about eight months.

Ex-Chair Of Ohio Utility Regulator Is Indicted

THE WALL STREET JOURNAL.

BY SABELA OJEA

Two former executives at FirstEnergy and the former chairman of the Public Utilities Commission of Ohio have been indicted on public corruption charges related to a nuclear bribery scandal in the state.

Ohio Attorney General Dave Yost on Monday said Charles Jones, the former chief executive of FirstEnergy; Michael Dowling, the former FirstEnergy senior vice president of external affairs; and PUCO exchairman Samuel Randazzo have all been charged with 27 felony counts, which include one count of bribery.

Two companies controlled by Randazzo are also named in the filing.

Neither Jones, Dowling nor Randazzo were available for comment.

Randazzo, PUCO's chairman from April 2019 to November 2020, allegedly received more than \$4.3 million from FirstEnergy and its affiliates to provide favorable official actions for the company through PUCO proceedings, according to a December indictment filing from the U.S. Attorney's Office for the Southern District of Ohio.

Last year, former speaker of the Ohio House Larry Householder was convicted in federal court on racketeering conspiracy charges in connection with more than \$60 million paid by FirstEnergy in a scheme to pass House Bill 6, a \$1.3 billion bailout of nuclear and coal power plants.





chief Monday.

INDIANAPOLIS

He succeeds former Chief

Bailey had served for the

ings. Bailey served as assistant police chief for the past four Taylor and community lead-

Continued from Page One bleeding or noncancerous fibroids, leaving them exposed to the risk cancer develops in the organ as they age.

But those factors alone don't explain the rise. The disease, more common after menopause, is rising across age groups including in women under 50 for reasons that aren't completely clear.

"This was considered a cancer that had very good survival and was very easy to treat," said Megan Clarke, a gynecologic cancer researcher at the National Cancer Institute. "But the epidemiology has changed, and I think opinions are starting to change as well.'

Uterine cancer, also called endometrial cancer, comes in two forms. The more common one is slow-growing, linked to elevated estrogen levels, and curable when caught early. The rarer type isn't hormonal and is harder to treat. Cases of this more aggressive kind are increasing faster and driving rising death rates.

Chemical hair straighteners have been linked to uterinecancer risk. The Food and Drug Administration plans in July to propose a ban on formaldehyde in hair straightening or smoothing products.

"I don't think it's just hair products, sadly," said Dr. Premal Thaker, a gynecologic surgeon at Siteman Cancer Center in St. Louis. "There's more diabetes, more obesity, and there's probably something else that we just don't know."

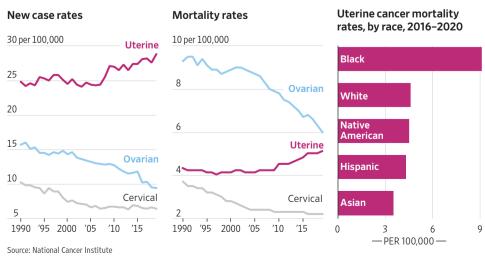
Rose Snow, 69, hadn't gotten her period for decades when she started bleeding after one of her routine 3-mile walks in 2022. She was soon diagnosed with stage-three uterine cancer. "It was a shocker," Snow said.

After surgery, radiation and chemotherapy, her latest scan cancer, especially after meno-



Stacy Hernandez sought medical help for more than a year before she was diagnosed.

Case and mortality rates are rising for uterine cancer, which is set to surpass ovarian cancer as the deadliest gynecologic cancer in the U.S.



this month was clear. She is pause. Slow-moving, common back to spending time with her three children, 11 grandchildren and four great-grand-

Abnormal bleeding is the most common sign of uterine

children.

realize something else is wrong. Fibroids and more aggressive, faster-growing cancers that are on the rise are more common among Black women. "The rules we had before don't apply," said Dr. Leslie Boyd, a gynecologic oncolo-

Delayed diagnoses and higher rates of more aggressive disease contribute to the stark survival gap. Black women are nearly twice as likely to die from uterine cancer as white women. Disparities persist even when they are diagnosed at the same stage. Black and Hispanic women are less likely to get treatment that matches medical guidelines.

Drugs that harness a patient's immune system, called immunotherapies, are improving the outlook for some advanced uterine cancer patients. Adding targeted drugs might help further extend patient's lives, research suggests.

"People are living who never lived before. It gives me chills," said Dr. Kemi Doll, a gynecologic oncologist at the University of Washington. But new treatments are available mainly to wealthier patients at big hospitals, she said: "It is deeply unlikely that this will not exacerbate disparities."

Stacy Hernandez decided to get a partial hysterectomy after she was diagnosed in 2017. She hoped she might still give birth someday. Her bleeding lessened after surgery. Last summer, the heavy bleeding resumed, accompanied by dizziness that Hernandez attributed to the heat. She didn't go to the doctor because she didn't have insurance.

She hurt her back in August and went to the emergency room. Doctors there said her cancer was back. Hernandez started chemotherapy at the University of Utah's Huntsman Cancer Institute, covered through Medicaid. She will find out this month the next steps for treatment. "I try to just keep a smile on my face," Hernandez said. "Keep on pushing to get the doctor to do something about it."

Charles Jones

CORRECTIONS ビ AMPLIFICATIONS

Ubisoft's shares closed at €22.67 each, equivalent to \$24.43, in France on Friday. A Markets article on Saturday about the French videogame maker incorrectly gave the figures as €23.67, equivalent to \$25.52.

Readers can alert The Wall Street Journal to any errors in news articles by emailing **wsjcontact@wsj.com** or by calling **888**-410-2667.

THE WALL STREET JOURNAL

(USPS 664-880) (Eastern Edition ISSN 0099-9660) (Central Edition ISSN 1092-0935) (Western Edition ISSN 0193-2241)

Editorial and publication headquarters: 1211 Avenue of the Americas, New York, N.Y. 10036

Published daily except Sundays and general legal holidays. Periodicals postage paid at New York, N.Y., and other mailing offices.

Postmaster: Send address changes to The Wall Street Journal, 200 Burnett Rd., Chicopee, MA 01020.

All Advertising published in The Wall Street Journal is subject to the applicable rate card, copies of which are available from the Advertising Services Department, Dow Jones & Co. Inc., 1211 Avenue of the Americas, New York, N.Y. 10036. The Journal reserves the right not to accept an advertiser's order. Only publication of an advertiser's order. Only publication of an advertisement shall constitute final acceptance of the advertiser's order.

Letters to the Editor: Fax: 212-416-2891; email:

wsj.ltrs@wsj.com

Need assistance with your subscription? By web: customercenter.wsj.com; By email: support@wsj.con By phone: 1-800-JOURNAL (1-800-568-7625)

Reprints & licensing: By email: customreprints@dowjones.com; By phone: 1-800-843-0008

WSJ back issues and framed pages: wsjshop.com

Our newspapers are 100% sourced from sustainably certified mills

GOT A TIP FOR US? SUBMIT IT AT WSJ.COM/TIPS

cancers often give doctors time to intervene. But common. noncancerous tumors in the uterus called fibroids or conditions including endometriosis that cause abnormal bleeding can make it harder to

U.S. NEWS

Trump Wants Supreme Court To Intervene On Immunity

By Jess Bravin AND C. RYAN BARBER

Donald Trump asked the Supreme Court on Monday to block a recent ruling that denied him blanket immunity for alleged crimes he committed as president, a move that could further delay proceedings on charges he plotted to overturn the 2020 election results.

Trump's lawyers argued in a 39-page filing that the absence of such immunity "threatens the very ability of the president to function properly," and said allowing a trial at the height of the election season "will radically disrupt President Trump's ability to campaign against President Biden."

Two lower courts have rejected Trump's immunity claim, in which his lawyers asserted that exposing him to a criminal trial would force future presidents to worry about prosecution for their official actions. hamstringing their resolve to take bold measures in the pub-

lic interest. "Former President Trump has becitizen come Trump, with all

of the defenses of any other criminal defendant," a threejudge panel of the U.S. Court of Appeals for

wrote in an opinion last week. The panel had given Trump a Monday deadline to seek Supreme Court intervention.

Instead of asking the high court to settle the matter now, Trump's lawyers first asked for time to have all the active judges on the D.C. Circuit reconsider the case. Should the circuit court decline, Trump asked that the decision remain on hold while he appealed it to the Supreme Court.

Trump's latest submission comes in the federal case brought in August by special counsel Jack Smith, who accused the former president of engaging in a conspiracy to subvert the 2020 election results that culminated in the Jan. 6, 2021, attack on the Capitol. It is one of four cases in which Trump is facing felony charges, including a separate

Florida alleging the former president unlawfully kept and concealed sensitive government records after leaving office. A spokesman for Smith declined to comment.

* *

Trump's latest gambit comes days after the Republican presidential front-runner found a receptive audience at the Supreme Court on his appeal of a Colorado decision that struck him from that state's presidential ballot. The state's high court had ruled Trump ineligible under a constitutional provision forbidding individuals who engaged in insurrection from holding public office.

A decision in the Colorado appeal could come before the state's March 5 primary election. But success in that case would provide no benefit to Trump in the immunity appeal, which involves wholly different legal issues.

Monday's filing stems from an early December ruling in which a federal district judge rejected Trump's immunity

Judge

claims, finding that his former office "does not The high court confer a lifehasn't before long 'get-outof-jail-free confronted an expass." Tanya Chutkan president facing paused the profelony charges. ceedings in December pending Trump's appeal

of her ruling, the District of Columbia Circuit and earlier this month, she called off the scheduled March 4 start of the former president's trial in light of his continuing legal challenge.

The Supreme Court has never before confronted a former president facing felony charges. But in past cases, presidents including Richard Nixon and Bill Clinton have found the Supreme Court skeptical of claims that the chief executive is categorically exempt from the legal process.

Even if Trump's new arguments ultimately fail, he could benefit from the delay it adds to his trial. Should Trump win the election in November before his criminal case is resolved, he is likely to assert that as a president-elect he is

Lincoln Honored on 215th Anniversary of His Birth



SALUTED: A wreath-laying ceremony was held Monday to mark Abraham Lincoln's birthday at his memorial in Washington

Menendez Seeks a Trial of His Own

By JAMES FANELLI AND CORINNE RAMEY

Sen. Bob Menendez is heading toward a public-corruption trial that potentially puts him in the position of trying to prove his innocence while unintentionally jeopardizing his wife.

The New Jersey Democrat is charged alongside his 씵 spouse, Nadine, and three businessmen in a bribery scheme involving illicit gifts of gold bars, cash and a new Mercedes-Benz convertible in exchange for favors, including ones for foreign governments.

All five have pleaded not guilty and are slated to go to trial together in a New York federal court on May 6. But Menendez and his wife are seeking to split their cases from one another to avoid damaging each other's defense

Being tried with his wife infringes on his marital rights and potentially pits them against one another, the lawmaker has said.

For example, said former federal prosecutor Howard Master, Menendez could testify that his wife didn't tell him that alleged bribes she received were in exchange for any official action.

"He may want to say at trial, 'Listen, my wife never told me about this,' " said Master. "She could just say she got cash



Bob and Nadine Menendez have both pleaded not guilty.

on the harm, and that multiple trials waste resources.

"It is rare and there isn't very much case law" to guide a judge, Allon Lifshitz, a former federal prosecutor and partner at law firm Cohen & Gresser, said of Menendez's request, in part because few married couples are charged together and most don't go to trial

Lifshitz, who isn't involved in the case, said judges are reluctant to grant separate trials. However, Menendez appears to have a stronger argument for severance than most defendants, he said, as the law is clear that he has a right to testify, and married couples has legal privileges intended to protect the intimacy from introducing their private communications with one another as evidence. They also have a right not to testify against one another.

A separate trial would allow Menendez to speak freely to a jury without any impact on his wife's case, his lawyers said. The senator would retain the right not to testify at his wife's trial.

Former federal prosecutor Eric Rosen said another advantage to a separate trial is that the optics aren't as bad when a married defendant blames their spouse for any alleged criminal conduct.

"No jury is going to like it if a husband is throwing a wife under the bus, or vice versa," he said. "It's easier if it's an McDonnell and his wife were indicted in 2014 on bribery charges and sought separate trials based on marital communications privilege. A federal judge rejected their request. The Supreme Court later tossed their convictions for different reasons, and prosecutors declined to retry them.

Tuesday, February 13, 2024 | A3

In 2019, a federal appeals court vacated the fraud convictions of a husband and wife after the trial court declined to grant them separate trials. The wife, Renita Blunt, testified at their joint trial that her husband, Earl Lafayette Hall III, was the instigator of a scheme to collect unemployment compensation benefits by using the identities of veterans, and at times forced her to participate.

"Blunt should be given the opportunity to exercise her spousal privilege without being forced to choose between said exercise and testifying in her own defense," the appeals court wrote.

Hall was convicted after a second trial; Blunt pleaded guilty to a single conspiracy count and was sentenced to time served.

Separate trials are rare not only for legal reasons but because for many couples they don't make financial sense. said Master, now a partner at investigations firm Nardello & Co.

immune from prosecution or punishment. If ultimately convicted on federal charges, Trump has suggested he would federal case Smith filed in attempt to pardon himself.

from a friend who knew she had financial troubles."

Prosecutors argue that Menendez and his wife have offered only vague speculation and confidences between spouses.

Under the protections, Menendez and his wife each has a right to prohibit the other

empty chair.

Couples do occasionally get indicted together, but his-andher trials are rare.

Former Virginia Gov. Robert

'lf you have two different trials, that means the same family is footing two bills for very expensive federal criminal trials," Master said.

Grifter Played War Hero, Family Oil Man to Rake In Millions

By DAN FROSCH

TYLER, Texas—In a city where reverence for the oil fields and veterans runs deep. Derek Hamm made a powerful impression.

Six-foot-three with a beard, he wore a jacket festooned with combat medals he said were from Green Beret tours in Iraq and Afghanistan, and was always accompanied by a service dog to help ease his PTSD, acquaintances recalled.

Charming and well-spoken, Hamm told people he was the favorite nephew of a pioneer of fracking, Oklahoma oil tycoon Harold Hamm.

Hamm was soon drumming up investments at an exclusive country club and hobnobbing with retired baseball star Mark Teixeira.

The problem was, virtually everything about Derek Hamm was a lie.

Hamm, 40 years old, was actually a grifter with an encyclopedic memory and a string of criminal convictions, according to federal prosecutors. He had spent a year in Iraq as an Army National Guard infantryman but was no decorated Special Forces soldier. He had no relation to Harold Hamm.

Hamm persuaded people to give him at least \$2.28 million for various drilling ventures that never materialized-until the FBI got involved. He pleaded guilty to violating the Stolen Valor Act, which prohibits falsely using military medals to obtain benefits, along with fraud charges.

"The oil and gas industry got away from me," Hamm said at his sentencing in December. "Instead of just being honest with my family about things making a bad turn, I decided to lie.'

Texas has drawn a long procession of swindlers who have taken advantage of investors dazzled by promises of easy fortune. But the story of Derek Hamm has left those he preved upon-and authorities—stunned.

"This is the most extreme case of financial fraud that I have seen in my time on the bench," U.S. District Judge J. Campbell Barker said at Hamm's sentencing.

The following is based on court documents and interviews with prosecutors, victims and Hamm himself.

It was about a decade ago when people started noticing Hamm around Tyler, a city of about 109,000. He drove a Bentley, wore sports coats draped in jewelry and made a show of arriving late to church in sunglasses with his wife and children before heading for the front row.

"He was bigger than life. He would walk in someplace and immediately be at the center of the room." said Tavlor White, a financial planner who said he became Hamm's close friend before they fell out several years ago.

Hamm told friends he had moved from Indiana and started a business selling drilling parts. That much was true, authorities say. He told people





Derek Hamm and his dog on a 2018 visit to a school in Tyler, Texas. At bottom, some of the medals seen in a photo featured on a LinkedIn profile attributed to Derek Hamm.

he had earned a Silver Star, Bronze Star, Distinguished Service Cross and Purple Heart during Middle East tours.

He began telling people that his uncle was Harold Hamm and that he and his multibillion-dollar fracking company, Continental Resources, were backing him.

Around 2018 and 2019, someone tipped off Harold Hamm's company that a man claiming to be his nephew was trying to make oil deals in Tyler.

Harold Hamm and Conti-

nental sued Derek Hamm in state district court in Oklahoma City, alleging that Derek Hamm was lying about being related to the drilling baron and falsely claiming that he was a Continental executive.

The suit documented Derek Hamm's prior legal troubles, including convictions for domestic abuse and felony credit-card fraud.

A spokeswoman for Continental declined to comment.

A judge sided with Harold Hamm, ordering Derek Hamm to pay the plaintiffs \$10,000 and to stop falsely representing himself. Continental had a lawyer in Tyler register it in district court there.

It didn't work.

In September 2020, Hamm joined CEOs of various companies and former slugger Teixeira at an exclusive dove hunt on a ranch southwest of San Antonio.

Hamm's bio for the event said he owned 7,000 wells and a refinerv and was a majority shareholder in Continental. He had a master's degree in mechanical engineering. He was a "master Airborne soldier" with 258 combat jumps.

None of that was true, federal prosecutors said.

Through a contact from the hunt, Hamm connected with a couple who had just moved to Tyler. He mesmerized them over dinner at his home with a story of being stabbed in the stomach in Afghanistan.

Then, according to Hamm's indictment and interviews corroborated by federal prosecutors, the husband said Hamm took him to his country club. Hamm talked oil with other patrons during lunch, before telling him about 23 wells in nearby Kilgore that could make them a lot of money. The couple invested \$1.4 million to help buy and fix the wells.

But after Hamm couldn't produce ownership deeds and a friend warned that he was likely a fraud, they had their attorney contact an FBI office.

On Jan. 20, 2022, federal prosecutors obtained a 33count indictment against

Hamm from a grand jury. Four days later, he was taken into federal custody.

Hamm had less than \$10,000 in cash left, authorities say. He blew virtually all of the money he had bilked on expensive jewelry pieces, vehicles and a chartered plane, according to court documents. Investigators also found nearly 50 guns, which he was barred from possessing because of his prior criminal convictions.

At Hamm's sentencing on Dec. 7, Assistant U.S. Attorney Robert Wells said that Hamm would show off his gun collection and lie about people he had killed in combat to intimidate those he swindled from confronting him.

Hamm admitted in his plea agreement to lying about everything from his military history to being Harold Hamm's relative and apologized for betraying the community, saying he never had any malicious intent.

Judge Barker sentenced him to just over 11 years in prison, the maximum penalty.

In an interview from jail this month. Hamm was defiant, saying he had been pressured by prosecutors into the plea deal. He had tried to make the investments work and felt bad for those who had lost money, but the oil and gas industry was famously volatile, he said. People just assumed he was related to Harold Hamm but he never told anyone that, Hamm said.

-Ben Kesling contributed to this article.

U.S. NEWS

JOURNAL SARA STATHAS FOR THE WALL STREET JOURNA



Biden Bids For Youth Vote With **TikTok** Clip BY ALYSSA LUKPAT

The Biden campaign, ramping up its efforts to reach younger voters, has joined TikTok despite national-security concerns over the app.

President Biden's team posted its first video on Sunday night during the Super Bowl. The 26-second clip showed Biden answering questions about which team he was rooting for, his favorite Kelce brother and whether he preferred the game or the halftime show.

The video, captioned "lol hey guys," had more than 5 million views Monday afternoon. His account has over 50,000 followers.

The Biden administration has repeatedly expressed concern that the Chinese government could gain access to Americans' user data or influence what Americans see on the app, which is owned by Beijing-based ByteDance.

Still, the app is one of the best ways for the campaign to reach young American voters. More than 170 million Americans use TikTok, the company has said, and many of them are young. The Biden administration has worked with Tik-Tok influencers since before it was an administration, creating campaign content in 2020, campaign advisers said.

TikTok didn't return a request for comment Monday. TikTok has repeatedly said it doesn't share user data with the Chinese government.

Biden's campaign team plans to post regularly on Tik-Tok along with other socialmedia platforms including Facebook, X and Donald Trump's Truth Social, his campaign advisers said. They said they were taking advanced security precautions.

They released a second Tik-Tok video Monday of different times Trump said he "got rid of Roe v. Wade." Biden's team captioned it "weird brag."

The campaign posted the video days after the release of a special-counsel report that renewed questions about Biden's age, calling him an "elderly man with a poor memory." Biden's being 81 years old has been one of his campaign's biggest liabilities. The investigation into Biden's handling of classified documents

yielded no criminal charges.

Vice President Kamala Harris on board Air Force Two. She publicly slammed last week's special counsel report on President Biden as politically motivated.

With Eyes on Biden, Harris Hones Message

Vice president says she is uniquely suited to campaign for abortion rights

BY TARINI PARTI

Vice President Kamala Harris was detailing her priorities for the campaign during a flight on Air Force Two early last week when she was asked a delicate question hanging over the Democratic ticket: Do voters' concerns about President Biden's age mean she must convince them she is ready to serve?

"I am ready to serve. There's no question about that," Harris responded bluntly. Everyone who sees her on the job, Harris said, "walks away fully aware of my capacity to lead."

The response during an interview with The Wall Street Journal last Tuesday came two days before a special counsel report on Biden's handling of



Cyrena Martin, executive director of a nonprofit that helps women affected by violence, said Harris's remarks on abortion access were what she and other Black women needed to see.

concerns about the 81-year-old incumbent's mental acuity. The report said Biden displayed "diminished faculties" in inter-

derly man with a poor memory."

The report has intensified the scrutiny on Harris, 59, the

views and called him an "el- first woman and Black vice president, whose tenure has been marked by criticism of her political skills. What had been quiet talk of whether Harris could step into the presi-dency is now spilling into the open.

"There was always going to be a lot of scrutiny and pressure on her in the 2024 campaign, and that moment's here now," said Jennifer Palmieri, who worked in the Obama and Clinton administrations and for Hillary Clinton's 2016 campaign. "I think that the special counsel's report has sort of accelerated that moment."

In recent months, Harris has become the administration's especially in turning out key Democratic voters on abortion rights. It is one of the few issues Democrats have an advantage on ahead of the 2024 election, polls show.

Harris points to her experience as a prosecutor on sexualassault cases dealing with women and children as evidence that she is uniquely suited to champion abortion rights. Harris describes the consequences-at times, in explicit detail—of the Supreme Court's Dobbs decision, which ended federal constitutional protections for abortions.

In public appearances, the vice president has brought up women having miscarriages in toilets and explained the fineprint challenges of state laws that have exceptions for rape and incest because, she said, she wants voters to fully understand what many women are facing. By contrast, Biden, a practicing Catholic, previously opposed federal funding for abortion and voted against giving women access to late-term abortions.

"I do believe that the majority of people have an empathy gene," she said during the interview aboard Air Force Two. "And the more they realize what has actually been happening since the Dobbs decision came down, the more open they are to consider the fundamental point, which is: Should the government be telling a woman what to do?"

Hours before the interview,

classified documents amplified

HERE'S

WITHOUT YOU



The world's most extraordinary wildlife are relying on us to survive. Thank you for becoming a friend.



lead messenger on abortion rights, was put in charge of the White House's new Office of Gun Violence Prevention and is playing a higher-profile role in the administration's handling of the war in Gaza.

Harris, who has joined Biden on calls with Israeli Prime Minister Benjamin

A special

Netanyahu and gave a forceful speech in Dubai on the conflict, has pushed the administration articulate to more empathy for Palestinians and to focus on a postconflict Gaza plan.

Shortly after the special counsel report was released, Harris's team was asked by West Wing aides to have her appear on a Sunday news show to defend the president, according to a person familiar with the request. Harris didn't want to wait. At an event on Friday, Harris publicly slammed the report, from a former U.S. attorney appointed by Donald Trump, as politically motivated and gratuitous, defending the president strongly as being "on top of and in front of it all."

There is no serious talk of replacing Biden on this year's presidential ticket, Democratic officials say. In the unlikely circumstance that Biden withdraws as the Democratic nominee, Harris would still have to earn the required delegates to take his place at the party's convention in August. If it were to happen after the convention, a special meeting of the Democratic National Committee would decide the party's presidential ticket.

Allies of Harris say she was poorly utilized by the White House early in her tenure and is now positioned to show her value to the presidential ticket,

Harris had described to a crowd of mostly women in Savannah, Ga., how as a former prosecutor she viewed the state's six-week abortion ban, which has exceptions for rape and incest but only with a police report. "I know it's a difficult conversation to have, but we need to face reality," she

told them, walkthem ing through what a woman would counsel's report have to deal with to obtain a has intensified police report in such a scenario. scrutiny on the She then vice president. added, "Please do understand who is to blame:

The former president, Donald Trump."

Ahead of the re-election campaign, Democrats privately expressed concerns about Harris's place on the ticket. Her backers maintain that Harris, the daughter of Indian and Jamaican immigrants, has been held to a different standard from past vice presidents, including Biden. Many now acknowledge Harris is on a firmer footing campaigning on abortion access, but they still aren't convinced she should be anointed as the party's future leader.

Cyrena Martin, executive director of a Milwaukee nonprofit that helps women affected by domestic and sexual violence, said Harris's remarks on abortion access in Wisconsin were what she and other Black women needed to see to get excited about voting for Biden.

She also said Harris was "absolutely ready" to serve as president if needed, but her concern is whether others would see that. "It's always been a question whether people would vote for a woman, especially a Black woman," she said. "It's looking like a hard win right now as it is."

White House officials disputed the report's characterization of Biden, with the president expressing indignation during a prime-time press conference.

The Biden re-election campaign had stayed away from TikTok for months. Biden's standing with younger voters has been jeopardized by his handling of the war in Gaza and his push for a bipartisan plan restricting migration at the southern border.

Biden drew scrutiny for forgoing a TV interview before the Super Bowl for a second year in a row. The interview had been a tradition.

Instead of answering policy questions on TV, he answered other questions in his first TikTok video. He said he couldn't choose between the Kansas City Chiefs and the San Francisco 49ers, "but if I didn't say I was for the Eagles then I'd be sleeping alone. My wife's a Philly girl."

TikTok users commenting on the video asked how many takes Biden needed to film the video. Others said they were excited to see him on TikTok.

Some Republicans criticized him for joining the app. Sen. Josh Hawley of Missouri wrote on social media, "Biden campaign bragging about using a Chinese spy app even though Biden signed a law banning it on all federal devices.'

TikTok has been banned from many government smartphones since December 2022.



President Biden

Special Advertising Feature

Jae Evans

Global Chief Information Officer and Executive Vice President, Oracle



New technologies spur the deployment and scaling of workloads to support innovation



nterprises are accelerating IT modernization, using cloud infrastructure and artificial intelligence to drive innovation and growth. The right cloud platform can allow rapid deployment and scaling of workloads to support business needs. Like its customers, Oracle uses its own Oracle Cloud Infrastructure (OCI) for efficiency and to create new opportunities with technology.

In this interview, Jae Evans, Oracle's global chief information officer and executive vice president, discusses how businesses can use the cloud and AI cost-effectively and securely to create real business value.

Cloud adoption has grown rapidly in recent years. What are some factors driving CIOs to increase their use of the cloud now? What do you believe can help fuel further adoption?

CIOs know that the cloud provides the cost-effective, on-demand agility their businesses need. They're now focusing on integrating best-of-breed cloud solutions to precisely fit their business needs.

Some organizations require more control and privacy. Oracle helps accelerate cloud adoption by supplying deployment options that support hybrid, private or multicloud solutions.

Improving the resilience of IT systems is a priority for many CIOs. How can they boost reliability without slowing other projects?

The cloud is a catalyst for innovation while also improving reliability. When we migrated our on-premises workloads to the cloud, we saw a significant uptick in our performance and reliability metrics. Because we focused on automation and revamping our workflows, we also saw a notable reduction in errors from manual processes and were able to onboard workloads much faster. Now that we run in the cloud, we can rapidly adopt innovative technologies that come first to the cloud, such as AI, to drive new value for the business. Also, no one should implement tech for tech's sake—CIOs should deploy a technology only after determining that real, demonstrable business benefits will likely result.

Along with data quality, how critical is the security of data in the cloud?

Safeguarding your information should be the highest priority. The threat landscape changes constantly and requires the expertise and vigilance of a cloud partner focused on providing a robust security posture. Having a trusted cloud provider that manages the privacy and security of your data is a top priority and, frankly, one of Oracle's key differentiators. We take a zero-trust approach and benefit from OCI's security-first design principles that make security paramount and foundational to the cloud. By leveraging OCI, we reduce risk from external and internal threats with features like strong identity management and fine-grained access control, as well as automatic threat detection and remediation.

How is generative AI accelerating cloud usage?

The demands of generative AI require extensive investments in infrastructure. These large capital expenditures make it impractical for most companies to develop artificial intelligence capabilities on their own. It's much more cost-effective for businesses to leverage cloudbased generative AI, especially an offering that integrates the technology wherever they need it.

What is a real-world generative AI use case that you have implemented at Oracle?

We've identified and piloted use cases with positive outcomes. One simple example: Anyone who's ever worked in a large company can probably point to a time when they struggled to fix a malfunctioning laptop or application. Using generative AI trained on large amounts of data from various sources, our employees can now pinpoint answers to the most common questions more quickly. This has led to a considerable improvement in response and resolution times.

As CIOs consider generative AI solutions, what are some obstacles, risks and potential issues to look out for?

Your generative AI results will only be as good as the data feeding your model. Human oversight, and a strong understanding of the sources and quality of your data is important. Partnering with a provider that offers a robust data management platform, including curation, analytics and security, helps companies confidently use this technology.

Given the current climate of macroeconomic uncertainty and businesses' related hesitation on spending, how can they be assured that cloud is a cost saver?

Do your research on cost versus performance in evaluating cloud providers. Checking compute and storage rates as well as network ingress/egress charges will help with your selection. Also, model out your usage growth over the next three to five years. What feels small can quickly add up to rather large numbers. When you're paying by the minute, speed matters, so if your cloud is twice as fast you pay half as much.

Like many of our peers, we have sometimes spent more on cloud resources than expected. Using the Oracle Cloud Advisor tool, we now have the transparency needed to optimize the utilization and cost of our OCI resources. The tool pinpoints underutilized compute resources and suggests ways to "right size" them. As an example, it can be used to ensure that you have both the correct number of hosts for your needs and the proper sizing in terms of processors and memory. We cut our compute footprint by 50% with this tool alone. This optimization has allowed us to lower our cloud infrastructure costs, which we pass on to our clients.

Our customers can use Oracle Cloud Advisor free of charge to identify their cloud costs, report on who's spending what and provide an organizational view of spending. Once it finds underutilized resources, it recommends actions to remedy the issue.

Transform your business with generative AI on Oracle Cloud Infrastructure.



Learn more at www.oracle.com/cloud



Custom Content from Wall Street Journal is a unit of The Wall Street Journal advertising department. The Wall Street Journal news organization was not involved in the creation of this content.

WORLD NEWS

Israel Proposes Evacuation Before Attack

Biden administration warns against the assault without plan to protect civilians

TEL AVIV-Israel is proposing the creation of sprawling tent cities in Gaza as part of an evacuation plan to be funded by the U.S. and its Arab Gulf partners ahead of an impending invasion of a city in the strip's south which Israel says is the last bastion of Hamas.

The proposal, which recently

By Summer Said, Rory Jones and Carrie Keller-Lynn

was presented to Egypt, came as the Biden administration warned Israel against going into Rafah without a detailed plan to protect civilians. Israeli officials pushed back, saying they must carry out a ground offensive in Rafah to eradicate Hamas.

The proposal includes establishing 15 campsites of about 25,000 tents each across the southwestern part of the Gaza Strip, Egyptian officials said. Cairo would be in charge of setting up the camps and field hospitals, the officials said.

The plan indicates that Israel is planning an invasion of Rafah, despite U.S. and Egyptian concerns. Cairo has said that it would suspend a 1979 peace treaty with Israel if Palestinians cross the border from Rafah to flee an Israeli offensive, The Wall Street Journal has reported.

The office of Israeli Prime Minister Benjamin Netanyahu declined to comment on the proposal. The Egyptian government couldn't be reached to comment.

President Biden, who was speaking at the White House on Monday after meeting with Jordan's King Abdullah II, said the U.S. is working on a deal between Israel and Hamas that he said could bring an "immediate and sustained period of calm to



Palestinian children walk under the remains of a mosque, which was destroyed in an Israeli bombing on the city of Rafah in the southern Gaza Strip.

Gaza for at least six weeks," during which time they could work toward a more enduring halt in the fighting.

King Abdullah, whose kingdom is home to a large population of Palestinian refugees and their descendants, called for a cease-fire.

"We cannot afford an Israeli attack on Rafah. It is certain to produce another humanitarian catastrophe," he said. "We cannot stand by and let this continue. We need a lasting cease-fire now.'

Benny Gantz, a senior Israeli minister in the war cabinet, said there was "no question" about a broad operation in Rafah and that Israel would do what is needed to allow for its freedom of action there, including evacuating the population.

The camps, which are expected to be funded by the U.S. and its Arab partners, would include medical field clinics. Egypt would decide in coordination with Israel on how wounded Palestinians could exit Gaza, Egyptian officials said.

The outcome in Rafah is important politically for President Biden, who is facing growing criticism domestically for his backing of Israel. He is locked in a fight for re-election against likely Republican candidate Donald Trump, who also vocally supports Israel and could use any shift in U.S. tone or policy to attack the

president.

Even as Biden has broadly backed Israel, his administration has become increasingly critical of Israel's prosecution of the war and a potential operation in Rafah, and is instead pushing for a negotiated settlement. For now, U.S. officials said they don't believe an invasion of Rafah is imminent.

Central Intelligence Agency Director William J. Burns is expected to travel to Cairo on Tuesday to engage in more Hamas hostage talks with senior officials from Egypt, Qatar and Israel, officials said. Officials declined to discuss specific goals for the meeting. In a phone call with Netan-

yahu on Sunday, Biden said Is-

rael should only move ahead the Israeli leader has faced with a military operation in Rafah with a credible plan to protect civilians.

The U.S. has made it clear that it won't under any circumstances support a plan for such an invasion and that it would prefer to see targeted operations, officials said.

For Netanyahu, too, the stakes are high. He is under pressure to deliver what he can tout as a victory against Hamas after he was at the helm on Oct. 7 when the militant group launched an attack that Israeli authorities say killed at least 1,200 people, mostly civilians. The assault is considered to be Israel's biggest security failure since its founding in 1948, and

calls to resign. "You have to dismantle Hamas as a [military] force

that controls territory," he said on ABC. "We're well within reach, and we shouldn't stop." Israeli airstrikes overnight

in Gaza killed 164 people, including dozens in Rafah, health authorities in Gaza said Monday. Images and videos posted on social media appeared to show explosions in the strip and Palestinians evacuating civilians to hospitals.

The Israeli military said the strikes focused on Hamas targets that could have disrupted the rescue operation and that it was looking into the deaths of uninvolved civilians.

How Elite Team Freed 2 Hostages

Continued from Page One tion centers of Hamas, to prevent the group from having

including Defense Minister Yoav Gallant and Ronen Bar, the director of the country's security agency Shin Bet. They watched live footage of the rescue from a Shin Bet special operations room in an undisclosed location.

Netanyahu later said he had watched the rescue team place the explosive charge. Seconds later, he said, the team reached its target. A voice could be heard over the radio: "The dia monds are in our hands." It was code for the two men



hood where the raid took place, started checking on his family members after being awakened by deafening blasts. He said he could see bodies outside on the ground.

A bit further away, Ameen Abu Taha, 34, was sleeping in a tent in a neighborhood of Rafah that the Israeli military had designated a safe zone. He held on to his daughter and brother's four children, and urged them to go back to sleep. "I honestly thought we were going to die," Abu Taha said.

a real-time picture of the raid. according to Israeli military spokesman Daniel Hagari.

More than a million Palestinians have crowded into the city of Rafah, seeking refuge from Israel's offensive against Hamas to the north. But the war has been closing in on them. On Sunday, Prime Minister Benjamin Netanyahu vowed on U.S. television that the Israeli military would enter Rafah, which he called the last bastion of Hamas. Israel is proposing setting up sprawling tent cities as part of an evacuation plan for those sheltering in Rafah.

The rescue of two hostages brought a glimmer of hope for Israeli families with loved ones still held captive in Gaza and offered a moment of optimism for the nation.

For Palestinians in Gaza. however, the operation was another reminder of how exposed they are to Israeli military operations.

"I truly believed it was our end," said Hanan Harbi, a doctor's secretary who had sought refuge in Rafah with her five children.

'Diamonds' in hand

Nearly 70 Palestinians were killed in the operation, mostly in airstrikes, according to health authorities in Gaza. The figures don't distinguish between militants and civilians.

As the rescue operation unfolded, many Palestinians in the city said they thought the invasion had begun. They weren't the only ones.

Around 2 a.m., phone alerts went off at the military headquarters in Cairo, Egyptian officials said. Panic ensued among defense officials. They thought Israel had started the offensive, which risked pushing a wave of Palestinians into Egypt, without telling them.

In Israel, Netanyahu had gathered with top officials-

Time in captivity

The two men-Fernando and Luis—had been taken on Oct. 7, along with Fernando's sisters Clara Marman and Gabriela Leimberg, as well as Gabriela's 17-year-old daughter, Mia. Luis is Clara's partner.

Clara, Gabriela and Mia were released in late November as part of a one-week cease-fire deal between Hamas and Israel.

All five of them were kept in one residential house, Clara Marman told The Wall Street Journal in an interview last month. Luis, who has four children and 10 grandchildren, didn't have his hearing aid or the medication he needed for high blood pressure and diabetes.

They kept track of time by listening to the Muslim call to praver five times a day. Each prayer had a different tune. Mia and Clara would count the days.

To pass time, the adults in the family told Mia stories about their life on the kibbutz. including how Clara and Luis met when he was working at the kibbutz factory.

Sometimes they heard buzzing outside from what they thought were Israeli drones trying to collect intelligence. When it was possible, they would try to speak louder, in the hope their voices would be detected by the drones.

When the family had to split up as the three women were released in November, their captors gave them only a bit of time to say goodbye. Clara's eyes welled up in tears as she recalled her separation from Fernando and Luis. "They tried to play it cool but I could tell they were devastated," she said.





Luis Har, top left, embraces relatives Monday after being rescued from captivity. Fernando Simon Marman, above right, is reunited with family, in photos released by the Israeli military.

A daring rescue

Before rescuing Fernando and Luis, Israeli forces prepared for a month, the head of the police SWAT team said. The operation was a collaboration between various Israeli forces, including an elite group of police officers, Shin Bet and the Shayetet 13—Israel's equivalent of U.S. Navy SEALs.

"We waited for the right timing and intelligence to move in," Israeli military spokesman Lt. Col. Richard Hecht said on Monday.

The decision to go ahead was made as negotiations to release hostages stalled, said David Tsur, a former com-

mander of the police SWAT unit. "If the deal had progressed, I think they would have canceled the operation," said Tsur.

The rescue team likely spent weeks practicing how they would enter the home and deal with potential complications posed by being in a dense neighborhood, Tsur said. They would have planned the precise timing of each movement and task, he said.

"From the moment you explode the door, you're already exposed," Tsur said. "You have a few seconds to get to the terrorists and eliminate them. Then begins the evacuation operation."

As they were evacuated

from the building early Monday, the two men and their rescuers came under fire as they walked down a narrow road in Rafah, according to aerial video footage released by the Israeli military.

"The forces have started to move along the route," an Israeli officer can be heard saying to his colleague. A tank convoy can be seen moving along the road.

The Israeli military said that it carried out strikes for about one hour as the men were whisked out of Gaza. At nearby Kuwaiti Hospital, the wounded began flowing in.

Musa Masaad, a 21-year-old Palestinian who was staying with relatives in the neighbor-

'We love you!'

As the city of Rafah reeled from the strikes, Fernando and Luis were almost out of harm's way.

As they were being taken in a vehicle to a helicopter, they were greeted by members of the Shayetet. "Welcome back. How are you guys? 🗄 How are you feeling?" they asked the men.

"Shocked, shocked, all "right," said one of the men. according to a video released 🖻 by the Israeli military. They were buckled in and asked whether they wanted a blanket and water. One of the officers offered the men shoes since they were still barefoot. "We love you!" said some-

one in the crew.

Just after 3 a.m., Fernando and Luis landed at Sheba e Medical Center, where they were greeted by family. There were long hugs and tears. Fer-

nando held Gabriela tightly, while Luis embraced his daughter Natali Afgan. A medical staff member in green scrubs smiled on the side.

"I'm still speechless really," said Maayan Sigal-Koren, Fernando's niece. "We're all still shocked here."

"We waited for this. We dreamed about this for a very long time," Gefen Sigal Ilan, Fernando's niece, told Israeli radio on Monday.

-Abeer Ayyoub and Summer Said contributed to this article.

Watch a Video



Scan this code to watch a video on the hostages reunion with family members.



One province. Many business partners.

On the edge of technological advancement, with access to leading markets and a highly educated workforce,

together with a transparent regulatory framework and collaborative government, Ontario has all the partners to help your business grow.

Learn more at InvestOntario.ca/YourInnovationPartner



Your innovation partner



Paid for by the Government of Ontario



Old Prisons Open to Weddings

Continued from Page One Switzerland.

How does one land in prison for a ceremony? After connecting on Tinder, Australians Taylor and Mitchell Moore had their first date at a cinema night at Fremantle Prison, in Western Australia, which closed as a prison in 1991 and is now a U.N. designated World Heritage site.

"He knew that I have a huge interest in true crime so he bought us tickets," recalls Taylor about the event, where they watched a screening of the movie "Con Air"— about a group of America's deadliest criminals hijacking a prison transport plane—on the grassy Fremantle grounds while munching snacks from a food truck.

When the couple got engaged, they started shopping for venues only to find that many, while lovely, had no special meaning for them. Taylor was intent on a wedding that captured their quirks "rather than it being a typical white wedding." So they inquired with the prison and were impressed by some of the options, including that guests could take a tour of the prison while the wedding party was getting photos. "We had a brilliant idea of

getting married at Fremantle Prison then having the theme of 'til death do us part' and being able to include 'sen-tenced to life' in our wedding," says Taylor. The couple tied the knot at Fremantle on Aug. 4, 2023, and say their guests still talk about their one-of-a-kind venue.

Beth Banasik and Martin Ball also looked at many wedding venues for their wedding before choosing Fremantle Prison. "There was something about it that stuck with us. I'm not sure I can aptly describe it," says Banasik. "It may have been the exquisite limestone walls and the contrast of the green grass and trast of the green grass and trees against them." She also liked the opportunity for guests to enjoy the "highlights tour" of the prison between the ceremony and reception.

"Very practical," she says. "Our guests loved the tour and were talking about it all throughout the reception."

The Cell Block, a former jail in Clifton, Texas, now runs as a bed-and-breakfast, a nice "escape" where one can "relax in the Prison Yard on the rooftop deck" as the website notes.

Philadelphia's Eastern State Penitentiary doesn't do weddings on Valentine's Day—for the simple reason that it costs so much to heat the space inside its cold walls; it doesn't rentals book before April. That's fine for couples willing to wait for warmer weather-and perhaps for wedding savings, since former prisons generally cost less than a country club.

Lauren Bockmeyer and Eugene Janda, both in their 30s, held a Wednesday night wedding last summer at Philadelphia's Eastern State Penitentiary and said they were charged \$3,600, which Bockmeyer says was a small discount partly because it was a weekday and they live in the neighborhood. (A spokeswoman for Eastern State says

site rental prices vary depending on the specifics of each event.)

The former prison provided chairs and tables for 55 guests and the couple says they brought a food truck (items included Kimchi lettuce wraps and scallion pancakes) onto the yard but couldn't hang decorations as the prison doesn't want to damage the original walls. They used floral decorations instead.

The 200-year-old Shrewsbury Prison in England, which was decommissioned in 2013, says it is a perfect wedding venue for those looking for a place that will be "truly unforgettable for your very special day." It is converting several tiers into a 20-bedroom hotel.

Shrewsbury Prison, now run as a tourist attraction, already accommodates group events and on Valentine's Day will host a nighttime Ghost

Tour. "Your date will definitely need a hand to hold," says marketing manager Uisce Ruocco.

THE WALL STREET JOURNAL.

Or take the Ohio State Rein Mansfield. formatory Opened to convicts in 1896. then closed in 1990, it became the film location for 1994 movie "The Shawshank Redemption." This month, Mans-field is launching a \$1-million fundraising campaign to re-store the West Cell Block that's deteriorated since Shawshank wrapped.

"Are you looking for an incredibly unique Valentine's gift? Better than a prison tattoo, sponsoring a cell at Shawshank will forever put your loved one's name not only on your heart, but also on a piece of history," was one draft the marketing team considered.

They settled on a simpler Valentine's Day tagline: "Lockdown Your Love."

How China Got to a Baby Bust

Continued from Page One quickly shrinking number of women of childbearing age more than three million fewer than a year earlier-and acknowledged "changes in people's thinking about births, postponement of marriage and childbirth."

Some researchers argue the government underestimates the problem, and the population began to shrink even earlier.

Following the data release, researchers from Victoria University in Australia and the Shanghai Academy of Social Sciences predicted that China will have just 525 million people by the end of the century. That's down from their previous forecast of 597 million and a precipitous drop from 1.4 billion now.

"Our forecasts for 2022 and 2023 were already low but the real situation has turned out to be worse," said Xiujian Peng, a senior research fellow at Victoria University who leads the population research in Melbourne.

China's fertility rate is approaching one birth for every woman, less than half the 2.1 replacement rate that keeps a population stable. In the late 1970s, the fertility rate hovered around 3.

At the time, China was coming out of the chaos of the Cultural Revolution and about to embark on economic reforms. The country's leader, Deng Xiaoping, and other officials became alarmed when a group of scientists told them that unless they started restricting births, China would have more than four billion mouths to feed in a hundred years. An essay by some of the scientists published by the official People's Daily in early 1980 suggested China's search for a response to overpopulation "points to bringing the fertility rate down to 1...each couple having only one child." That fall, China started enforcing the one-child policy nationwide—but the calculations had missed some crucial factors.



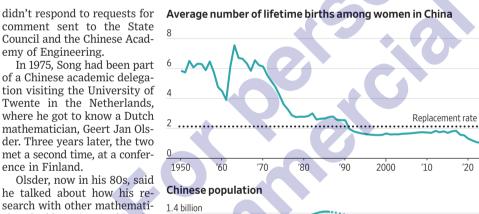
A woman held a baby in Shenzhen last year. Beijing has said its one-child policy prevented 400 million births.

comment sent to the State Council and the Chinese Academy of Engineering.

In 1975, Song had been part of a Chinese academic delegation visiting the University of Twente in the Netherlands, where he got to know a Dutch mathematician, Geert Jan Olsder. Three years later, the two met a second time, at a conference in Finland.

Olsder, now in his 80s, said he talked about how his research with other mathematicians had been inspired by the warnings about finite global resources and how mathemati- 1.0

1.2



"higher-quality" population: well-educated, savvy and inde-pendent. "These women are not going to accept going back to the family to be housewives," she said.

Apart from cultural and social changes, Song's model hadn't taken into account economic forces, such as the enormous migration flows to cities unleashed by Deng's reforms, which played a bigger role than anyone had imagined in pushing down fertility rates, researchers have said.

Zuo Xuejin, a retired demographer who is leading the research team at the Shanghai

Beijing has said the policy prevented 400 million births, a claim it has often put forth as a kind of Chinese gift to the world, including at the 2009 climate summit in Copenhagen. Demographers have disputed the figure, saying China's fertility rate would have gone down on its own as economic conditions improved. Even when Beijing dropped

the one-child policy in 2015, leaders didn't abolish birth restrictions altogether. Instead, it just pivoted to a two-child policy. Now, Beijing is urging people to have three, trumpeting the need to return to a "birth-friendly culture."

Entrepreneurs, economists and demographers have tried to convey the idea that China needs more babies.

James Liang, co-founder and chairman of travel service provider Trip.com Group and a research professor of economics at Peking University, cofounded YuWa Population Research Institute, a private think tank focused on demographic and public policy analvsis

Liang estimated that China needs to devote 5% of its gross domestic product-roughly equivalent to its education spending-on direct subsidies to promote births and lower the costs of raising children in order for the fertility rate to recover to 1.4, the average rate of advanced economies. His company gives its long-term employees an annual cash bonus of 10,000 yuan (\$1,406) for each of their children until they are 5 years old.

Catching up

Demographers are trying to catch up on the rapidly falling births. The United Nations' population predictions for China, which were based on the country's 2020 census and assumed a fertility rate of 1.19, are already out of step with reality. Patrick Gerland, head of the U.N.'s population estimates and projection section, said their computing tries to capture long-term trends and isn't made for rapid changes. He agrees with other researchers that put China's fertility rate closer to 1.0. "In the case of a country like China where the fertility from one year to the next year has been changing so fast, we'll have smaller population [projections] than what we had expected two years ago," he said. The U.N. plans to update its forecasts in July. Yi Fuxian, a senior scientist in obstetrics and gynecology at the University of Wisconsin-Madison and a critic of China's birth restrictions, has long argued the situation is even worse than official data suggests. Yi believes China's population actually started shrinking years ago, based on birth estimates pieced together from other available data, such as school enrollment and the number of vaccines for newborns. "All of China's population policies for decades have been based on erroneous projections," Yi said. "China's demographic crisis is beyond the imagination of Chinese officials and the international community." Once a generation of young people has made up their minds, it's hard to change them, said Cai Yong, a sociologist at the University of North Carolina at Chapel Hill. It's possible fertility rates could now increase with official messages and policies promoting bigger families to a newer generation, said Cai, but "if it's going to happen, it's not going to happen in the short term.

Population fears

China wasn't the only country worried about overpopulation at the time. The rapid rise in the global population in the 1960s and '70s prompted fears that humanity would reproduce faster than food production could rise, an idea argued nearly two centuries earlier by economist Thomas Malthus.

Chinese officials were increasingly reviving scientific research after the Cultural Revolution. While social scientists had been persecuted by Mao's Red Guards, others doing work related to the military had been partly shielded.

The group included Song Jian, a protégé of the father of China's atomic-bomb program and one of China's top scientists working on satellites and rockets. Song had studied in Moscow, where he got advanced degrees in a branch of mathematics known as control theory and in military science. Military officials sent him to a launch site for rockets and satellites in the Gobi Desert to escape the chaos of the Cultural Revolution.

Song, who eventually became China's senior cabinet member heading science and technology, is now 92. He

cal models could be applied to birthrates.

Song spoke with the others in fluent English and showed a clear interest in mathematical modeling, Olsder wrote in an email. If the two hadn't met, he said, he's sure that some kind of population policy would have started in China, but perhaps a little later. "I feel like a domino stone in a long series of such stones," he wrote.

Song refined his modeling over the next few years, and with a team of scientists began calculating how different fertility rates could affect China's population size. In late 1979 he began to present officials with reports based on their modeling. He calculated that, at a constant fertility rate of three babies for every woman, China's population would hit 4.26 billion by 2080.

With his computer-assisted mathematical models and po-Song litical connections, caught the attention of top leaders. He argued that rapid population growth would prevent China from becoming a rich, modern country, said Susan Greenhalgh, an anthropologist at Harvard University who has written books about the one-child policy.

"He used a frightening narrative of a coming demographic-economic-ecological crisis to persuade people," she said

To ward off skepticism, officials said China could switch gears if births dropped too much. "In 30 years, the current problem of especially dreadful population growth may be alleviated and then [we can] adopt different population policies,' the Communist Party said in an open letter in 1980.

Within a little more than a decade, the fertility rate had dipped below the replacement rate. The cohort of young women was still massive, which kept the population



Sources: United Nations (historical births); Shanghai Academy of Social Sciences and Victoria University, Australia (2023 births forecast, population forecasts); National Bureau of Statistics (historical population data);

growing. But the number of newborn girls was quickly dwindling.

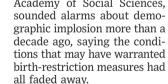
As the decades passed, a growing number of demographers and economists called out the policy as outdated and flawed. China's fertility rate would have gone down on its own as life expectancies rose and economic conditions improved, they say.

Impact

One factor missing from Song's population math was human behavior. The government's sometimes brutal enforcement, including forced abortions and sterilizations, as well as decadeslong propaganda about the benefits of having a small family, left a lasting one-child mindset. The modeling also failed to take into account the traditional preference for sons. If couples could only have one child, they would prefer to have a boy.

Young women are now at the core of China's demographic dilemma. They are increasingly reluctant to have children—and there are fewer of them every year.

Greenhalgh, the Harvard anthropologist, said that the women growing up under the one-child policy were raised in line with Beijing's goals of a smaller but what it called



"For many years overpopulation was China's major concern. It was difficult to convince the government and the public that China will have the problem of fast decline and aging of the population," Zuo wrote in an email.

Song has said he believed it had been a good call. China had successfully defused the bomb that could have led to a "population explosion," he wrote in a 2010 essay published by the University of Jinan, his alma mater. "Zero growth [in population] is the destiny of modern mankind and an urgent task for contemporary China," Song wrote. He estimated China's population wouldn't start shrinking until after 2035. He was off by more than a decade, with official data showing the drop starting in 2022.



A billboard in Chengdu promoted China's one-child policy in 1985.

For personal, non-commercial use only. Do not edit, alter or reproduce. For commercial reproduction or distribution, contact Dow Jones Reprints & Licensing at (800) 843-0008 or www.djreprints.com

PERSONAL JOURNAL.

© 2024 Dow Jones ප් Company. All Rights Reserved.

THE WALL STREET JOURNAL.

Parental Controls Don't Work. How to Keep Teens Safe Online.

Companies should protect kids—and parents should teach teens how to defend themselves



arental controls have failed—and it's not parents' fault. For years, I've writ-

ten about the tools that tech companies offer up

when parents and lawmakers complain that their apps aren't safe for children. In the past five years or so, the major players have rolled out software to give parents more say over when kids can use devices and services and what shows up on their screens.

But these tools are optional and often buried, and sometimes broken. Most parents don't use them, according to a poll conducted last year by the market research firm Ipsos.

Do parents just need more awareness about the tools? Or should tech companies take on gmore responsibility to protect young people? Facing political pressure, the social-media platforms are building in protections for underage users, and they should continue doing more. Parents need to look to conversations, not controls, to ensure their kids aren't meeting harm online.

It's time to reframe the discussion—and why I won't be recommending parental controls going forward.

What went wrong?

Think about this: Tech companies expect parents to have the time and skills to dig into their kids' apps. Every app the child uses has different controls and defaults, so it can be confusing and cumbersome. **Apple** promised a one-stop-shop solution with its Screen Time settings, but that has proved unreliable. When setting time limits and restricting apps and adult content, there have been problems syncing changes across devices. Apple has said it's working to fix these. has gotten a lot of attention in recent Senate hearings and in The Wall Street Journal, there are new dangers cropping up all the time: Criminals posing as young girls online are now extorting money from teenage boys.

Mark Zuckerberg—who, as cofounder of Facebook and the man atop **Meta Platforms**, rules over a swath of the social landscape apologized in person to parents of social-media abuse victims at a January hearing. He told senators that Meta has introduced more than 30 different tools and features to help parents and teens. On Instagram, for instance, comments and messages that contain triggering words and phrases can be hidden.

As a Meta spokeswoman confirmed, the company also has added default protections to provide age-appropriate experiences.

It's true, platforms *without* parental controls can present even more dangers to young users. But when kids get older, it's more important to educate them about the realities out there. "When they become teens, parental controls become ineffective," says Stephen Balkam, founder of the nonprofit Family Online Safety Institute.

What tech companies should do

Social-media feeds don't have agebased ratings like movies or videogames. And there's no equivalent of

the built-in parental consent that comes with buying a movie ticket or a game download. Some social-media companies have brought default protections to teen accounts—"teen" denoted by the stated birth date of the account holder.

Meta last month said it plans to automatically restrict teen Instagram and Facebook accounts from seeing harmful content, including videos and posts about suicide, graphic vio-

Tuesday, February 13, 2024 | A9

don't know or have no connection to on the app. Since 2021, it has blocked direct messages from people ages 20 and older whom teens don't follow, so this adds protection from other strangers—either fellow teens or people who created accounts to pose as teens.

TikTok, which doesn't allow direct messaging for users under 16, last year added a tool to help parents filter out videos containing words or hashtags they don't want their kids to see.

Even though no one under 13 is permitted to have a social-media account, it's an honor code, and it isn't policed. Several states have proposed or passed laws requiring social-media companies to verify users' ages and get parental permission to create accounts. But there isn't currently a system that can do so without raising privacy concerns.

What parents should do

Parents can't expect teens to set their own safety settings: Many teens don't know where to begin. In a late-2021 survey of teens and young adults by FOSI, only 56% of respondents said they knew about the settings social-media apps had to offer; the rest weren't aware of any safety tools.

Balkam recommends shifting from helicopter parenting to what he calls "co-pilot parenting."

Sitting with your teens and going over the safety settings on their apps help them anticipate the dangers they might face. Balkam adds that when parents and teens work together to devise a set of tech rules—and the consequences for breaking them—teens are more likely to abide by them.

The American Academy of Pediatrics recommends a similar approach. It says parental restrictions and monitoring stifle teens' ability to solve problems. A number of studies have shown that using parental controls can undermine teen autonomy and harm the parent-child relationship.

The AAP suggests parents and teens work together to define family guidelines for tech use and to develop strategies for what to do when they encounter disturbing

Teaching good

tech habits

to teenagers

requires

repetition.

content. The organization offers a customizable family media plan to help you get started.

In my house, we have one major rule: No devices in bedrooms at night.

Teaching good tech habits requires repetition—and allowing kids to learn

the natural consequences of their actions. If I go to bed earlier than my 13-year-old son, I remind him to get off the screens and go to bed at a decent hour (translation: no later than 10 p.m.). On the few weeknights he stayed up too late, he woke up groggy and had to struggle through the school day.

Young people have been harmed by social media in a variety of ways. In addition to the self-harm and eating-disorder content that lence and eating disorders.

Also last month, Instagram turned off teens' ability to receive direct messages from people they

No Holding Back on Celebrity Affection

By LAURA NEILSON

he end of the Super Bowl Sunday night played out more like a rom-com finale. When Taylor Swift and Travis


Kelce reunited on the field after the Kansas City Chiefs beat the San Francisco 49ers in overtime, they fell into each other's arms and kissed at least five times. This was after the singer's dramatic arrival off a 5,700-mile flight from Tokyo to make it to the game on time.

Celebrity PDA-public display of affection-has spiked to feverish levels off the football field, too. We're awash in starry-eyed stars kissing and nuzzling or, if the couple is Kourtney Kardashian and Travis Barker, full-on making out on the Emmys red carpet. At this year's Golden Globes, Kylie Jenner and Timothée Chalamet repeatedly locked lips at their table, while Bill Hader and Ali Wong engaged in a lingering on-camera kiss after Wong won the award for best actress in a limited series. Kieran Culkin used his acceptance speech after winning best actor in a drama series to ask his wife for another child. "I want more." he said. "You said 'maybe' if I win! I love you so much." Connell Barrett, a New York dating coach, said that

Sar Kylie Jenner and Timothée Sar Chalamet have been spotted Locking lips at tennis Hatches and awards shows. he believes this PDA comes from a sincere, swept-away place, and that, as born performers, celebrities can't help wanting to show off their love stories. "They're playing the role of genuine, affectionate partners, but they're also inhabiting their role as celebrities and public figures who are giving the people what they want," Barrett said. "They're like smitten gladiators saying, 'Are you not entertained?' "

Swift and Kelce have also kissed and hugged on the field following the Chiefs's Super-Bowl-clinching victory against the Ravens (while Swift was wearing a diamond tennis bracelet decorated with the letters "TNT"). In another playoff game, Kelce directed a "heart hands" gesture up toward Swift in a stadium suite as 50 million viewers watched.

Meanwhile, Selena Gomez and her new beau, music producer Benny



Blanco, have become perpetual cuddlers, seen everywhere from awards shows to courtside at NBA games, as well as in cozy snapshots posted in Gomez's Instagram stories. A recent photo of Gomez snuggling in bed tagged Blanco alongside the caption, "Mornings with you."

Our tolerance for this kind of entertainment may have increased. In the late 1990s, Tommy Lee and Pamela Anderson publicly licking each other's tongues was derided for being cringey. Ditto for Ben Affleck's derriere-rubbing cameo in Jennifer Lopez's 2002 "Jenny From the Block" video. Nowadays, Kardashian and Barker's many red-carpet spit-swapping sessions made fans root for the pair, while their three weddings became the subject of a TV special, "Til Death Do Us

Part: Kourtney & Travis." "We've all gotten so used

to having access to others' private lives, with reality dating shows and even kiss cams at sporting events, that it's really become so normalized," said Patrice Le Goy, a Los Angeles-based family and marriage therapist.

Of Swift and Kelce, come-

◄ Selena Gomez and her new beau, music producer Benny Blanco, have become perpetual cuddlers, from awards shows to courtside at NBA games.

◄ Travis Kelce and Taylor Swift kissed at least five times on the field after the Kansas City Chiefs won the Super Bowl on Sunday.

dian David Letterman, who's better known for his snarky wit than sentimental declarations, posted a video of himself on Instagram in which he proclaimed his enthusiasm over their romance. "This is such a lovely thing." He went on: "It's something positive and happy for the world."

Onlookers can be turned off by PDA that's too overt, proclaiming that the relationship might be more of a showmance than real love. Swift and Kelce have been subject to scrutiny around the legitimacy of their relationship.

Body language expert Blanca Cobb cites Kelce's viral heart-hands gesture as proof the relationship is genuine, believing it was too spontaneous to be otherwise. "It all happened so quickly," she said. "Think about it—when you've just made a touchdown, so much is happening. You feel on top of the world. Everyone is excited for you. The coach is happy, the fans are going nuts. But your mind is still on your partner who's watching from up in a box."

Celeb PDA might also influence the public's willingness to reach for their own non-famous partners while others are watching. "When we see other couples engaging in that behavior, it normalizes it for everybody else, particularly if we like the behavior that we're seeing," Cobb said. "It's like, well this couple is doing it, and look at the response—look how it brings them closer together. You can't help but want that for yourself."

While the Super Bowl marks the end of the NFL season, the odds of celebrity PDA receding seem slim. Valentine's Day is Wednesday, and the Oscars are next month.



PERSONAL JOURNAL.

By BEN EISEN

hances are your boss will give you some brutal feedback this year. That's not necessarily a bad thing. This moment in

WORK & LIFE

workplaces is all about efficiency, and corporate leaders want employees operating at full capacity. Trimming costs where they can, they're not fretting if an underperformer walks away.

Long gone is the pandemic era of work, when managers gave performance issues a pass. Back then, hiring, not firing, was the order of the day, and companies feared tough love would drive away stressed-out talent.

Businesses' mantra now is: "Make sure every seat is filled by the right person," says Dave Carhart, people-strategy adviser at human-resources software company Lattice. In fact, performance management, as it's known in HR speak, is the priority for nearly 40% of HR professionals this year, the highest share in recent years, survey data from Lattice show.

McKinsey, for example, recently put about 3,000 staffers on notice with unsatisfactory performance ratings, according to people familiar with the matter.

All of which means your review may sting a bit more than usual this year. Or sap your esteem or enthusiasm.

You can bounce back from a bad review, and even parlay it into an opportunity to demonstrate vour problem-solving powers. What's important is to keep your defensive impulses in check and come up with a clear-eyed response plan.

Once you walk it off, a negative review could be the reality check you need to get your job back on track—or to find a new one that is more fulfilling.

Open your eyes

Erik Post says he was blindsided a few years ago with a review that said he met, but didn't exceed, expectations. In the months before, the senior customer success manager had been getting face time with top executives at his automotive software company. They were telling him he was doing great things.

He asked his boss why that wasn't enough to be considered an outperformer. He was surprised to learn that despite impressive work at times. he was inconsistent on the more mundane parts of his job, like helping or sharing information he'd gleaned from clients with his co-workers.

"I just kind of let myself rest on those laurels," says Post, now 38 years old.

Painful as the criticism was, it made him realize he needed to get better at the day-to-day of being a team player, he says. He began passing on to colleagues more of the tools he learned from client calls. He also realized he had fallen into a rut. He changed jobs internally, and then moved to another industry altogether. These days, he is the one setting up meetings with his bosses to figure

Bosses Are Expected to Deliver Critical Job Reviews This Year

Companies want to squeeze more productivity from workers in their push for greater efficiency



out how he can improve, he says.

To avoid a nasty shock, take a cold-eyed inventory of your performance beforehand. Ask vourself what you did well and not so well in recent months, and make a list of your most valuable contributions. Seek out honest feedback from colleagues, too. Supervisors are often lousy at delivering candid feedback in the normal course of the job, making it easy to be lulled into thinking you're doing well enough, company executives and career coaches say.

Among employees who received the worst grade in their reviews last year, 38% had rated them-

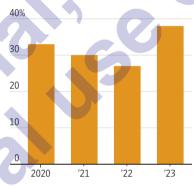
▼ Following his performance review, Erik Post realized he needed to improve at being a team player.



selves as highly valued, according to data from BambooHR, a software company that provides performance-review systems to employers. That's a higher share of unsuspecting underperformers than prepandemic, according to the analysis of nearly two million assessments that BambooHR conducted on behalf of The Wall Street Journal.

"New managers, especially, will shy away from having the hard conversations," says Gianna Driver, HR chief at cybersecurity company **Exabeam**, which uses role-playing exercises to train managers in delivering tough feedback.

But criticism is being doled out more liberally than in the recent past. Some employers, like education technology nonprofit **Khan Academy**, are increasing the frequency of performance check-ins so staff can more readily see how they're tracking against their goals. (The number of Khan Academy employees on performanceimprovement plans more than doubled in 2023 from 2022, according to Regina Ross, chief peoHR professionals who say performance management is their top 2024 priority



Source: Lattice online surveys, most recent of 1,052 U.S. and global HR professionals conducted July 18-Aug. 28, 2023; margin of error: +/-3.2 pct. pts.

gests the person's job is at risk.

Ethena managers overused vellow at first, says Melanie Naranjo, the company's HR chief, but they came around to pulling out orange, and even red when necessary.

Call time out

Overly blunt feedback can be jarring to get, but you don't have to deliver a fully formed response on the spot, says Alisa Cohn, an executive coach. Especially if you feel your face getting red or another physical reaction, "that is a sign for you that you are having a bad moment and you should probably take a timeout," she says. Try saying: "This is a lot to take in. Would you mind if we stop now and have a follow-up meeting to continue this discussion once I

have time to digest this?" What definitely not to do: Blame other people, especially vour boss.

It's ultimately up to you to rebrand yourself as someone who tops expectations, says Cohn. When a client of hers was told a lack of strategic thinking was holding him back, he identified people at the company known for their strategic acumen. He noticed they were experts in the broader industry and thinking long-term. He developed those same skillsand took pains to say so. He was promoted nine months later.

Ask your boss to be specific about improvements to make, but tread lightly. Some managers can't quite express themselves, and pressing for too many examples might sound confrontational. Instead, signal good intentions, which might mean using extra words to soften the message. Try: "Thank you for this input. I can't grow if I don't understand what I need to improve, so I really appreconstructive feedback. It would be ciate that you tried to give me really helpful for me to get spe-

e officer.)

Others, like compliance-training company Ethena, are making tough feedback harder to ignore. The company overhauled its reviews about a year and a half ago, attaching colors to each piece of critical feedback to make it clear how severe it is. Yellow signifies a nice-tohave improvement. Orange means failure to act could limit their trajectory at the company. Red sugcific examples.

And don't forget, sometimes bad feedback signals that it's time to pack your bags, says Susan Peppercorn, an executive coach.

"If the manager seems very distant and doesn't seem interested or invested in your career," she says, "then you have to really think about, is this a place I want to work?" -Chip Cutter contributed to this article.

AI Threatens White-Collar Employment

Continued from Page One

have attributed more than 4,600 job cuts to AI, particularly in media and tech, according to Challenger's count. The firm estimated the full tally of AI-related job cuts is likely higher, since many companies haven't explicitly linked cuts to AI adoption in lavoff announcements.

Meanwhile, the number of professionals who now use generative AI in their daily work lives has surged. A majority of more than 15,000 workers in fields ranging from financial services to marketing analytics and professional services said they were using the technology at least once a week in late 2023, a sharp jump from May, according to Oliver Wyman Forum, the research arm of management-consulting group Oliver Wyman, which conducted the survey.

Nearly two-thirds of those whitecollar workers said their productivity had improved as a result, compared with 54% of blue-collar workers who had incorporated generative AI into their jobs.

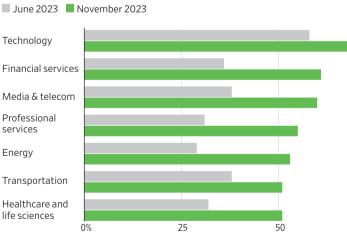
Google last month laid off hundreds of employees as it reins in costs and shifts more investments into AI development.

Google laid off hundreds of employees last month in business areas including hardware and internalsoftware tools as it reins in costs and shifts more investments into AI development. The language-learning software company Duolingo said in the same week that it had cut 10% of its contractors and that AI would replace some of the content creation they had handled.

Disappearing jobs

Companies beyond the tech sector have embarked on similar AI transitions.

UPS said that it would cut 12,000 jobs-primarily those of management staff and some contract workersand that those positions weren't likely to return even when the package-shipping business picks up again. The company has ramped up its use of machine learning in processes such as determining what to charge customers for shipments. As a result,



Source: Oliver Wyman Forum surveys, most recent includes 15,277 participants from 16 countries conducted October-November 2023

the company's pricing department has needed fewer people.

The use of generative AI and re-

lated technologies is also changing some jobs at UPS "by reducing repetitive tasks and physical stress," UPS spokesperson Glenn Zaccara said.

As AI adoption grows, it is likely reconfigure to management hierarchies, the Oliver Wyman study Entryprojects. level workers are likely to bear the initial brunt as more of their duties are automated away. In turn, future entry-level work will look more like first-level management roles.

75

The cascading effect could flatten layers of middle management, the staging ground for senior leadership roles, according to the analysis.

More than half of senior whitecollar managers surveyed in the study said they thought their jobs could be automated by generative AI, compared with 43% of middle managers and 38% of first-line managers.

Still, business leaders across the economy said they expect the new technology will augment and elevate some white-collar roles, giving employees and managers the means to do more meaningful work—both for their companies and in their careers.

At **Prosus**, a global technology-investment group based in the Netherlands, executives said that is already happening as AI automates more of its workforce's tasks.

'A seniority boost'

"Engineers, software developers and so on can do the work twice as fast," said Euro Beinat, Prosus' global head of AI and data science. "One of the side effects is that a lot of these employees can do more and do slightly different things than we were doing before." Prosus' web designers, for in-

stance, used to ask software developers to do the coding. Now they can do it themselves, Beinat said. Meanwhile software developers can focus more on design and complex code. It is "a seniority boost," he said.

At Chemours, a **DuPont** spinoff, the company has trained close to 1.000 office and lab workers in AI applications during the past three years. As a result, finance professionals who used to prepare certain reports with a lot of copying and pasting between systems and spreadsheets now do it much faster because of their training with no-code analytic tools, said Matt Abbott, chief enterprise transformation officer at Chemours.

The finance team is now able to 🗟 use their time on other businesscritical projects rather than con-stantly running system queries," Abbott said.



Share of employees who use generative AI at least once a week, by industry

ARTS IN REVIEW

rows its melody from Billy Joel's

dio hits have become a common

reference point in pop these past

few years, the gesture here feels

choice arrived first during the

songwriting process and Usher

it. "Bop," which appears almost

and the producers just went with

halfway through the record, is one

of several songs where the lyrics

are intentionally light and a little

wink and a groan. "I still can't ac-

silly, walking a line between a

halfhearted, as if the most obvious

"Uptown Girl." While Mr. Joel's ra-

MUSIC REVIEW | MARK RICHARDSON

A Fumbling R&B Return

Usher's new album is clumsy and uneven, but it has a few highlights

hough he released his first two albums in the 1990s, Usher Raymond, star of Sunday's Super Bowl LVIII's halftime show, sits squarely at the

center of R&B in this century. The genre has been a playground for innovation over the past 25 years, often blurring into rap and splintering into multiple offshoots, from sleek electronic club music to indie-informed singer-songwriter confessionals. But Usher is the master of R&B essentials, a singer steeped in history who has the smarts, flexibility and sheer vocal talent to adapt to shifting trends without losing his identity. He's the king of bedroom-ready slow-jams and understands the language of romantic drama, and he sprinkles in enough dancefloor-ready hits and hip-hop swagger to give his music an edge when needed.

But Usher went through a period of diminished relevance as the 2010s wound down. He aged out of being a chart-focused hitmaker and hadn't quite embraced his status as one of the genre's elder statesmen. A successful Las Vegas residency that concluded late last year after 18 months and 100 shows changed that, affirming that he's still performing at the highest level and that his catalog can stand toe-totoe with any number of R&B greats. Given his resurgence and the gargantuan platform afforded by the Super Bowl, it was the perfect time for him to put out a new album and build the next phase of his legacy. "Coming Home" (Mega/Gamma), his ninth LP, came out two days be-


fore the game. It's decidedly uneven, with a handful of awkward moments and dull patches, but its best songs remind you how Usher attained his stature in R&B.

"Coming Home" is a lengthy release-20 tracks that together run over an hour-and the sequencing of the record inhibits its momentum. It's a weirdly choppy listen in which the guest-heavy numbers are concentrated in the front half. Nigerian singer Burna Boy is featured on the opening title track, and his style—gruff, whispered and flecked with digital processing-serves as an interesting contrast to Usher's more traditional croon, though the song itself is not especially memorable, a problem that becomes more of an issue later in the LP.

Much better is the following "Good Good," one of the LP's strongest cuts. It finds Usher with two very different artists-singer Summer Walker, whose half-spoken cadence draws heavily from hip-hop, and rapper 21 Savage, whose wide emotional range includes the tender side on display here. It has the trio meeting in the middle, exchanging lines about relationships in the

shadow of a brilliant chorus hook. The fifth track, "Kissing Strangers," the record's first without a feature, is another highlight, with an exceptional vocal arrangement of Usher's swirling harmonies undergirded by a minimal beat to go with a clever and efficient lyrical conceit: "How'd we go from strangers kissing to kissing strangers?'

But for every winner, there's an underwritten vocal showcase or a slightly clumsy stab at humor. The third track, "A-Town Girl," bor-



Usher performing at the Super Bowl, above; his new album, 'Coming Home,' is out now.

cept that loss like Mike Tyson," goes one of its many lines about heartbreak, some of which are amusing if they catch you in the right mood. The pulsing electro number "BIG" is even less charming, with cheap-sounding horns and sex-drenched lyrics that are supposed to be funny but are ultimately too goofy to be effective. "When I was a kid I would go to McDonald's / I would never order the small," goes one clunky line that is repeated several times.

If these tracks are distractingly corny, too many in the album's second half don't do enough to draw attention to themselves. "I Am the Party" and "Please U" are plug-and-play numbers that frame Usher's voice and do little elsethey're just not very engaging on

a songwriting level. But the penultimate track, "One of Them Ones," is warm and big-hearted—like the earlier "On the Side," it gives Usher an opportunity to show his gifts as a storyteller, someone who can sing a love story and carry the listener through every plot twist.

The record closes with Usher's remix of "Standing Next to You," a single by K-Pop superstar Jung Kook of BTS. It features a lush and slinky disco beat that stands out for being richer than almost anything else on "Coming Home," and one can't help but wish there was a bit more of such sophisticated production on the rest of the LP. Still, though "Coming Home" is far from a great album, it has a little of everything Usher does well and will help him to make the most of this moment.

Mr. Richardson is the Journal's rock and pop music critic. Follow him on X @MarkRichardson.

ARTS CALENDAR HAPPENINGS FOR THE WEEK OF FEBRUARY 13

BY WSJ ARTS IN REVIEW STAFF

Film

"Madame Web" (Feb. 14) The latest Marvel offering hopes to lure viewers in with Dakota Johnson's titular clairvovant who struggles to use her powers to protect a trio of women from a dark, deadly force. Sydney Sweeney, Celeste O'Connor, Isabela Merced and Tahar Rahim also star

"Players" (Netflix, Feb. 14) Just in time for Valentine's Day and NBA All-Star Weekend: A sportswriter falls for a casual hookup in this rom-com featuring Gina Rodriguez, Damon Wayans

funk duo returns with its first record in six years, a 15-track collection that member Dave 1 called "a meditation on modern, mature relationships.

Jennifer Lopez, "This Is

perstar's reignited romance

with Ben Affleck, this al-

Inspired in part by the su-

Me...Now" (Feb. 16)





Kingsley Ben-Adir in 'Bob Marley: One Love.'

"Bob Marley: One Love" (Feb. 14)

The reggae legend who comforted us that "every little thing is gonna be all right" and encouraged the world to "get together and feel all right" gets a musical biopic. Kingsley Ben-Adir stars as the Rasta icon and Reinaldo Marcus Green ("King Richard") directs.

тν

"The New Look"

(Apple TV+, Feb. 14) Ben Mendelsohn stars as Christian Dior in this series from Todd A. Kessler ("Bloodline") that explores the famed couturier. his trendsetting contemporaries-Coco Chanel, Pierre Balmain and Cristóbal Balen-ດ ciaga—and the emergence of modern fashion amid World War II. Juliette Binoche, ≦ Maisie Williams, John Malkovich, Emily Mortimer and [¥] Claes Bang also star.

Jr. and Iom Ellis.

"The Dynasty: New England Patriots" (Apple TV+, Feb. 16)

Pats haters who thought that the team would be out

of the spotlight with its 4-13

season, Tom Brady's retire-

ment and Bill Belichick's de-

parture should steer clear of

this 10-part series. Both the

GOAT and his coach-along

with Robert Kraft and other

New England players—recap

an impressive two-decade pe-

riod of the franchise's history.

"The Apiary" (Tony Kiser

Theater, New York, Feb. 13-

Kate Whoriskey directs

Kate Douglas's new play

honeybees. Stephanie

about lab assistants in the

near future who are looking

to change humanity with the

help of volunteers and some

Crousillat, Carmen M. Herlihy,

April Matthis, Taylor Schilling

and Nimene Wureh star.

Chromeo, "Adult Contem-

The Canadian electro-

porary" (Feb. 16)

Theater

March 3)

Music

bum-her first in a decadedrops the same day that a film about the singer streams on Prime Video. "Klimt Landscapes"

(Neue Galerie New York, Feb. 15-May 6)

A major show of the Austrian painter's landscapes. drawn from the museum's own holdings and international loans from institutions including MoMA and the Wien Museum, highlights significant works created during the artist's summer holidays in the countryside.

Videogames

"Skull and Bones" (Amazon Luna, Epic Games, Ubisoft Connect, PC, PlayStation 5, Xbox Series X/S. Feb. 16)

Set sail with this openworld adventure game that takes place during the Golden Age of Piracy. Players can customize their ships and dive into a singleplayer campaign, or battle against other players in team-based naval combat.

Last Call

of Appearances" (MFA Boston, through Feb. 14)

Painter Matthew Wong was a rising star when he died at the tragically young age of 35 in 2019. His first museum retrospective gathers roughly 40 works, from lesser-known early efforts to later iconic pieces, by the self-taught artist who created colorful, Fauvist-inspired canvases.

For additional Arts Calendar listings visit wsj.com. Write to brian.kelly@wsj.com

KNOCK KNOCK | By Bill Thompson

Panthers or

Tigers

30 Lions, Across 1 Buddy 4 "Right 31 Debt away!' 8 Without charge 14 Bother 15 Fashion 16 Equip for a new voyage, say 17 Knock "Homeland" star Claire? 19 Like shiitake mushrooms. but not death caps 20 Held back, as a news story 21 Mapmaker's book 23 Anaheim ball club, on scoreboards 24 New England

catch

25 Knock

Mia

reminders 32 Hotel room amenity 35 Honks from horns 39 LP successors 40 Knock tennis great Arthur? 42 "Billions" network, in listings 43 Handle 45 "At Last" singer James 46 Hosted, informally 47 Prescribed amount 49 Skedaddles 51 Knock war reporter Ernie? 56 Like this ans. 57 Jabber soccer legend

59 Yokels 62 Early stage of a clinical trial 64 Knock former Indiana senator Evan? 66 Livestock identifier 67 "Dock of the Bay" singer Redding 68 Furious feeling 69 Customizes, perhaps 70 Basic beliefs 71 Lasso in England

6 "Be.

(request

starter)

sauce

11 Indian

features

26 Med. plan

option

Down

1 Running back's protection 2 1998 Sarah McLachlan hit 3 It's hopeless 4 Seyfried of "Mamma Mia!"

5 Shem, to

27 Sacred beetle puli, e.g Noah Solve this puzzle online and discuss it at WSJ.com/Puzzles.

58 Pointer or

moniker 48 Parsley units 50 Gentle touch 51 Highly competitive 7 Basil-based 52 Bobby in the Indianapolis 8 Musical set at Motor Rydell High Speedway Hall of Fame 9 Republican stronghold 53 In pieces 10 French friend 54 Object of Versailles percussion cheers instrument 55 Touches up 12 Mullah's faith 60 Fictional 13 Iron output governess Jane 18 Subway car 61 Storage structure 22 Up-to-the-63 Fr. holy minute news woman 65 Poorly lit

Previous Puzzle's Solution

	-													
R	0	А	Μ		Ρ	Ι	S	А			В	А	Υ	S
Τ	S	L	А		Ι	R	Ι	S		С	R	U	Е	L
Т	Н	Ι	Ν	К	Т	A	\mathbb{N}	K		\bigcirc	Ē	Ν	Т	0
Ε	А	S	Ι	Е	R			Т	Ι	Е	А	Т	Ι	Е
		Т	А	R	0		S	0	F	А	S			
С	А	R	С	R	А	S	\oplus		\bigcirc	N	Т	R	0	S
Ν	G	0			D	А	U	В		S	Е	Ι	Ζ	Е
0	А	Κ	С	Α	S	K		N	E	Ē	D	Ν	0	Т
Т	Ι	E	R	S		S	W	А	G			G	Ν	U
Е	Ν	R	А	Ρ			\oplus	\bigcirc	G	\oplus	S	Т	Е	Ρ
			W	Н	Ι	Ν	Υ		Н	U	L	А		
Ρ	0	В	L	А	Ν	0			Е	L	0	Ι	S	Е
А	Ρ	R	Ι	L		В	R	Е	А	Κ	А	L	Е	G
S	А	Ι	Ν	Т		L	Е	W	D		Ν	Е	Μ	0
S	L	0	G			Е	Х	Е	S		Е	D	Ι	Т

"Matthew Wong: The Realm

SPORTS

The Inevitability of Patrick Mahomes

What happens when the Chiefs guarterback gets the ball with the game on the line is beginning to feel like a formality

By JOSHUA ROBINSON AND ANDREW BEATON

Las Vegas atrick Mahomes took over the ball in overtime of the Super Bowl knowing that he had to cobble together a scoring drive or go home. He looked around at his teammates, 75 yards from the end zone, and the iden tity of the Kansas City Chiefs' most dangerous weapon was obvious to him.

It was Patrick Mahomes.

And over the next eight minutes, he delivered yet another drive for the ages, one that will stand as a signature moment in his glittering career. Each time he needed a solution, he knew precisely where to find it. Even with the Chiefs' season one play from ending as he faced a fourth-and-1, down 22-19 to the San Francisco 49ers, Mahomes trusted himself to dash for a first down. He later ran for another 19 yards, as part of a sequence when his singular wizardry was on full display.

On the 13-play, 75-yard drive he completed every single one of his passes. The last of them ended up in Mecole Hardman's hands for a Super Bowl-winning touchdown.

"How much confidence is there in the world?" Hardman said. "Whatever that is, that's what we have in him. The man has done it time and time again.'

It's been enough for the entire Chiefs' locker room to take Mahomes's ability to rescue them as an article of faith.

"I've known we're in every single game I've ever played with him," tight end Travis Kelce said of Mahomes. "That guy's got magic in his right arm. He found ways to propel us."

Mahomes also propelled himself into the rarefied air of the game's all-time great quarterbacks. He's now only the fifth to win at least three titles, and the first since Tom Brady's New England Patriots 19 years ago to claim back-to-back championships. Now Mahomes only trails Brady, Terry Bradshaw and Joe Montana-the latter of whom was on hand to watch Mahomes topple the team he led to four Super Bowl victories.

And while Mahomes still has some way to go to match Brady's seven rings, the opening act to his career is now completely unprecedented: In his six years as a



starter, the Chiefs' season has never ended before the AFC Championship.

The Chiefs can be sure that as long as they can put the ball back in Mahomes's hands, they're always alive—not that this is news to anyone inside the organization. Back in 2020, Kansas City handed him a 10-year deal worth up to \$500 million, the richest contract in NFL history. Head coach Andy Reid was also prepared to build the team's entire offense around Mahomes's unique set of skills. The kid who was also drafted to play professional baseball can throw off balance, release the ball from strange angles, and scamper out of trouble when he needs to. That kind of versatility was too precious for Reid to change.

"He brings out the best in me, because he lets me be me," Mahomes said. "I don't think I'd be the quarterback I am if I didn't have Coach Reid."

What made this Super Bowl triumph even more remarkable was that Mahomes didn't only have to survive one of the hardest roads to a title in NFL history, he also needed to overcome his own team's roster-building strategy. Two offseasons ago, the Chiefs traded away his best receiver in Tyreek Hill. And their offensive acquisitions since then haven't been quite up to the same standard. Before he caught Sunday's winning touchdown, Hardman was cast off by the Jets midway through this season and joined a receiving corps that had repeatedly failed Mahomes.

But that hardly mattered to him once this Super Bowl spilled into overtime. From the moment the

Chiefs got the ball following a 49ers field goal, Mahomes turned to his teammates and told them what was about to happen. "Come on," he said. "We're

gonna go score."

When Mahomes makes a promise like that, the players who have witnessed so many of his miracles before have a tendency to believe him

"Never a doubt in my mind, baby. Never a doubt in my mind," Kelce said. "We've got the best quarterback in the league, we've got the best offensive mind in the league.

This was a peculiar season for the Chiefs. Throughout Mahomes's entire career, he had always found a way to move the chains with breathtaking plays, no matter who surrounded him. Even when he lost Hill. Kansas City's offense led

the league in both yards and points in 2022. But that completely changed this season, when the Kansas City attack went through spurts when it looked completely broken.

It wasn't difficult to identify one of the reasons why. The Chiefs led the NFL in a statistic no team wants to be first in: dropped passes.

So when the Chiefs fell behind 10-0 on Sunday and repeatedly stalled on offense early in this Super Bowl, it wasn't out of the norm. The big mistakes—such as when running back Isiah Pacheco fumbled the ball right after Mahomes hit Hardman on a perfectly placed 52-yard strike—had been there all season.

But just as he had over the course of the postseason, Mahomes kept doing what he does best: putting his teammates in position to succeed. In the second half of Kansas City's 27-24 divisional round win over the Buffalo Bills, he hit Marquez Valdes-Scantling with beautiful tosses on key drives. Valdes-Scantling, during the regular season, had been one of the team's main problems-he notably let a potentially game-winning bomb fall through his arms late in a loss to the Philadelphia Eagles.

The next week, in the AFC Championship, Mahomes did it again. Facing third-and-9 against the Baltimore Ravens late in the fourth quarter, he hit Valdes-Scantling on a 32-yard strike to ice the 17-10 victory.

Then, late in the Super Bowl, Mahomes continued with the same mindset: if he kept on making plays, it would eventually all work out.

"To have the ball in our hands," wide receiver Rashee Rice said, "we just knew we were in control."

Even the final play, when Hardman appeared wide open, contained a subtle stroke of brilliance from Mahomes. To help his receiver, who had just 14 catches in six regular season games for Kansas City, Mahomes moved the defense with his eyes before rolling to his right and hitting Hardman for the score.

"That's a little risky always," Mahomes said afterward.

The gamble paid off. Seconds later, confetti was flying all over the field—and Mahomes had won his third Super Bowl.

JASON GAY Cranky Chiefs Get

Their Storybook Ending In the Super Bow



Las Vegas As written, it turns out.

America's tin foil paranoiacs warned us that this NFL sea-

son was being covertly scripted toward a high-profile finish—the Kansas City Chiefs defending as Super Bowl champions, Patrick Mahomes and Travis Kelce winning their third rings as government plant Taylor Swift joined the celebration in a moment the deep state would milk to tilt democracy.

This suspicion sounded hilariously legit—right up there with a Hollywood-filmed moon landing and an 89-year-old Elvis running a small bait shop near Lake Erie.

And yet here we are, under a crescent moon in Las Vegas, a tumultuous Kansas City season climaxing in a storybook comeback ending, the Chiefs overtime winners over San Francisco, 25-22.

Kansas City are back-to-back Super Bowl champs, winners of three of the last five, a sturdy entry among the NFL's shortlist of dynasties. Mahomes earned that third ring, as well as a third Super Bowl MVP, and there was Kelce, waiting until after the ceremony to plant an Alfred Eisenstaedt Times Square kiss upon the world's biggest pop star.

Score one for the tin foil paranoiacs!

(I'll check back later about democracy.)

This sluggish Super Bowl played out like Kansas City's season in miniature-inconsistent, irritable, veering on implosion, and then, somehow, ending in joy.

It was a game marked by the miscues of a tormented champion which didn't wake up until late, when it mattered.

It was a game in which Mahomes feuded with an agitated teammate, a nervous Swift

chugged and slammed a drink on the jumbotron camera, and an angry Kelce lashed out on the sideline at Kansas City head coach Andy Reid, nearly toppling him over-the kind of tantrum that usually gets a player benched, maybe for the season.

"I was just telling him I loved him," Kelce joked later, after hugging it out with his longtime coach.

"He caught me off balance, I wasn't watching—it was a cheap shot," a gracious Reid said, cleaning up the ugly lowlight for his fiery tight end. "He was really coming over to go 'Just put me in, I'll score, I'll score.' That's really what it was."

It had been that kind of year. A month and a half ago, on Christmas Day, the Chiefs suffered a mortifying home loss to a Raiders team which had fired its head coach midseason. Mahomes was beset by dropped passes, Kelce chucked a helmet in frustration, and the ragged Chiefs looked nowhere near competent, much less repeat champs.

Slotted as underdogs, they rallied. Kansas City handled Miami in the notorious wild-card "Peacock" game, then knocked off Buffalo and Baltimore in successive weekends on the road. The mistakes and the dropsies started disappearing and all that playoff experience took over. Amateur air-traffic controllers rushed to explain the concept of time zones and how Swift could return from touring Japan to reach Vegas.

Our best tin foil hats assembled. Was it all preordained?

I say: Let 'em have the moment. Enjoy the conspiracy! When they get a chance, please tell me where Bigfoot is hiding, if the moon is made of green mozzarella and whether or not the NBA utilized a frozen envelope in the 1985 draft



Chiefs head coach Andy Reid is splashed after Kansas City's 25-22 overtime win over the San Francisco 49ers.

lottery

In the meantime, let's dig into the historic stuff, the legacy debate, the What It All Means-because this is now the ritual, having to deliver an immediate ranking to every human endeavor, instead of slowly absorbing what we all just watched.

Are the Chiefs a dynasty? By any standard NFL definition, absolutely. Kansas City has played in four of the last five Super Bowls, and won three. Only four franchises have won three titles in a half decade-the peak '70s Steelers, the '90s Cowboys, and the New England Patriots twice (early stage Tom Brady, late stage Tom Brady).

Kansas City is not yet in New England's airspace, and they don't claim to be. But they are a repeat champion with a durable genius in Reid, and a 28-year-old quarterback who was already making noise about going for a Super Bowl "three-peat" (copyright Pat Riley, or he calls, angry).

This whole deal runs through Mahomes, as long as he goes. At 28, the former major leaguer's son has already locked up a gold Hall

of Fame blazer—all that's ahead is Brady (seven rings), Joe Montana and Terry Bradshaw (four rings), and honestly, no one else. Mahomes is the modern quarterback defined: capable of brilliant highlights and a ferocious competitor who invariably finds a way.

And yet this season put Mahomes to an unprecedented test. At several points in the year, he looked ready to blow a gasket-at his teammates, at those dropped passes, at the officials he chastised at the end of a narrow early December loss to Buffalo. This wasn't the composed Mahomes, full of derring-do. This was Meltdown Mahomes: A guy who looked ready for a big frozen margarita on the beach.

Of course, he wasn't. He's Patrick Mahomes, a preternatural star who, like Brady, considers anything less than a title to be a failure. This was an NFL season in which rivals like Lamar Jackson and Josh Allen assembled shinier statistics, but Mahomes stubbornly figured he'd have a chance, so long as this wobbly Kansas City team could get there.

He won Sunday's game by turn-

ing to his legs (a crucial fourthdown run in overtime) and making the right choices late. He got the cranky Kelce going, as well as rookie Rashee Rice, with whom Mahomes had argued on the sideline. For the third time, he brought Kansas City back from a doubledigit Super Bowl deficit. He kept the Chiefs in a game they looked ready to lose, and the 49ers did the one thing everyone in the NFL knows you're not supposed to do.

They gave Mahomes a chance.

It wasn't Mahomes's best statistical year, or close to copacetic, but the quarterback said the adversity may make it his favorite. "I think it means more," the quarterback said of this title, in which the Chiefs played as underdogs and used it to motivate themselves as disrespected.

That's a bit absurd, of course. Nobody counts out the Mahomesera Chiefs, and no one will count them out again.

Kansas City is a Super Bowl champion once more. Taylor Swift hit the celebration party. It's the storybook ending, an ideal NFL finale—but you couldn't make it up if you tried.

den's

press

ence

tions

the

confer-

OPINION

Joe Biden's Smartest Decision



STREET **Bv** William McGurn

facilities, Democrats have been blasting Robert Hur for mentioning Mr. Biden's frailty in his report. In private, though, many are freaking out about what happens in November if Biden stays atop the Mr. ticket. Having Kamala Harris as Mr. Biden's running mate now looks like a serious Democratic liability, given polls showing the vice president is more unpopular than he is.

In reality the selection of Ms. Harris is turning out to be the best thing Mr. Biden has ever done-for himself, if not for the Democratic Party. So long as she's in the West Wing, he isn't going anywhere. All that talk about invoking Section 4 of the 25th Amendment to remove him from office is fantasy.

Democrats who want to replace Mr. Biden fear that if he is on the ticket they'll lose to Donald Trump. But they further calculate that for all the president's problems, Ms. Harris would be easier for Mr. Trump to defeat.

Not to mention two other big impediments to removal. First, invoking Section 4 has never been done before. Second, it is only a temporary measure and doesn't authorize the president's removal

In the days the vice president and a masince Joe Bijority of the cabinet may deangry clare the president "unable to discharge the powers and duconfirmed all the ties of his office," whereupon the vice president would "asspecial counsume" those powers and dusel's observaabout ties. If Mr. Biden declares that he is able to perform his dupresident's diminties, he resumes them after 21 ished mental days unless two-thirds of both houses of Congress back the declaration of disability. Even in that event, he can declare himself able again, and keep going through the cycle until he gains the support of the vice president, a cabinet majority, or one-third of either congressional chamber, whereupon he would resume

> his duties. The other option is less contentious. Mr. Biden could do what Lyndon B. Johnson did in 1968 after nearly losing the New Hampshire primary: gracefully bow out. By leaving it up to an open convention to choose the Democratic presidential nominee (it's too late for the primaries), Mr. Biden would allow delegates to choose a candidate not now running, such as California Gov. Gavin Newsom or Michigan Gov. Gretchen Whitmer.

> The sticking point is that it would depend on Mr. Biden's accepting that he's not mentally fit enough to serve. Did anyone who watched the rant that was Thursday night's press conference come away with the idea that Mr. Biden is open to this idea?

It doesn't help that those likeliest to call on Mr. Biden Obama camp. In his memoir this country back on its feet."

relaved how Barack Obama man open to hearing that he backed Hillary Clinton for the Democratic nominee over his loyal vice president. The unspoken truth was worse: The Obama White House often treated Mr. Biden as the doddering uncle who always blurts out something offensive at Thanksgiving.

So long as Kamala Harris keeps her job, the president will be on the 2024 ticket.

Remember the Politico report on Mr. Obama's assessment on the eve of Mr. Biden's 2020 nomination? "Don't underestimate Joe's ability to f— things up." You can bet Joe hasn't forgotten.

Nor does he see his record the way others do. This is a man who thought calling his economic program Bidenomics was a selling point, that the withdrawal from Afghanistan was a success, and that the failures at the border are because of Mr. Trump, not his own policies. Meanwhile an ABC News/Ipsos poll released Sunday reports that 86% of Americans believe the 81-yearold president is too old to

serve a second term. So how did the president describe himself at the press conference? "I'm the most qualified person in this country to be president of the United States," "I know what to withdraw are from the the hell I'm doing," and "I put

from office. It provides that "Promise Me, Dad," Mr. Biden These aren't the words of a should step aside for the good of his party and his country.

When Mr. Biden announced Ms. Harris as his running mate in 2020, it was a logical choice. She checked the right diversity boxes and represented a large state. The only knock against her was from the first debate of the Democratic primaries, when she put Mr. Biden on the defensive by bringing up his opposition to busing and his fond memories of working with segregationists. But that was quickly forgotten in the larger cause of defeating Mr. Trump.

Now it's different. If Mr. Biden were to drop out and free his delegates to choose someone other than Ms. Harris, would black Democrats stand for it? In Saturday's New York Times, Ross Douthat put it this way: "If he drops out and doesn't endorse his own number two, he'd be opening himself to a narrative of identitarian betrayal-aging white president knifes first womanof-color veep-and setting his party up for months of bloodletting and betrayal, a constant churn of personal and ideological drama." However inadvertent it may

have been, Joe Biden's choice of Kamala Harris was the most brilliant strategic move of his long political life. Because the Democratic fear of a Kamalafor-president disaster in November means that no one will force Mr. Biden to step down if he doesn't want to. Maybe the Obama people were too quick to dismiss old Joe's smarts.

Write to mcgurn@wsj.com.

India's Elite Worries About America



GLOBAL VIEW By Walter Russell Mead

Indian to business leaders, journalists and senior government officials. Most were very optimistic about the country's prospects. India's economic growth is trending at about 7% a year, and a massive infrastructure push is transforming the country. The flight of foreign (and Chinese) capital from China is driving investment to India, with

dian

days

group,

New Delhi heady brew, but the officials to keep the system afloat? Is The safety of sea lanes like I spoke at the I spoke with were anything Global Busibut triumphalist. What soness Summit, bers them is the gathering a conference storm on the international horizon. The near-closure of organized the Red Sea by the Iranhere by an Inmedia backed Houthi militia is a diand rect threat to Indian trade spent several with Europe and North Amertalking ica. Upheavals across the Middle East threaten the economic corridor through the United Arab Emirates, Saudi Arabia and Israel—a corridor that New Delhi hopes will boost trade and investment. Western efforts to isolate Russia have, in New Delhi's view, driven it into China's arms, creating serious prob-

> China casts a long shadow across the region. India's

lems for India.

America still ready to do what it takes to keep the peace in the Middle East and the Indo-Pacific? Is the American political system still capable of producing leaders who can navigate rough global seas?

Indians read the American news. They know that a spe-cial counsel appointed by President Biden's attorney general issued a report saying that the president appeared

Leaders in Delhi wonder if the U.S. is up to keeping the global system intact.

too elderly to remember basic neighbor and would-be rival facts. They also know that Mr. Biden's leading political rival threatened to blow up the it leverage in Sri Lanka. China North Atlantic Treaty Organization over some members' unwillingness to honor their commitments to contribute to the common defense. They know that Mr. Biden's national security adviser boasted last year that the Middle East was calmer than it had been in decades, days before Hamas's Oct. 7 attacks touched off a crisis that the U.S. still struggles to manage.

the Red Sea, stable access to reasonably priced fossil fuels from the Persian Gulf, opportunities for Indian exports around the world-these are necessary for India to prosper.

As that system has come under attack, Indian diplomacy has shifted into high gear. One focus is the Persian Gulf. After speaking at the Global Business Summit, Prime Minister Modi will travel this week to inaugurate a Hindu temple in the U.A.E. Indians meanwhile celebrated the release of eight Indian naval officers who had been sentenced to death by Qatar on charges of spying for a "third country," widely assumed to be Israel.

As the prime minister prepared to fly west. External Affairs Minister Subrahmanyam Jaishankar was at the Indian Ocean Conference in Perth, Australia. He warned participants of "conflict, threats to maritime traffic, piracy and terrorism" on one side of the Indian Ocean and challenges to international law and the freedom of navigation on the other.

BOOKSHELF | By Daniel Akst

Independent, Skeptical, Banned

Tuesday, February 13, 2024 | A13

Spinoza: Freedom's Messiah

By Ian Buruma Yale, 216 pages, \$26

n 1656, long before anyone spoke of "cancel culture," a young Jewish iconoclast had so antagonized the leaders of Amsterdam's close-knit Sephardic community that on July 27 of that plague-ravaged summer they banished him. "No one should communicate with him orally or in writing," the merciless order dictates, "nor provide him any favor, nor be with him under the same roof, nor be within four cubits of him, nor read any paper composed or written by him." Even his siblings were required to stay away.

The ban remains in effect, yet by any reasonable standard it backfired colossally, for its target has outlasted his enemies and his ideas have grown in importance across the ages. "What greater evil," he asks, "can be imagined for the Republic than that honest men should be exiled as



wicked because they hold different opinions and don't know how to pretend to be what they're not?"

Baruch de Spinoza was only 23 at the time of his banishment and hadn't yet published any of his subversive notions. But merely speaking of his ideas about God and religion, as he surely had, was enough to get him canceled, a fate that, in turn, influenced his intellectual development—in particular his radical preoccupation with freedom of thought and expression.

This theme is at the center of Ian Buruma's "Spinoza: Freedom's Messiah," a brief but forceful entry in Yale's sprawling Jewish Lives series. A towering figure in Western philosophy and a pioneering secular Jewish intellectual, Spinoza is already the subject of major biographies by Steven Nadler and Jonathan Israel, and many additional works strive to unravel his ideas. Why another Spinoza book now?

"Few people in liberal democracies end up in prison for saying what they think," Mr. Buruma writes. Yet free thought is under attack "by bigoted reactionaries as well as by progressives who believe there can be no deviation from their chosen paths to justice." Revisiting Spinoza's life and milieu could help us come to grips with our own censorious time."

Although not a professional philosopher, Mr. Buruma is an accomplished intellectual with some pertinent qualifications. Like Spinoza, he was born in the Netherlands, where he grew up marinated in Dutch history. Two of his grandparents were Jews and another was a Protestant dissenter. Mr. Buruma himself had an ugly brush with cancel culture in 2018, when he was ousted as editor of the New York Review of Books for publishing an essay by a Canadian celebrity who'd been accused of sexual assault.

Even so, Spinoza is not an easy subject for any biographer. He lived, in Mr. Buruma's words, "a short life full of unknowns," and in a complicated time and place. Iberian Jews, forced to become Christians in Spain and Portugal, reverted to the faith of their forebears after emigrating to the relatively tolerant Dutch Republic. But such freedoms as it offered were hotly contested by orthodox Calvinists and their friends in the House of Orange. Spinoza's philosophical writings are dense, and people had to be careful what they published or wrote to one another. After his death friends evidently destroyed any of his letters they felt to be too personal.

Given the brevity of Jewish Lives biographies, Mr. Buruma succeeds admirably in capturing the man as well as the essentials of his thought. Rather than unhappy and isolated, as he's sometimes been depicted, the stoic Spinoza portrayed here practically glows with serenity and grace, accepting his ban with equanimity and leaving Amsterdam to live among a circle of freethinking friends.

companies such as Apple moving electronics production here.

From the standpoint of government officials and many in the business world. there's more. The Bharativa Janata Party government is heavily favored in parliamentary elections this spring. With an approval rating of 78%. Prime Minister Narendra Modi remains the most popular leader in the democratic world and appears headed for a third term. Businesses like certainty, and even corporate chieftains who don't share the BJP's Hindu nationalism support a strong, stable and reasonably pro-business government in New Delhi.

All this good news is a

Pakistan has moved steadily into China's orbit. Beijing's debt-trap diplomacy has given has tightened its links with Maldives. The civil war in Myanmar offers China opportunities to increase its influence in that resource-rich country. Chinese businesses and diplomats are working to solidify their influence across Africa.

At the end of the day, though, what worries India's leaders most isn't China. It's the U.S. India's security and prosperity are closely tied to the U.S. and the international system Americans have done so much to build. Does the

India wants to reform the existing international system (among other things, to gain a permanent seat on the United Nations Security Council), but America's friends are asking. I U.S. have the will and wisdom it needs that system to work. wish I knew the answer.

Mr. Modi and his cabinet understand how closely Indian and American interests converge. They are asking whether Washington can still summon the intellectual coherence and political energy to do what needs to be done. It is a question many of

I May Give Up Scrolling for Lent

By Nicholas Tomaino

learned much of what I know about the recent social-media hearings on Capitol Hill by reading about them on Twitter. I saw a few clips of the colloquies on Instagram and links to essays about them on Facebook. The digital dependence is something from which I've long hoped to be delivered, and it shouldn't be that difficult. Time to buck up.

Lent, the penitential season before Easter, begins Feb. 14 and, with it, some personal sacrifice. That offering—a resolution—is meant to be bold, to help train our appetites and attentions higher. Last year I gave up my accounts and also committed to go to daily Mass. The latter was time well-spent, and the former a fruitful privation. Yet by Pentecost I was back online. more detached but still scrolling.

What to offer up this year? I might try turning the clock back to 1996 and em-

bracing the flip phone.

The idea may sound silly, imprudent, disruptive. It might be. But my uncle Michael, 59, attests that it isn't impossible. His Manhattanbased law firm made him phase out his BlackBerry in 2022 and replaced it with an iPhone. It's too much, he says,

The flip phone, simple and inexpensive, can help us train our attention to God.

"more than I need." Save the occasional email, he's mostly consigned it to the coat pocket or dresser.

His Kyocera, which he bought instead, gets the job done. Michael can call, text, and even snap photos-all three of which have the effect transporting observers of back in time. He treated our

dose of nostalgia, after Christmas Eve dinner by opening the phone and snapping it shut. The device can reach the internet if you must, but the 2½-inch display makes it awkward. That means no mobile social networking, but he's already covered on the news: He gets the Journal delivered in print.

There's something to be said for the change. I work on a laptop, on which I can email. receive phone calls, write and edit. I'm dexterous but I much prefer to chat by speaking aloud. I've set a reading goal for this year, a book a week, which is quickly getting away from me. My phone can be useful but it's mostly a distraction. I'm fascinated by learning the number of steps I walk in a day but could go without it. The same with following internecine debates I'm sold. If you need me, I'm online—fascinating but a waste of time.

Technology can be a blessing, but I'd quite like those tant editorial features editor family to a demo, and a sweet minutes back. They could be at the Journal.

put to good use, say, in spontaneous conversation or contemplative silence. How fitting during this season too. As Cardinal Robert Sarah observed: "Christ lived for 30 years in silence. Then, during his public life, he withdrew to the desert to listen to and speak with his Father. The world vitally needs those who go off into the desert."

The Verizon store on my block aided that prince of the church's advice by supplying a comparative analysis: iPhone 15 retails at \$829.99; the TCL Flip Pro for \$79.99. The difference is far more than I need to cover my reading list, not to mention alms giving, one of the three pillars of Lenten practice alongside prayer and fasting. An economical way to help reduce the noise and raise the mind? only a call away.

Mr. Tomaino is an assis-

Spinoza's views on God and biblical truth caused him to be denounced-and to plead for freedom of thought and expression.

His heresies included denying the Judeo-Christian God, the Bible as Holy Writ, and the chosenness of the Jews. He considered God to be synonymous with nature and all things as one in an amoral universe. Of course, yesterday's heresy is today's orthodoxy. "Seen by many people, Christians as well as Jews, as Satan's disciple during his lifetime," Mr. Buruma writes, "Spinoza has been regarded by many after his death as a saint."

He certainly embodies many traditional ideals of sainthood, including celibacy, asceticism, persecution at the hands of benighted religious authorities, and early death (at 44). But modern canonizers will find encouragement as well. The son of immigrants, Spinoza belonged to an oppressed minority, and his complex identity is apparent from his names. His parents chose to call him Baruch ("blessed" in Hebrew), but he came to prefer Benedictus, which meant the same thing in the Latin lingua franca of European intellectual life. To intimates, though, he was always Bento, a Portuguese nickname suitable, perhaps, for someone so given to thinking outside the box.

Spinoza's life, moreover, was an extended encounter with the very modern problems of loneliness, deracination and lost religious faith. Today's seekers will have no trouble embracing his repudiation of traditional Western theologies in favor of the broadest possible vision of community—one in which we are all joined in some nature-centered divinity rather than divided into bristling sects clinging to pointless rituals and mutual hostility.

The leveling mysticism implicit in this outlook appeals to the anxious egalitarianism of our times. And Spinoza's denial of free will, though it undermines his ethics (and ours), is in keeping with our loss of faith in personal agency. As a bonus, his metaphysics equitably grants immortality to all by virtue of our oneness with the eternal. Moderns in search of tranquility (and inclined to Buddhism) will find much to like here, though one doubts that there are many Spinozans in foxholes.

Having been under fire himself, however metaphorically, Mr. Buruma in this book fires back, noting that even scientists can get in trouble nowadays if their findings contradict social-justice orthodoxy. "Freedom of thought," he asserts, "is under threat from secular theologies, which insist, much like the church once did, on ideological conformity. There is no room for reasoned argument when views that don't conform to strict moral codes are regarded not just as untrue, but as sinful."

Mr. Akst writes the Journal's news quiz.

OPINION

REVIEW & OUTLOOK

The Story Behind Biden's Trade Failure

hen the World Trade Organization meets this month in Abu Dhabi, will anyone from the Biden Administra-

tion stand up for U.S. economic interests? It's a fair question now that Federal **Trade Commission Chair Lina** Khan and leftwing groups are hijacking U.S. trade policy.

U.S. Trade Representative

Katherine Tai this month explained the Administration's new anti-trade agenda at a conference on antitrust regulation in Brussels. She said previous Administrations were wrong to promote trade policies that would aid U.S. businesses and consumers by making markets more efficient.

"If we're only pursuing policies to benefit people as consumers, and those policies are actually impoverishing those people as workers, the entire system doesn't work," she lamented. No longer does Washington aim to lower trade barriers and expand American access to foreign markets. It wants trade share and production regulated by governments.

* Ms. Tai last autumn withdrew support for digital trade principles being negotiated at the WTO that would protect cross-border data flows and source code and bar discrimination against U.S. companies. Ms. Tai also shelved digital trade protections in negotiations over the Indo-Pacific Economic Framework trade deal.

Her stated reason? "To provide enough policy space" for debates over tech regulation to unfold in the U.S. That echoed a memo Lori Wallach, director of Rethink Trade, sent to Ms. Tai on Jan. 19, 2023. Rethink Trade is an arm of the leftwing American Economic Liberties Project, which has led the revival of the anti-consumer antitrust movement.

"Officials negotiating the Indo-Pacific Economic Framework (IPEF) and other pacts must not set binding proscriptive rules that could conflict with domestic policies now being created and thus must seek terms that maximize domestic policy space," Ms. Wallach wrote.

The U.S. Chamber of Commerce obtained correspondence between USTR and outside groups via a Freedom of Information Act request. The emails show that USTR officials have regularly consulted with Rethink Trade, the Open Markets Institute, and Public Citizen about the Biden digital trade agenda.

Ms. Wallach criticized the U.S.-Mexico-Canada trade agreement for barring foreign governments from requiring that data be stored on local servers. She also took issue with prohibiting governments from mandating disclosure of source code and algorithms. Authoritarian regimes including China have sought to do both.

Emails show how Lina Khan and the left coopted Katherine Tai.

In her view, such digital trade provisions conflict with President Biden's antitrust agenda and efforts to regulate artificial intelligence. Forbid-

ding restrictions on cross-bor-

der data flows, she wrote, would also enable "digital offshoring" of call center and back-office work.

Not really. The purpose is to protect intellectual property and make digital data flows more efficient. This benefits small businesses in industries such as auto-making, aviation, accounting, medical diagnostics, healthcare and agriculture. More than half of U.S. service exports in 2022 involved digital trade.

Businesses that use the cloud to store and transmit data don't want to rent space on servers in each country where they have customers. They also don't want to hand over their code to foreign governments, which could hand it to a domestic competitor.

Ms. Tai's senior adviser Elizabeth Baltzan explained USTR's trade illogic last winter in a speech at the Wilson Center: "The focus on 'efficiency'—which is really a euphemism for the lowest possible cost—is precisely what facilitates the kind of arbitrage that puts downward pressure on labor and environmental regulation and enforcement." Just what the world needs: more inefficiency.

Ms. Baltzan forwarded her remarks to an individual at the Open Markets Institute whose name was redacted. Ms. Baltzan once worked at the Open Markets Institute, which Federal Trade Commission Chair Lina Khan helped launch. And who do you suppose was also lobbying USTR against digital trade protection?

The House Oversight Committee last autumn obtained a partly redacted March 22, 2023, letter from Ms. Khan and Justice Department antitrust chief Jonathan Kanter. "While we appreciyour partnership in advancing the ate Administration's agenda with respect to competition policy, we believe we can and should do more to ensure our agencies execute on that vision," they wrote. "We plan to have senior staff in both antitrust agencies participate in all future IPEF negotiating sessions.'

Ms. Khan and her sidekicks torpedoed freer digital trade because they want to make it easier for foreign governments to impose their anti-trade agenda on U.S. businesses. Since they can't pass their agenda in Congress, they are leaning on foreign governments to do it for them.

A Vote for President Harris

ice President Kamala Harris is reassuring everyone that she's up to the job of succeeding her boss if the moment ar-

rives, and the timing is no accident. The evident mental decline of the 81-year-old President Biden means that a vote for Mr. Biden this year is also really a vote for President Harris sometime in a second Biden term.

rity to Mr. Biden because so many Democrats believe she would be a disaster as their presidential nominee if Mr. Biden chose not to run.

The Vice President wants you to know she's ready to be President.

But that's a false sense of political security.

For one thing, Democrats wouldn't have to nominate Ms. Harris if Mr. Biden stood down and the nomination were decided at the Democratic convention in August. Other candidates would run, and their relative appeal would be tested. Our guess is that Ms. Harris's polling would be bad enough that Democratic pros would rally behind someone else, despite the identity-politics complications of opposing a minority woman. Democrats are bloodier-minded about power than are GOP primary voters. Democrats also won't be able to escape the problem of Ms. Harris even if Mr. Biden stays in the race. Republicans are sure to make Ms. Harris a central issue, and they should because chances are high that Mr. Biden wouldn't serve out his term through age 86. That might scare more swing voters even than Mr. Biden's mental frailty or Donald Trump's daily diatribes. It's another good reason for Democrats to rethink their entire ticket.

LETTERS TO THE EDITOR

'The White House Can't Handle the Truth'

Regarding your editorial "Biden's Doddering Document Defense" (Feb. 9): I enjoy reading the media's attempt to differentiate President Biden's classified documents case from President Trump's. Though both took classified documents after their time in office, the press is quick to point out that Mr. Biden and his team cooperated with the National Archives and returned the documents immediately on their discovery.

By all accounts, it seems he was cooperative and immediately turned over the documents-more than four years after the documents were initially retained by him, after having shared the information contained in the documents with third parties, all while being aware of their existence and classified nature.

It isn't hard to imagine why so many Americans are convinced our Justice Department follows separate rulebooks depending on the subject of their investigations.

ROBERT CARSON Jersey City, N.J.

Special counsel Robert Hur's report confirms what most of us have witnessed regarding the president's cognitive decline. In February 2023, after Mr. Biden's annual physical exam, his doctor gave him a clean bill of health

except for minor gait and neuropathy issues. The records released, however, notably lacked a detailed neurological exam and brain-imaging reports, even though in 1988 Mr. Biden had two surgeries to clip brain aneurysms. Any new evaluations must include detailed neurologic exams to properly assess Mr. Biden's cognitive impairments before the voters go to the polls this fall. ELIZABETH KAMENAR, M.D. Fairlawn, Ohio

If we are to believe Mr. Biden that his memory is fine and he is a vigorous elderly man, doesn't that directly contradict the reasons that the Justice Department wouldn't charge him, even if he were out of office? The president should demand to have his day in court after he leaves office. MARK KOHN

McLean, Va.

Special counsel Robert Hur has pulled a Jim Comey. He has handed Donald Trump a second term. **PATRICK MORRIS** Atlanta

Mr. Biden saying, "My memory is fine" reminds me of President Richard Nixon saying, "I'm not a crook." KENNETH R. OPPENHEIMER Longmont, Colo.

Iran intends these attacks on U.S.

forces to achieve concrete objectives

it has pursued for years. An end to

the war in the Gaza Strip could momentarily stop attacks, but it won't

stop Iran's determination to achieve

its stated goals, by force if necessary

crises to advance its objectives by

re-establish deterrence with Iran,

separate and apart from Gaza. The

U.S. can't afford merely to degrade

the capabilities of Iran's proxies and

partners temporarily, to rely on send-

ing signals to Tehran or to ignore this

decades-old issue for short-term po-

litical expediency. Above all, the Bi-

den administration must not fool it-

self into believing that a Gaza cease-

American Enterprise Institute

fire will end Iranian attacks.

again attacking U.S. forces in the re-

gion. The Biden administration must

Iran will generate and use future

Cease-Fire Won't Bring Peace to the Mideast

Regarding "A Cease-Fire Would Outpace Mideast Strikes" (World News, Feb. 5): Just as an American surrender after Pearl Harbor might have ended the shooting but not the larger issue, a cease-fire in Gaza wouldn't halt the region's underlying problem that led to U.S. strikes: Iran's 20-year advance. Rather, a cease-fire would accelerate that advance.

Iran and its surrogates have long been posing this choice to the U.S. and its partners: "Stop opposing us, and you can have calm for a bit. The United Nations will stop complaining and we will infiltrate deeper into yet another Arab territory." That's how, since 2003, Iran through its proxies has gained control over Yemen, Lebanon, Iraq and Gaza, and is embedding deeper in Syria. Israel's Gaza operation and U.S. strikes are defending the regional order, not toppling it. JAMES F. JEFFREY

Alexandria, Va.

Children's Books and Two Kinds of Censorship

Jonah Winter's "Cancel Culture Dominates Children's Literature" (oped, Feb. 6) is a warning to us all, but particularly to progressives. After being canceled and told he wasn't the right identity, Mr. Winter writes. "It is mind-blowing that this happened to me," because he had fought for all the right causes. DEI thrives on divihad the courage to write about it. Where he fails is in missing the difference between what he terms "right wing" and "left wing" activists. His right-wing activists are what I would call concerned parents. They want some books removed from school libraries solely based on whether the content is age-appropriate.

"I am ready to serve. There's no question about that," Ms. Harris told the Wall Street Journal in an interview last week, before the release of Robert Hur's report highlighting Mr. Biden's failing memory. Everyone who sees her on the job, Ms. Harris said, "walks away fully aware of my capacity to lead."

Readers no doubt have their own view of Ms. Harris's capacity. She hasn't demonstrated it much as Vice President, notably in her assigned task of securing the border. Her main contribution to that debate was to blame poverty and lawlessness in Central America, though those have long existed. Her main job in the last 18 months or so has been as Mr. Biden's emissary to the Democratic left on voting rights, abortion rights, and more.

Ms. Harris has also provided political secu-

Georgia Rethinks Easy Bail

The state reverses

policies that put suspects

back on the street.

in criminal-justice reform, and better late than never. Georgia is the latest to

reverse a soft-on-crime policy by restoring cash bail for dozens of crimes, after dropping the requirement helped stoke a crime wave.

The Georgia General Assembly passed a bill this

month to mandate cash bail for 30 crimes, including certain types of domestic violence, rioting and drug dealing. The change limits the power of judges to return arrested suspects to the streets without a pretrial deposit. The bill awaits a signature from GOP Gov. Brian Kemp, who began an anticrime campaign last year by tightening sentences for gang-related offenses.

The new bail law is a quick reversal for Atlanta lawmakers, who in 2018 granted judges the power to release people arrested for most misdemeanors. Dispensing with bail was part of a package of reforms enacted under former GOP Gov. Nathan Deal, which also included tripling the threshold for felony theft. The GOP-controlled Legislature whooped these reforms through amid the relatively low-crime 2010s.

By 2019 Atlanta police were raising the alarm about the number of crimes committed by defendants out on bail, and Judge Robert McBur-

T tates are rethinking failed experiments ney described a "revolving door" of offenders. Atlanta convened its Repeat Offender Commission of law-enforcement officials to report on

how to curb the trend, only to see crime surge along with the rest of the nation after the summer 2020 riots.

The new law would also restrict the charitable bail funds that raise money to post on

defendants' behalf. The funds prevent accused criminals from having skin in the game. The Bail Project has helped release more than 1,500 people in Georgia. Under the new restrictions, funds would have to register as bondsmen to bail out more than three people in a year.

Reasserting the importance of bail has outraged progressives, who in recent years have made a civil-rights cause out of freeing defendants with no strings attached. The American Civil Liberties Union complained in a statement that any bail requirement treats poor people unequally, and it threatened to sue if the bill becomes law. That critique overlooks that the new law would still let judges set bail at a minimal level for needy defendants.

The movement to eliminate bail was always misguided and has jeopardized public safety in many big cities. Let's hope more states and cities follow Georgia's lead.

sion, not diversity, and it will turn on its own. It is a tragedy that a distinguished author like Mr. Winter is targeted. We are all forewarned.

Cave Creek, Ariz.

Mr. Winter took the words right out of my mouth. As a writer, I applaud his defense of our freedom to write outside our own experiences. As a volunteer at my local library, I have seen books with certain ideologies hidden in hard-to-reach places to prevent people from checking them out. I applaud that Mr. Winter sees all book bans for what they are. Censorship is censorship, no matter who's pulling the books from the shelves.

BRIGHAM LARSON Gilbert, Ariz.

Two cheers for Mr. Winter's op-ed. He has experienced the pernicious effects of the illiberal online mobs and

GOP Strategy on the Border

Your description of how Republicans let the border bill die ("The Self-Sabotaging GOP," Review & Outlook, Feb. 8) reminds me of how they reacted to the Dobbs ruling. After railing against Roe v. Wade for decades. Republicans couldn't form a coherent abortion policy without it, and voters took note. Now, Republican purists defeat a border bill because it isn't perfect. No wonder voters conclude this crowd can't be trusted to govern. TIM KELLY Naples, Fla.

A ship captain realizes he has three holes in the hull and his vessel is sinking. He has the ability to plug all three holes and stop the vessel from sinking, but he directs his crew to seal only two of the holes to keep the vessel from sinking as fast.

TOM HAMILTON Scottsdale, Ariz.

Letters intended for publication should be emailed to wsj.ltrs@wsj.com. Please include your city, state and telephone number. All letters are subject to editing, and unpublished letters cannot be acknowledged.

This group is in no way "eerily similar" to the cancel-culture mobs. The former cares about content, the latter only about immutable charac-ROBERT PORTER teristics. Needless to say, one can argue content, not so immutable characteristics.

> **KEVIN CONNORS** Easton, Md.

BRIAN CARTER

Washington

Caution on Confronting Iran

Walter Russell Mead makes use of the movie "Master and Commander" as well as J.R.R. Tolkien's "The Lord of the Rings" to urge President Biden to take stronger military measures against Iran ("Make Iran Fear America Again," Global View. Feb. 6). He states, "Until the president realizes he needs to gain the weather gage in the contest with Iran, the awakening process is only half complete."

I would suggest that the president consider a cautionary warning from "One Thousand and One Nights," a collection of folk tales that came to include "Aladdin and his Magic Lamp." Once the genie is let out of the bottle, it can't be put back in. JOHN A. VITERITTI

Laurel, N.Y.

Pepper ... And Salt

THE WALL STREET JOURNAL



"I've done the numbers and we'll be richer if we stay single, employed, healthy, childless, living in the same house."

THE WALL STREET JOURNAL.

OPINION

Climateers Neuter an Energy Watchdog

By Robert McNally

he U.S. and other oil-importing countries established the International Energy Agency in 1974, a vear after the disruptions of the Arab oil embargo. The IEA's founders intended to create a multinational organization that would bolster energy security by providing authoritative data and analysis; scrutinizing energy markets, policies and geopolitics; and orchestrating responses to emergencies. But today the IEA looks more like a climate-obsessed nongovernmental organization. As IEA members gather this week in Paris, they should consider several steps to restore the agency's reputation and bolster energy security.

The International Energy Agency once provided solid information. Its reports can no longer be trusted.

For most of the past five decades, the IEA fulfilled its watchdog duties. It became the gold standard for timely data, impartial analysis and forecasts devoid of political bias. The agency navigated energy crises, providing data and policy coordination during the two Gulf Wars, the 2019 Iranian attack on Saudi Arabia's Abqaiq oil facility, and various natural disasters affecting energy supply and basic energy trends.

Unfortunately, in recent years, the IEA has succumbed to politicization and strayed from its security mission. In 2020 the IEA bowed to enormous pressure from climate activists and ceased publication of oil and gas demand forecasts that didn't show demand for those fuels would soon peak because of imaginary future climate policies. Green groups had been angry over IEA baseline forecasts showing what the activists regarded as too much oil and gas demand. This was because these baseline forecasts assumed only the laws currently on the books didn't engage in conjecture and about future green policies. As a result, IEA's influential demand forecasts now reflect wishful thinking about the timing and cost of a peak in oil and gas consumption.

IEA's capitulation to political pressure transcends mere technical debates among energy-forecasting experts. Bullying the world's respected energy authority to mislead the world into thinking that oil and gas demand will soon peak might align with the preferences of certain governments and activists. But the distortion and politicization of the IEA's once-respected forecasts pose significant risks.

Skewing forecasts to signal a near-term peak in fossil-fuel demand perpetuates the myth that there's no need for further investment in new oil and gas fields. The IEA has announced that under its imaginary



The IEA's Fatih Birol listens as John Kerry speaks at COP28 in Dubai.

scenario, in which the world marches toward "net zero" emissions, new investments in oil and gas won't be required—and therefore none will be permitted. The media and activists have gleefully interpreted the IEA's observation as a plea by the world's energy authority to ban new oil and gas investment, with little clarifying pushback from the IEA. In the past few weeks, the Biden administration has jumped on the IEA's forecast for a near-term peak in natural-gas demand, using it as a key rationale for halting the processing of applications for new liquefied natural gas projects.

Basing decisions to limit or prohibit investments in oil and gas on official forecasts influenced by political agendas undermines energy security and borders on energy selfsabotage. Fossil fuels lifted humanity from millennia of squalor, darkness and immobility. For decades fossil fuels have accounted for 80% of global energy consumption. While renewables are growing strongly from a small base, oil and gas will continue to power modern society. By encouraging calls to ban oil and gas supply, an agency established to protect consumers against painful energy crises is helping to ensure the next one takes place.

The IEA's cave-in to zealous green censors presents another significant risk: Without unbiased, policy-neutral baseline forecasts, elected officials can't evaluate the

trade-offs, costs and benefits of energy and climate proposals. Pulling the wool over officials' eyes is especially dangerous as policymakers propose radical and potentially exorbitant climate measures. President Biden wants to ban natural gas and coal, which account for 60% of the nation's power generation, in all electric plants by 2035. That's the same year some states plan to outlaw the sale of new gasoline-powered vehicles.

Tuesday, February 13, 2024 | A15

The world has enough climate NGOs. What it needs in a time of energy-roiling conflicts in Europe and the Middle East is an impartial and respected energy security agency. The U.S. and other IEA members should urge the agency to resume producing unbiased, policy-neutral forecasts. The IEA should also clarify that it opposes any disastrous halt in new oil and gas supply. And it should follow the example of the U.S. Energy Information Administration and make all taxpayer-financed IEA data, assumptions, and methodologies available to the public.

The world's energy-security watchdog has gone missing. With energy risks and challenges aplenty, all IEA members must restore the agency's credibility and walk it back to its vital security mission.

Mr. McNally is an energy consultant and author of "Crude Volatility: The History and the Future of Boom-Bust Oil Prices." He served as a special assistant to the president on the National Economic Council, 2001-03.

'My Memory Is Fine': Another Unforgettable Denial of Reality



am not a crook." "There is no Soviet domination of Eastern Europe." "I did not have sexual relations with that woman."

A president denying reality is nothing new. Sometimes it's a selfprotective lie. Sometimes it's a mangled emanation from the brain of a tired leader. Sometimes it's a contorted verbal formula to convince the rest of us that our perception of obvious truths is somehow false. It rarely works. On each of these occasions, the incumbent president to convince anyone, and in failed each case the political plight that prompted the denial in the first place helped ensure that his party lost the next presidential election.

"My memory is fine" looks set to join these presidential protestations as verbal monuments to futility. The intensity of the denials by the White House and its allies of last week's devastatingly succinct description of the president as a "well-meaning, elderly man with a poor memory " by special counsel Robert Hur is proof that they know it's true.

The surest testimony to the accuracy of Mr. Hur's assessment is that they reserved their greatest ire not for the description itself, but for his temerity in writing it. Bob Bauer, the president's personal lawyer, told CBS on Sunday that the special counsel's 388-page report was a "really shabby work product and completely out of bounds for a prosecutor."

Mr. Biden joins the long list of presidents or presidential candidates flayed by a federally authorized criminal investigator. Richard Nixon probably deserved it; opinions will differ about whether Ronald Reagan, George H.W. Bush, Bill Clinton, George W. Bush, Hillary Clinton, Donald Trump and Mr. Biden did. But whatever your politics, you might wonder whether this favored political trick has outlived its utility.

For all the talk of the "weap onization of justice" we hear of late, this has been a reality of our politics now for decades—a ruse whereby we give a patina of neutrality to a process that is inevitably political. Each side likes to pretend

its special counsel or other investigator is Caesar's wife. Each investigator turns out to be merely another little Caesar. In the ultimate irony, even when they apparently find no case for prosecution, as James Comey did with Mrs. Clinton, Robert Mueller with Mr. Trump, or Mr. Hur with Mr. Biden, they still find a way to inflict potentially ruinous damage.

Biden aides' fury with special counsel Robert Hur proves that they know his observations hit the mark.

But for political purposes, whether Mr. Hur took liberties with his brief by waxing about Mr. Biden's mental faculties is immaterial. The president's handlers make clear by their behavior that they know it to be true as well as the public does.

Mr. Biden has held fewer press conferences and given fewer interviews than any president since Reagan. For the second year in a row he skipped the traditional Super Bowl interview, usually a soft pass tossed this way so he can spike the ball in the end zone in front of more than 100 million Americans.

The leader of the free world is a fragile ornament, wrapped in cotton wool, protected by aides from falls and gaffes, sheltered by staff (and in Mr. Biden's case by much of the media) from accountability, gently cocooned from the risk of doing or saying anything he can't control.

This amounts to a fraud on the American public. But it's an inescapable feature of reality denial that once you've started, you can't stop. Mr. Biden may not be able to remember names of foreign leaders dead or alive or place important countries on the right continent, but, like everyone who has ever run for the office, he still thinks he's the right man for the job. "The only known cure for presidential ambition is embalming fluid," the late Sen. John McCain used to say. It is a disturbing truth that we are closer than we have ever been to actually testing that proposition.

Then there is his vice-presidential problem. Does anyone doubt that if the president had a second-in-command who inspired confidence within his own party, there would now be a loud chorus of calls from Democrats urging Mr. Biden to stand aside?

What will they do even if he does step away? It's already too late for a genuine primary contest. Ambitious would-be successors might relish the prospect of an open convention, but the risks of throwing open the contest to a fractious party, in Chicago of all places, must make serious Democrats blanch.

And who could be the Democrats' savior? If Kamala Harris is unfit, who is fit? Does the current state of California inspire you so much that you think its governor deserves immediate translation to the White House? Polling offers some indication that Govs. Gretchen Whitmer of Michigan and Josh Shapiro of Pennsylvania might be popular. But is that a risk the party wants to take? It would be a high-wire act to drop a presidential nominee on the voting public 11 weeks before Election Day. Democrats would be asking many Americans to choose someone nominated two months before they vote.

No, the reality denial will have to continue for another nine months. And then, four more years.

Robert Hur's Report Is the Work of a Consummate Professional

By John Sciortino

resident Biden's defenders have called special counsel Robert Hur's report a partisan hit job. Mr. Hur wrote that he wouldn't bring charges for improper retention of classified information, in part because "Mr. Biden would likely present himself to a jury, as he did during our interview of him. as a sympathetic, well-meaning, elderly man with a poor memory.'

President Obama's former chief of staff Jim Messina characterized Mr. Hur as "a lifelong Republican and creature of DC" who "didn't have a case against Biden, but he knew exactly how his swipes could hurt Biden politically." MSNBC's Joe Scarborough opined that Mr. Hur "couldn't indict Biden legally, so he tried to indict Biden politically."

But the report is no hit job. To the contrary, its contents—including the parts documenting Mr. Biden's memory lapses—were necessary and appropriate given the Justice Department's rules, with which special counsels and all other federal prosecutors must comply. This policy is in the Justice Manual, formerly known as the United

States Attorneys' Manual. Unlike state bar rules, under the Justice Manual probable cause to be-

lieve that the would-be defendant committed the crime isn't enough to bring charges. Section 9-27.220 adds the requirement that the prosecutor determine that "the admissible evidence will probably be sufficient to

Justice Department rules require prosecutors to take stock of whether they can convince a jury of guilt.

obtain and sustain a conviction." In other words. the Justice Manual insists on an analysis of not only whether the person is factually guilty of a crime, but also whether a jury is likely to convict at a trial in which the burden of proof is beyond reasonable doubt, the strictest standard in American law.

In my career as an assistant U.S. attorney in two federal jurisdictions, the question of whether admissible evidence would be sufficient to obtain and sustain a conviction was always a

Robert Thomson

Almar Latour

Chief Executive Officer and Publisher

Mae M. Cheng, EVP. General Manager, Leadership,

David Cho, Barron's Editor in Chief; Jason P. Conti, General Counsel, Chief Compliance Officer;

Dianne DeSevo, Chief People Officer; Jared DiPalma,

Daniel Bernard, Chief Experience Officer;

Chief Financial Officer; Frank Filippo, Chief

Transformation Officer; Artem Fishman, Chief

Technology Officer: David Martin. Chief Revenue

Officer, Business Intelligence; Dan Shar, EVP, General Manager, Wealth & Investing; Ashok Sinha,

SVP. Head of Communications: Josh Stinchcomb.

EDITORIAL AND CORPORATE HEADQUARTERS

1211 Avenue of the Americas, New York, N.Y., 10036

EVP & Chief Revenue Officer, WSJ / Barron's

Group; Sherry Weiss, Chief Marketing Officer

DOW JONES MANAGEMENT:

Telephone 1-800-DOWJONES

threshold that every proposed indictment rightly had to get past. Later, when I worked in the Justice Department's Office of Professional Responsibility-the internal-affairs office for federal prosecutorial misconduct-I saw at least two cases in which a federal prosecutor was investigated and disciplined for failure to take section 9-27.220 seriously enough when bringing charges.

Mr. Biden's advanced age, memory impairment and general mental befuddlement were also relevant to the question of whether he committed the crime of unauthorized retention of national-defense information. Proving that charge requires proof beyond a reasonable doubt of the defendant's mental state-that he actually knew and recalled that some documents he possessed were classified. then willfully retained them.

Other parts of the report are also inconsistent with any partisanship. Even after properly noting that "it is not our role to assess the criminal charges pending against Mr. Trump," the report has a lengthy paragraph listing how the conduct for which Donald Trump is charged—including allegedly refusing to turn over the classified documents at issue when requested, and obstruction of justice—was significantly worse than what Mr. Biden had done. The report also expressly weighed in its nonprosecution recommendation President Biden's "nearly fifty years" of public service as a senator, vice president and now president.

When Attorney General Merrick Garland appointed the special counsel in January 2023, he noted Mr. Hur's "long and distinguished career as a prosecutor" and said the selection would "underscore for the public the Department's commitment to both independence and accountability in particularly sensitive matters, and to making decisions indisputably guided only by the facts and the law." There doesn't seem to have been any hint of improper partisanship in Mr. Hur's career. In 2017 the Senate unanimously confirmed him to succeed the similarly respected Rod Rosenstein as U.S. attorney for Maryland. In just over a year, Mr. Hur and his team produced a report that appears to be exhaustively researched, objective, and analytically sound, and in which the attorney general and the public can have confidence. His findings aren't partisan, but the attacks on him are.

Mr. Sciortino is a lawyer practicing in Washington. He served as an attorney in the Justice Department's Office of Professional Responsibility (2011-20) and an assistant U.S. attorney in Jacksonville, Fla., and Fresno, Calif. (1998-2008).

Notable ヴ Quotable: 'I Will . . . Destroy You'

Sen. James Lankford (R., Okla.) in a floor speech Feb. 7. The Senate subsequently voted not to bring Mr. Lankford's border-security package to the floor:

I've listened to a lot of my colleagues in the last several days, as well I should, and I've listened for months. Some people legitimately want more time to read the bill. I tell you, it's 370 pages. It's incredibly technical and I've had—several colleagues said, "I've started reading it, and it makes my head hurt to read it." Because immigration law is very complicated. So they're going through it and they've said, "Hey, I'm interested in supporting this. I just need more time." Some of those folks are folks are going to vote "no" today because they legitimately just need more time. I completely understand that.

There are some folks that are vot-

ing "no" today because they have policy differences on the bill. We have asylum officers that are empowered to make decisions; they want immigration judges to make it. OK, well, that's a policy difference on it. Some folks don't like that we have visas that are in this, that increases legal immigration-not illegal, legal immigration—in the country. There are some folks that don't want any immigration of any type. Well, fine, we can have that policy difference. I don't mind legal immigration. I just don't want illegal immigration. Some of them may have policy differences.

Some of them have been very clear with me, they have political differences with the bill. They say it's the wrong time to solve the problem or let the presidential election solve this problem. In fact, I had a popular commentator, four weeks ago, that I talked to that told me flat out, before they knew any of the contents of the bill-any of the content, nothing was out at that point—that told me flat out, "If you try to move a bill that solves the border crisis during this presidential year, I will do whatever I can to destroy you, because I do not want you to solve this during the presidential election." By the way, they have been faithful to their promise and have done everything they can to destroy me in the past several weeks.

I've had a few folks that have said, "If I can't get everything, I want nothing." I don't find most Americans are that way just in their day-to-day life. . . . What I hear from most Oklahomans is, "Do something. Don't just sit there, do something. Make progress, but don't allow this to keep going. Stop it where you can." . . . Our asylum law is weak. Everyone knows it.

Lachlan Murdoch

Rupert Murdoch Chairman Emeritus, News Corp

> Emma Tucker Editor in Chie

Liz Harris, Managing Editor Charles Forelle, Deputy Editor in Chief Elena Cherney, News; David Crow, Executive Editor, Chip Cummins, Newswires; Andrew Dowell, Asia; Taneth Evans, Associate Editor; Brent Jones, Culture, Training & Outreach; Alex Martin, Print & Writing; Michael W. Miller, Features & Weekend, Emma Moody, Standards; Prabha Natarajan Professional Products; Bruce Orwall, Enterprise; Philana Patterson, Audio; Michael Siconolfi, Investigations; Amanda Wills, Video

Paul A. Gigot Editor of the Editorial Page Gerard Baker, Editor at Large

DOW JONES News Corp

Executive Chairman, News Corp Chief Executive Officer, News Corp

THE WALL STREET JOURNAL.

PUBLISHED SINCE 1889 BY DOW JONES & COMPANY

WORLD NEWS

Zelensky's Move Ties Him to Battlefield

Decision to replace Ukraine's top general comes as army struggles to win

BY ISABEL COLES AND OKSANA PRYOZHOK

KYIV, Ukraine—Ukrainian President Volodymyr Zelensky's decision to replace his top general last week was arguably his most consequential choice since opting to stay in Kyiv rather than flee in the early days of Russia's 2022 invasion.

After weeks of speculation, Zelensky dismissed Gen. Valeriy Zaluzhniy as commander in chief of the armed forces in the most significant shake-up of the country's leadership in nearly two years of fighting.

The move is aimed at rebooting the country's war effort, Zelensky said, as Ukrainian forces struggle to hold the line against Russia. But replacing a figure as popular as Zaluzhniy with Col. Gen. Oleksandr Syrskiy, who is seen as closer to the president, will bind Zelensky more tightly to battlefield decisions, making him more accountable for any failure, analysts said.

"Zelensky took responsibility for everything now-both the political and military side," said independent Ukrainian political analyst Mykola Davydiuk.

Earlier this month, Zelensky named a former deputy defense minister to succeed Syrskiy as commander of Ukraine's ground forces after making five senior military appointments to fill out his new team.

It is a fraught moment for the actor-turned-politician who rallied the nation to resist



Ukrainian President Volodymyr Zelensky, front right, visited an air-defense training center earlier this month.

Russia's onslaught, winning lines, Ukrainian forces are facplaudits and billions of dollars ing acute shortages of ammuniin aid from the West. After tion as Congress stalls on a \$60 successfully fending off Rusbillion aid package, and Russia sia's initial attempt to take is taking advantage to inch for-Kyiv and reversing some of ward in a handful of places. Moscow's gains, Zelensky and

On the streets of Kyiv, some received the move to oust Zaluzhniy with dismay. Olha Venediktova, 36 years old, de-scribed it as "the worst decision" to be taken by Ukraine's leadership. A small group of people gathered in Kyiv's Independence Square on Friday to protest Zelensky's decision, chanting for his ouster.

While some soldiers were disappointed, they said the change wouldn't alter the battlefield situation. A 31-year-old sergeant said he had felt shock and anger at the removal of Zaluzhniy, whom he cited as a reason behind his decision to join the armed forces.

On the front line, some soldiers were sanguine. "What exactly will change for me from now having a different commander in chief? Abso-lutely nothing," said Maksym

Skubenko from the 5th Separate Assault Brigade. "I see where the enemy is. I know what to do with him."

Zaluzhniy's dismissal came after months of speculation over tensions between Zelensky and Zaluzhniy, who enjoys popularity among the military and the wider public.

Friction grew as political imperatives increasingly clashed with the realities of the war. While Zelensky sought to remain upbeat, Zaluzhniy painted a more somber

picture of Ukraine's prospects. In an essay for the Economist after Ukraine's failed counteroffensive last year, Zaluzhniy described the war as a stalemate, and said a major upgrade to the country's military capabilities would be needed to make further gains.

THE WALL STREET JOURNAL.

Zelensky publicly rebuked him for that assessment and questioned his call to mobilize hundreds of thousands more troops-a move that would be politically unpopular. Zaluzhniy hit back in a commentary for CNN, saying it is the government's responsibility to mobilize people.

But Zelensky's tone shifted notably on Thursday as he announced the dismissal in a video address, saying urgent changes were needed to overhaul the military.

Many of the problems he cited, including the lack of Western aid and manpower, can't be solved by the commander in chief. But the appointment of Syrskiy may help result in a more effective working relationship.

Mykhailo Podolyak, an adviser to Zelensky, said change was necessary to prevent a stalemate on the front that would negatively affect the public mood. The decision to remove Zaluzhniy was driven by the need to review tactics that failed to achieve a breakthrough last year, he said.

"In a country at war, the president needs to be lashed up to the top military com-mander," said Charles Kupchan, a senior fellow at the Council on Foreign Relations, a Washington, D.C.-based think tank. "From what we gathered there wasn't a lot of face time between Zelensky and Zaluzhniy."

U.S., China Jostle Over Africa Bases

BY MICHAEL M. PHILLIPS

In August, Ali Bongo, thenpresident of the Central African nation of Gabon, made a startling revelation to a top White House aide: During a meeting at his presidential palace, Bongo admitted he had secretly promised Chinese leader Xi Jinping that Beijing could station military forces on Gabon's Atlantic Ocean coast.

Alarmed, U.S. principal deputy national security adviser Jon Finer urged Bongo to retract the offer, according to an American national security official. The U.S. considers the Atlantic its strategic front vard and sees a permanent Chinese military presence there as a threat to American security.



U.S. envoys regrouped after a military coup in Libreville, Gabon, last summer to press new authorities to rebuff China.

the government's military plans tently assured us that they will

operating in Somalia.

The August military coup in Gabon has triggered U.S. laws that restrict security assistance to military regimes, lim-iting American diplomats' ability to supplement sticks with carrots.

The palace uprising took place just hours after election authorities announced that Bongo, whose family had run Gabon since 1967, had won a third term in office. Gen. Brice Oligui Nguema, head of the powerful Republican Guard, was named transitional president by rebellious officers who declared the election void. Bongo was put under house arrest. American diplomats had to regroup to persuade the new Gabonese authorities to rebuff Chinese approaches. Finer met with Oligui on the sidelines of the United Nations General Assembly in September. The National Security Council's top Africa hand, Judd Devermont, and Deputy Assistant Secretary of State Melanie Higgins visited Gabon the following month.

Iranian-Linked Cargo Jet Is Seized by Washington

By Ryan Dubé

The U.S. seized a Venezuelan-owned cargo jet with ties to Iran's Islamic Revolutionary Corps that was Guard grounded in Argentina after its arrival two years ago prompted an investigation into possible terrorism ties, said Biden administration officials.

The Boeing 747, owned by Venezuelan state airline Emtrasur, arrived in Florida on Monday, the Justice Department said. The plane had been sold to Emtrasur by Iran's Mahan Air. a transaction that the Justice Department said violated U.S. sanctions levied against the private Iranian carrier. Mahan has been blacklisted by the U.S. Treasury for alleged arms trafficking. "Mahan Air, known to ferry weapons and fighters for the Islamic Revolutionary Guard Corps and Hezbollah, violated our export restrictions by selling this airplane to a Venezue-lan cargo airline," Matthew Axelrod, the U.S. assistant secretary of export enforcement, said. "Now, it's property of the United States government." The U.S. designates both the Iranian guards and the Lebanese militant group as terrorist organizations.

forceful, direct and proportional response to this attack," the ministry said.

The plane was grounded in June 2022 at the Ezeiza International Airport outside Buenos Aires after neighboring Uruguay denied the crew's request to stop over for refueling. The crew said it was transporting auto parts from Mexico. However, some opposition politicians in Argentina said that was a cover for an intelligence operation in their country. The U.S. issued a seizure warrant for the aircraft shortly after it

"Any time the Chinese start nosing around a coastal African country, we get anxious," a senior U.S. official said.

The charged exchange between Bongo and Finer in Libreville. Gabon's capital. was just one skirmish in the greatpower maneuvering between the U.S. and China in Africa. China is conducting a backroom campaign to secure a naval base on the continent's western shores, American officials say. And the U.S. has been running a parallel effort to persuade African leaders to denv the People's Liberation Army Navy a port in Atlantic waters.

Beijing didn't reply to a request for comment. The Foreign Ministry said it was unaware of

on Africa's Atlantic coast. Within weeks of his meet-

Ukraine's other wartime lead-

ers had a tougher time in 2023.

Russian defenses in a costly

counteroffensive last summer

increased pressure on Zelensky

as deliveries of military equip-

ment from Western allies be-

gan to falter. Along the front

The failure to break through

ing with Finer, Bongo was overthrown by his own presidential guard, and the U.S. was forced to start again, trying to persuade the new Gabonese junta leader to shun Chinese overtures.

It is a battle U.S. officials say they are winning. So far, no African nation with an Atlantic coastline has signed a deal with China, U.S. officials say.

Next door, in Equatorial Guinea, where U.S. officials previously flagged Chinese efforts to open a base, Washington has seen no signs of military construction at a Chinese-built, deep-water commercial port in the city of Bata, said the national security official.

Authorities in Equatorial Guinea, a repressive, familyrun oil state, have "consis-

not have the P.R.C. construct a base," the official said.

Chinese navy ships freely transit international waters. And Chinese companies have built roughly 100 commercial ports in Africa since 2000, from Mauritania in the far west to Kenya on the Indian Ocean, according to Beijing.

Only one African port, however, serves as a permanent base for Chinese ships and troops: The P.L.A.'s seven-yearold facility in Djibouti, which overlooks the strategic Red Sea where the U.S. and its allies are defending shipping routes against attacks from Iranbacked Houthi rebels from Yemen. The Chinese base sits a short drive from the largest American base in Africa, Camp Lemonnier, a hub for the U.S. campaign against al-Shabaab, the virulent al Qaeda affiliate

Oligui said Bongo had a handshake agreement with President Xi, but that there was no written deal.

The president's office in Libreville referred questions to Noël Nelson Messone, Gabon's ambassador in Washington, who said he wasn't privy to any discussions about a possible Chinese base.

On Monday, Venezuelan Foreign Minister Yvan Gil called the seizure "shameless robbery."

WORLD WATCH

Venezuela "will give a

touched down in Argentina.

The 19-member crew of Venezuelans and Iranians included a pilot who U.S. and Latin American law-enforcement officials said is a highranking member of Iran's IRGC. The five Iranian men on board claimed to be training the Venezuelans to fly the jet. A previous Argentine judge released the crew in October 2022

An Argentine court's decision last month to hand over the plane to the U.S. came after the change in government in Buenos Aires. President Javier Milei, a sharp critic of Venezuela and other authoritarian regimes, took office in December, pledging to forge close ties with the U.S. and Israel. Milei's leftist predecessor, Alberto Fernández, was

an ally of Venezuela.

PAKISTAN **Premier Defends** Vote-Release Delay

Pakistan's caretaker prime minister on Monday defended the widely criticized delay in announcing the results of last week's parliamentary election, saying authorities took only 36 hours to count more than 60 million votes while handling militant attacks.

Anwaarul-Hag-Kakar insisted that a "level playing field" was available to all political parties, including that of imprisoned former Prime Minister Imran Khan. Khan's party Pakistan Tehreek-e-Insaf, won more seats than any other in Thursday's vote, but only because its candidates ran as independents after the party was expelled from the vote.

The election was overshadowed by allegations of vote-rigging and an unprecedented cellphone shutdown. The Election Commission denied the rigging claims. -Associated Press

INDONESIA

Two Suspects Named in Blast

Indonesian police on Monday named two Chinese nationals as suspects in the explosion of a smelting furnace at a Chinese-owned nickel plant on Sulawesi Island that killed 21 workers and injured dozens of others in December.

Police have enough evidence to designate the two Chinese nationals, identified only by their initials, ZG and Z, as suspects, said a police spokesman. He said police will bring a criminal charge of negligence leading to death or serious injury.

The probe showed the furnace was under maintenance and not operating at the time of the blast, which was triggered by fire from "residual slag in the furnace" that flowed out. The blast erupted when the fire came into contact with nearby oxygen cylinders used for welding, he said. –Associated Press

ARGENTINA Pope, Milei Hold Warm Meeting

Despite their rocky start, Argentina's President Javier Milei and Pope Francis appeared to have hit it off as they held their first meeting Monday amid speculation that the Argentine pontiff might finally visit home this year.

The Vatican said the two met for an hour and 10 minutes, an unusually long audience by Francis' standards.

Milei, who once called the pope an "imbecile," gave Francis some of his favorite Argentine cookies. Francis presented him with the documents of his papacy and a medallion. The Vatican later made no mention of a possible visit.

"One of the things that I've come to understand, among other things, is that the pope is the Argentine who is the most important person in the country," Milei said in an interview being broadcast by Italian TV. -Associated Press



Argentine President Javier Milei and Pope Francis, who is from Argentina, met for the first time Monday at the Vatican. The pope hasn't visited Argentina since his 2013 election.



For personal, non-commercial use only. Do not edit, alter or reproduce. For commercial reproduction or distribution, contact Dow Jones Reprints & Licensing at (800) 843-0008 or www.djreprints.com

S&P 5021.84 ▼ 0.09% **S&P FIN** ▲ 0.42% **DJTRANS V** 0.03% **S&PIT V** 0.77% **WSJ\$IDX (**0.02%) **2-YR. TREAS.** yield 4.467%

NIKKEI (Midday) 37798.89 A2.44% See more at WSJ.com/Markets

Distressed Real Estate Lures Buyers B. Riley's

With many owners unable to extend loans, investors are starting to pounce

BY PETER GRANT

Turmoil in commercial real estate is sending jitters through regional banks and other lenders. But one group is pleased with the turbulence: investors sitting on piles of cash they raised to scoop up distressed properties. Many of these investors have been stockpiling funds since early in the pandemic. They have been frustrated because most property owners haven't agreed to sell at bigenough markdowns, in large part because lenders have been willing to offer loan extensions and modifications.

That is starting to change. Lenders are stepping up the pressure on owners of office buildings crippled by remote work. They are getting tougher

China's Grip On Solar Looks Hard to Break

BY PHRED DVORAK AND ANDREW MOLLICA

China has come to dominate every step of the long, complex manufacturing process for solar panels.

Part of the reason for that dominance, built over two decades, is that the cost of everything from electricity to labor is much cheaper there than in places such as the U.S. or Europe. More recently, the massive scale of China's solarmanufacturing operations has become an advantage, as it attracts talent, research money and ecosystems of suppliers.

Now, as demand for renewable energy explodes, the U.S. is trying to build its own solar-manufacturing supply almost from chain scratch and supporting the effort with sizable subsidies.

Here's what that will entail, and why it is so tough to go up against China.

Cornering a market

The primary building block for some 97% of the world's solar panels is high-purity silicon, or polysilicon. In the U.S., that share is smaller bechemicals on glass. Still, more than three-quarters of solar panels installed in the U.S. in 2022 were made from polysilicon.

Making that silicon is the first big step in the solar manufacturing process. It is the most energy- and capitalintensive piece because of the high temperatures and expensive equipment used in refining.

Semiconductors are also made of silicon, purified to an even higher grade. But solar panels are much bigger than computer chips. And these days, the solar industry uses far more polysilicon than the chip industry.

Until around 2005, polysilicon manufacturing was dominated by companies from the U.S., Europe and Japan. With China's huge expansion and investment into solar, that has flipped. In 2023, roughly 91% of the polysilicon for solar panels was produced in China.

Cheaper in China

China's cost savings extend throughout the production process. The U.S. is trying to Please turn to page B2

on hotel owners who have neglected repairs. They are calling in loans to apartment-building owners who fell behind on construction schedules owing to supply-chain shortages.

Soaring interest rates are the main reason. Property owners who used floating-rate debt or bought properties before the rate shock began in 2022 are struggling to cover debt-service costs that are often more than 4 percentage points higher.

Investors with cash on

Silicon-based

Polysilicon production

1.00 million metric tons

U.S.

World

0.75

0.50

0.25

50

2010

400%

300

200

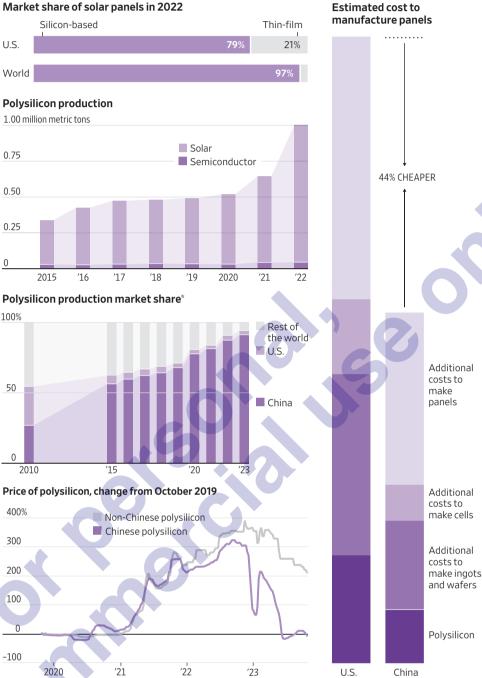
100

-100

hand have begun to snap up these properties or provide rescue capital to struggling owners in exchange for preferred returns. Recent activity includes deals by a venture of investment giant Ares Management and New York office landlord RXR. The venture is buying discounted interests in 3 million square feet of office space and made offers on more than \$500 million of senior debt, according to a person familiar with the matter. "We're in a period of time

where it's great to have dry powder," said Rich Banjo, copresident of Artemis Real Estate Partners, which has been buying distressed properties through a \$2.2 billion fund it closed last year.

Overall, global real-estate funds operated by private-equity firms were sitting on \$544 billion in cash as of the second quarter of last year-a record level and up from \$457 billion at the end of 2022, according to data firm Preqin. Please turn to page B2



Bet on Firm Has Investors Worried

BY JONATHAN WEIL

History is littered with financial companies that were undone by one bad bet. Investors are worried that **B. Riley** Financial will be one of them.

B. Riley's bet was on an unremarkable buyout of a company with an uninspiring name, Franchise Group. What made it toxic was the involvement of a hedge-fund manager who has links to a failed investment firm that prosecutors called a fraud.

Investors are anxious because B. Riley was a key funder of the deal and has extensive ties to the hedge-fund manager. New details of loans by B. Riley to the hedge-fund manager show a longer and closer relationship than previously known. They also raise questions about whether Franchise Group should have disclosed more details about some of the loans years ago, when its board included two B. Riley executives.

B. Riley's shares are down around 60% since August, the month the buyout closed, and it has been forced to defend its involvement. In January, the hedge-fund manager. Brian Kahn, resigned as chief executive officer of Franchise Group after a wave of news stories and social-media posts linking him to the failed investment firm.

B. Riley took a \$281 million equity stake in Franchise Group, which owns Vitamin Shoppe and Sylvan Learning tutoring centers, as part of the deal. It later disclosed that it lent \$201 million to Kahn's investment firm, which pledged its Franchise Group shares as collateral. Combined, the stated value of the loan and the equity stake exceeds B. Riley's shareholder equity.

B. Riley's loans to Kahn date back longer than previously known. It made at least 10 different loans to Kahn and entities he controlled from

2015 '16 '17 '18 Polysilicon production market share 100%

cause of the popularity of another type of panel made by spreading a thin film of

Heard on the Street: Home solar faces crucial year B12

2020 2023 figures are estimates '21

Sources: National Renewable Energy Laboratory (solar panel market share); RTC Corporation (polysilicon production); International Energy Agency (polysilicon market share); OPIS (price); S&P Global Commodity Insights (cost)

Icahn Acquires Nearly 10% **Of JetBlue**

BY ALISON SIDER AND CARA LOMBARDO

Activist investor Carl Icahn has a nearly 10% stake in Jet-Blue Airways and may consider pushing for board representation, in one of the billionaire's boldest moves since a short-seller attacked his firm last year.

JetBlue's shares rose 16% in postmarket trading Monday after Icahn revealed his stake in a regulatory filing. JetBlue had a market value of around \$2 billion as of Monday's close.

Icahn said in the filing the airline's shares are undervalued and represent "an attractive investment opportunity." Icahn and the associated parties said they have had and plan to continue holding discussions with JetBlue management and directors about potential board representation.

JetBlue has been losing money and its operation has faltered in recent years. Incoming Chief Executive Joanna Geraghty, who took the helm Monday, has pledged "aggressive action" to get the carrier back on track.

JetBlue said that it is always open to "constructive dialogue" with investors.

For Icahn, the JetBlue stake Please turn to page B11



The Lilac Solutions method for extracting lithium from brine forgoes commonly used evaporation ponds, which drain scarce water resources and can leave deposits of toxic residues.

Startup Eyes Great Salt Lake To Power Electric Vehicles

BY SCOTT PATTERSON

America's biggest saltwater lake may hold a key to the country's energy future.

This summer, a California startup plans to start construction on a project to suck up water from the Great Salt Lake to extract one of its many valuable minerals: lithium, a critical ingredient in the rechargeable batteries used in electric vehicles. The water will then be injected back into the lake, which Lilac Solutions savs addresses concerns about the damaging effects of mineral extraction.

At its peak, Lilac says it will pump up 80,000 gallons of

water a minute. The company plans to eventually produce up to 20.000 tons of batterygrade lithium a year at its site among fields of cattle and pickleweed in northern Utah.

With adoption of electric vehicles expected to boom as part of the country's transition to cleaner energy, the effort is one of dozens of projects across the U.S. racing to build up a domestic supply of lithium and other battery minerals. The Biden administration is dedicating billions of dollars to strengthening the U.S. battery supply chain and reducing reliance on China, which dominates the global production of battery minerals.

The challenge: finding ways to efficiently extract the mineral from rocks and water with minimal environmental damage.

"Lithium resources in the U.S. are very large in scale, but the chemistry is very challenging," said Lilac founder and Chief Executive Dave Snydacker.

Lithium extraction has been around for decades, but Lilac says its process will have less impact on the region's environment than other methods.

One common extraction method pumps briny underground water into vast manmade ponds, where evaporation separates lithium from *Please turn to page B2*

Cash Alone Won't Fulfill **Altman Microchip Plan**

By Asa Fitch and Keach Hagey

OpenAI Chief Executive Sam Altman's plan to reshape the global semiconductor industry envisions pouring vast sums into a challenge that is far more complicated than money.

Manufacturing chips is enormously capital-intensive. It is also one of the most intricately complex industries in the world, with a history of sharp cyclical swings that have made companies wary of radical expansion.

It took decades for the world's most advanced chip makers to reach their current heights. Some chip companies faltered during one of the industry's notorious downturns, like in the early and middle 2010s. Others stopped developing cutting-edge chips along

the way, wary of high costs and the high risk of failure.

There are now only three companies in the world capable of making the most cutting-edge chips—including the processors used to power AI systems—in large volumes: **Taiwan Semiconductor Man**ufacturing Co., Samsung Electronics and Intel.

Altman has held discussions with chip makers about joining with them and using trillions of dollars to build and operate new factories, along with investments in energy and other AI infrastructure. Many of the world's largest chip companies, including Nvidia, design their chips but outsource their production to companies such as TSMC.

Building a cutting-edge Please turn to page B4

INSIDE



BUSINESS NEWS Tried-and-true celebrity spots are the winners of the Super Bowl ad game. B3



HEARD ON THE STREET Videogame makers face muted outlook despite coming hits. B12 For personal, non-commercial use only. Do not edit, alter or reproduce. For commercial reproduction or distribution, contact Dow Jones Reprints & Licensing at (800) 843-0008 or www.djreprints.com

B2 | Tuesday, February 13, 2024

TO BUSINESSES DE>

These indexes cite notable references to most parent companies and businesspeople in today's edition. Articles on regional page inserts aren't cited in these indexes.

		-
Α	F	Р
AEPB11 AirbnbB11	FirstEnergyA2 G	Paramount Global Prosus
Amazon.comB4 Aozora BankB12	Gilead SciencesB6	S Samsung Electronic
AppleA9,B4	IntelB1	SL Green Realty SolarEdge Technolo
BelieveB4 B. Riley FinancialB1 BoeingA16	JetBlue AirwaysB1 K	Sony Spotify
C CDL 1000B4	Kraft-HeinzB11	State Farm Sunlight Financial
ChemoursA1 Coca-ColaB11 Compass MineralsB2	LatticeA10	Sunnova Energy SunPower
CymaBay TherapeuticsB6 D	Marriott InternationalB11 Meta PlatformsA9	Sunrun T
Diamondback EnergyB11 DuPontA10 E	MichelinB6 MicrosoftB12 MitsubishiB2	Taiwan Semiconduc Manufacturing Take-Two Interactiv
Electronic Arts	N New York Community BancorpB2,B12 Next TruckingB4 NintendoB11	TemuU UbisoftV VF
ExabeamA10	0	W
Exxon MobilB2	OpenAlB1	Walt Disney

- 1	_	-	and the second se		
	Р	and the second division of the second divisio			
A2	Paramount GlobalB3				and the second s
	ProsusA10			and a second	and the second s
B6	S	· · · · · · · ·	A Carlo Carl	and the same in the	
	Samsung Electronics			Second Hill Ball Stranger and Stranger	H.U. Californier Barde
B1	SL Green Realty		A CONTRACTOR OF	No. Contraction of the local division of the	Contraction of the second s
DI	SolarEdge Technologies				States a states a states
	B12				The is the
B1	SonyB12				
	SpotifyB12		TALE IN A ST		
311	State Farm				
	Sunlight FinancialB12	A I I I I I I I I I I I I I I I I I I I		N STATE	AND A AND A
10	5			A THE AND	Y CARS ALL
10	Sunnova EnergyB12 SunPowerB12				
311	SunrunB12		Here and the second sec		
A9	т		Le Tanu		
B6	Taiwan Semiconductor				
312	ManufacturingB1				A REAL PROPERTY OF
B2	Take-Two InteractiveB12			A DATA AND A	
	TemuB3	and the second s		and adjunct a	
	U	1 1-1			
312	UbisoftA2			States -	A A MARKAN
B4					ANN STATE
312	V	Harbor Group International ha	s purchased the Locklyn West Pa	alm apartments in West	t Palm Beach, Fla
311	VFB11		o purchased the Locklyh West h		er ann beden, ridi
	W		available to developers," said	will emerge, albeit a	t lower Comm
.B1	Walt DisneyB12	Distressed	Richard Litton, president of	levels.	is still fa

INDEX TO PEOPLE

A Abbott, MattA10 Abeles, DavidB2 Aimette, MichaelB3 Altman, SamB1 B	Goodrich, JimmyB4 Hendry, LonnieB2 Hill, RichB12 Hughes, JohnB11	Naranjo, MelanieA10 Newman, MarkA1 Norrington, KyleB3 Paijuri, SriniB4 Popp, GregB3
Banjo, RichB1 Beinat, EuroA10 Bezos, JeffB4	Icahn, CarlB1 J Jones, CharlesA2	R Rasgon, Stacy
Canfield, StuartB12 Carhart, DaveA10 D	K Kahn, BrianB1 Killick, AlexB2	Ross, ReginaA10 Sammut, NicholasB4 Shah, MitB2
Dowling, MichaelA2 Driver, GiannaA10 G	Ladegaillerie, Denis	Snydacker, DaveB1 Sobko, AndrewB4 ¥
Gaston, ZoëB12 Gates, BillB2,B4 Geraghty, JoannaB1	Liang, James	Young, KennethB11 Z Zuckerberg, MarkA9

Why China Holds Grip On Solar

Continued from page B1 close the gap with big production incentives tied to each major stage of that process.

Manufacturers say those subsidies, offered through the Inflation Reduction Act that was passed in 2022, are for the first time making factories in the U.S. financially feasible.

But not all parts of the supply chain qualify for support, and companies say that inflation and ballooning capital costs, combined with a crash in Chinese solar prices, are widening the cost gap again.

Distressed Real Estate Draws Deals

Continued from page B1

The largest increase was in so-called opportunistic funds, which often search for distressed opportunities.

In some cases, property owners have to replace construction loans obtained from regional banks. These lenders are coming under scrutiny after New York Community Bancorp slashed its dividend.

In the past, regional banks often provided loan extensions to developers of completed projects even if they were behind schedule in leasing up. But these days, regulators are warning these lenders that they need to reduce real-estate exposure, and regional banks are pulling back.

Take the case of Harbor Group International, which has spent more than \$600 million over the past year on seven apartment-building developments—including Pine Ridge and Locklyn West Palm, both in West Palm Beach, Fla. Some of the properties it purchased weren't leasing up as quickly as expected.

"Given the pressure on regional banks, those extension options were not necessarily available to developers," said Richard Litton, president of Harbor Group, which is based in Norfolk, Va. As of the end of 2023, com-

mercial-property distress, including financially troubled assets and those taken over by lenders, totaled \$85.8 billion, according to data provider MSCI Real Assets. That is up from \$56.9 billion at the end of 2022 and the highest level since the third quarter of 2013, MSCI said.

Analysts expect that distress will keep rising in the years ahead as more owners need to refi-

More nance. than \$2.2 trillion in commercial mortgages are scheduled to mature between now and the end of 2027, according to firm data Trepp.

"At some point, that avalanche is going to hit," said Lonnie Hendry, Trepp's chief product officer.

The rise in distressed sales promises to help stabilize the commercial-property market at a time when sales volume has plummeted owing to higher borrowing rates, and weaker cash flows for some property types. That decline has made it much more difficult to determine current values. But as distressed deal activity increases, new values

will emerge, albeit at lower levels.

Big names are getting into the distressed game by making loans to troubled landlords or injecting fresh equity. SL Green Realty, New York's largest office landlord, said last month that it planned to raise a \$1 billion opportunistic debt fund focusing on the city.

Some of the early distressed deals have involved properties whose pandemicrelated problems were compounded by higher interest rates. With a \$1 billion fund it closed at the end of last year,

Atlanta-based

Noble Invest-

and

to

ment Group has 'At some point, purchased 25 that avalanche hotels, many of them hit by the is going to hit,' one-two punch said Trepp's of deferred maintenance Lonnie Hendry. during the pandemic higher rates. according

Mit Shah, Noble's chief executive.

In one of the largest distressed deals, the Federal Deposit Insurance Corp. in December agreed to sell \$17 billion of loans seized from the failed Signature Bank to a venture including Blackstone Real Estate Income Trust in a deal that valued the portfolio at roughly \$12 billion. The group is now marketing loans in the package to other investors, according to a person familiar with the matter.

Commercial-property pain is still far from the levels of the 2008-9 financial crisis. In the second quarter of 2010, the industry was swamped with a record \$194.8 billion in distress, \$109 billion more than at the end of 2023, according to MSCI.

Moreover, there is more capital available from funds and other sources to buy distressed assets or provide new loans or preferred equity. Many owners are also reaching into their own pockets to salvage their deals.

Largely because of this available capital, special servicers of troubled commercial mortgages that were converted into securities were able to work out \$11.2 billion of loans last year, up from \$5.2 billion in 2022, according to Trepp.

During the financial crisis, "loans came into special servicing but they didn't leave," said Alex Killick, managing director at CWCapital Asset Management, one of the largest special servicers. "The difference this time is that loans are definitely coming in, but they're going back out as well."

Still, if higher interest rates persist, many owners struggling to hang on might eventually have to capitulate.

"Just because you can secure some equity or you can get an extension, doesn't change the underlying dynamics," said Hendry. "At some point, the math is just the math."



BY ANDREW BEATON

When Tiger Woods split with Nike last month, it

alludes to his look of wearing a red shirt during the final rounds of tournaments. Woods will debut the line meant that the golfing legend when he tees off at this ready to share those secrets

the 48-year-old Woods said. "There are things that I could tell you that no one knew I was doing over the years. I'm

stepping into the tee box at stripes—one for each major Augusta National wearing championship Woods has something other than a swoosh on his shirt will be a Made's chief executive officer, jarring sight for golf fans, said Woods was intimately inhis relationship with Taylor-Made isn't entirely new. Woods has used the company's clubs since 2017, a switch he made after Nike got out of the golf- equipment business. Sun Day Red's logo features tiger composed of 15

won. David Abeles, Taylorvolved in the design process of the products but was left with a nagging question about the logo's durability.

the tiger."

Sales for some lines of Sun Day Red gear will launch on May 1, and the company describes its clothing as premium apparel. Abeles said polos will cost from \$115 to \$135, while shoes will eventually cost north of \$200. Woods missed most of last season after undergoing ankle surgery but recently returned and offered a more optimistic appraisal of his health.

BUSINESS & FINANCE





was set to wear a new brand for the first time in his professional career. It turns out Woods will be wearing a brand of his own.

In partnership with Taylor-Made, Woods on Monday unveiled a lifestyle brand called "Sun Day Red," a name that week's Genesis Invitational at Riviera Country Club in Los Angeles.

'I have learned so much over the years and have a lifetime of experience adjusting my apparel and footwear to help me play better based on the way it was constructed,'

with the world.

For TaylorMade, an American golf equipment manufacturer that is primarily known for making clubs, balls and other gear, the move signals the company's increased push into clothing.

While the sight of Woods a

"What are we going to do when I win my 16th major?" Woods asked.

"The answer was," Abeles said, "'we'll add a stripe to

Startup Sees Lake Full Of Lithium

Continued from page B1 other elements over 18 months or more. Mining companies in Chile and elsewhere have used the approach, which drains scarce water resources and can leave deposits of toxic residues.

Lilac says its technology is much faster, taking a matter of hours from the time of extraction, while preserving water levels. Its method deploys reusable ceramic "beads" that attach to lithium atoms to separate them from the brine. Snydacker says the company has spent more than 500,000 hours testing the technology on more than 70 brine samples around the world.

Lilac plans to announce this week that it raised \$145 million from investors including Bill Gates's Breakthrough Energy Ventures and Mitsubishi, the Japanese industrial conglomerate, to help fund the project.

Lilac is also in discussions with large battery manufacturers and automakers interested in securing a domestic supply of battery-grade lithium, Snydacker said. It is also working on a pilot project in Chile, he said.

Briny water is among the most promising resources for lithium in the U.S. Exxon Mo**bil** is drilling for lithium-laden



Lilac uses reusable ceramic 'beads' that attach to lithium atoms to free them from the brine.

brines deep underground in Arkansas's Smackover region. Other companies are working to extract lithium from brines in California's Salton Sea.

At the Great Salt Lake. mineral extraction is nothing new. The lake has been shrinking for decades because of agricultural, industrial and other diversions of its feed waters. Extraction of minerals accounts for about 13% of its water diversion, according to a 2019 study. The lake has become an evermore concentrated soup of minerals, since it doesn't have an outlet that lets it discharge the ones that flow into it.

A bill passed last year by the Utah legislature presses companies to minimize use of the lake's water. Mineral producer Compass Minerals said last week that it had terminated a lithium project there, citing heightened regulatory risks.

Snydacker said Lilac's process is different, and that it has received a positive response from local regulators.

'We're able to eliminate evaporation ponds entirely,' he said.

The company's efforts are being closely watched since a crash in prices for lithium and other battery minerals in 2023 prompted mining companies to slow expansions of projects and put new ones on hold. The delays threaten to slow the country's push to develop its battery supply chain, even as lithium demand surges.

Snydacker said it would take about two years for Lilac to build its plant, which will include a refinery to concentrate the lithium into a battery-grade material.

Watch a Video



Reliability: A Standard Our **Customers Expect.**



ManhattanLife_m Standing By You. Since 1850.

See how we've earned the trust of our customers for more than 170 years.



BUSINESS NEWS

Super Bowl Sets Ratings Record, Surpassing '23

Kansas City victory was watched by an audience of 123 million, data show

BY JOE FLINT

Some 123.4 million viewers watched the Kansas City Chiefs beat the San Francisco 49ers in the Super Bowl, according to preliminary data from Nielsen and Adobe analytics, which made it the most-watched television program of all time in the U.S.

Sunday's game benefited from a confluence of factors: an attractive matchup, an overtime comeback victory and increased fan interest surrounding the relationship between singer Taylor Swift and Chiefs tight end Travis Kelce.

The previous record had been set just a year ago, when 115.1 million viewers watched the Chiefs beat the Philadelphia Eagles.

The traditionally huge audience for the Super Bowl, where commercials were costing roughly \$7 million for 30 seconds this year, is evidence of the value of live sports at a time when television viewership has fragmented. A broadcast show getting north of 10 million viewers is considered a success given all the alternatives consumers have with streaming platforms.

The game had both a thrilling ending—it was the second Super Bowl ever to go to overtime—and star appeal, with frequent shots of Swift cheering on her beau from a luxury box. Swift was also accompanied by her posse of famous friends including singer Ice Spice and actress Blake Lively.

The halftime show was headlined by Usher, who was joined by a star-packed roster of guests including Ludacris, Alicia Keys, will.i.am, Lil Jon and H.E.R.

Besides CBS, the game was also available on parent com-



Fans watched the Super Bowl from a pool on top of the Circa Resort and Casino in Las Vegas. been as consistent in the rat-

STADIUM SWIM

pany **Paramount Global**'s streaming service Para-mount+ and its children's cable channel Nickelodeon, which aired its own coverage of the game aimed at children and featuring goofy special effects.

Other live events haven't

ings as the Super Bowl. Awards shows including the Oscars and Emmys have been in a decline for the past few years. This year's Emmy Awards were the leastwatched ever. The Grammy Awards earlier this month did

see some ratings growth from the previous year thanks to performances from Miley Cyrus, Billy Joel, Billie Eilish and Joni Mitchell.

Sunday's victory cemented Kansas City's status as one of the great dynasties in the sport's history. By winning a third title in five seasons, they joined a club of era-defining teams that includes the Pittsburgh Steelers of the mid-1970s, the Dallas Cowboys of the mid-1990s, and two recent generations of the New England Patriots led by Tom Brady.

Bud's Clydesdales Are Advertising Pros

BY KATIE DEIGHTON

They are pampered to the max, never travel coach and demand 60 pounds of hay a day. But advertising directors are dying to work with them.

"I've had actors that are more trouble," says Greg Popp, a commercial director for the famous Budweiser Clydesdale horses

The eminent equines, most recently seen in a Super Bowl ad Sunday, are fan favorites who have starred in nearly 50 commercials for brewer Anheuser-Busch.

Less known is their reputation as perhaps the most consummate professionals on the advertising circuit. Industry veterans who shoot commercials consider working with the horses a career pinnacle, like a movie director who finally gets to direct Meryl Streep.

Clydesdale scuttlebutt includes remarkably few tales of horseplay or haughty hoof stomping. They arrive on time, take direction and rarely miss

Thus began a well-oiled chain of events to turn a storyboard in Manhattan into a 30second film of equine prowess watched by millions of people. Directors are called, ad space is bought-and on a ranch about 70 miles east of Jackson, Wyo., horse trainer Robin Wiltshire gets a call. Wiltshire, a 60-plus Austra-

lian who was drawn across the world by the romance of Hollywood's Old Wild West, is the man responsible for turning this herd into stars. He has worked with Budweiser more than 25 years.

"Robin's a genius," says Zack Snyder, the Hollywood auteur behind films "Justice League" and "Dawn of the Dead," who early in his career directed ads for Budweiser the

through production company Believe Media. "You'll be saying, 'OK, I

want them to

walk up, line

up, and stop

and greet them morning and night, so they know my voice.'

It is similar to school, he savs. Each Clydesdale must first learn to go to a mark with confidence before he adds the "horse actions" required to develop the story.

Wiltshire relies on sounds, praise and preparation to get the horses to act. "When they really perform I stand and give them a big applause," he says. "They really pick up on happy faces.'

Wiltshire's skills combined with special effects mean directors often aren't con-strained by what the Clydesdales can do naturally. In the world of advertising they can dodge "streaking" sheep and play fetch with a giant log. Yet. ʻvou

don't

savs

want

John

them to become

too cartoony,"

Hayes, another

creative director who worked

on Clydesdale

The horses arrive on time, take direction and rarely miss commercials to make was the 2002 Super Bowl ad "Respect," which followed a hitch of Clydesdales from snowy farmland through small towns and over the Brooklyn Bridge to pause and kneel before a lower Manhattan that had been shattered by the 9/11 terrorist attacks just five months earlier. Wiltshire had to train the

Clydesdales to bow their heads in unison, a task that began in New England in winter. "It would rain and my hat would turn to ice," he recalls.

In the prep for this year's Super Bowl ad, Wiltshire used a multitude of headwear in having Simon the Clydesdale practice the trick of knocking a hat off someone's head, as the producers hadn't yet said what type of hat the horse would be presented with.

Once ready, the Clydesdales and their entourage head to the set, and then the mane stars go to the spa—or rather, the spa goes to them.

On average it will take a team of seven people up to five hours to wash and groom the horses, according to Budweiser Clydesdale handler Chris Wiegert.



A State Farm ad with Arnold Schwarzenegger proved popular.

Celebrity-Packed Spots Win Game Within Game

BY PATRICK COFFEE

Early analysis of this year's Super Bowl ads hints at why more marketers each year fill their commercials' casts with

famous faces: The formula works. The winner of USA Today's annual, panel-based Super Bowl Ad Meter was an ad for State Farm that starred Arnold Schwarzenegger and Danny DeVito, followed by Dunkin's musical number featuring Ben Affleck and Jennifer Lopez plus a supporting cast that ranged from football great Tom Brady to rapper Fat

yoncé's announcement of a new album, news that came during Verizon's ad, as well as Christopher Walken's role in the commercial for BMW.

But the students were far

Many of Cerf's students af-

ter the game recalled Be-

their mark.

"They are less like child actors and more like famous athletes," says Michael Aimette, the chief creative officer at the advertising agency FCB New York, which worked on this year's Super Bowl spot.

The ad showed the Clydesdales coming to the rescue when a snowstorm prevented a beer-delivery truck from reaching a small town. The sturdy horses heroically pulled the beer in.

Their journey to the Super Bowl screen began in October, when executives at FCB had just wrapped their pitch presentation. Kyle Norrington, Anheuser-Busch's chief commercial officer, slammed his hand on the table and said, "We've got something good here. Let's get Robin on the line."

their mark. and look at each other,' but you'll be think-

ing, 'How are they going to be able to do have to be majestic." that?' And he'll say, 'Oh yeah, sure.'"

"And sure enough," Snyder adds, "on the day they just do what they were asked."

Here's how it usually works: The ad agency sends the script and storyboard to Wiltshire, who works with Budweiser Clydesdale Operations to calculate how many horses are required

The chosen Clydesdales travel to Wiltshire's Wyoming ranch riding in 65-foot custom horse trailers designed for their comfort.

Once training begins, the key, Wiltshire says, is to "make sure I'm there for feedings,

ads. 'Other anican mals be The goofy.

Clydesdales

Cameras occasionally have been sacrificed, such as in the shoot for the popular 1996 Super Bowl "Football" spot that showed the horses playing football.

A Clydesdale was tasked with using its front leg to hike a ball. On hand as director of photography for the production was the late Conrad Hall. an Academy Award-winning cinematographer—who became part of the action.

"My horse hikes the ball, it hits the lens in the camera, bowls Conrad completely over and he says 'I got it!'" Wiltshire recalls.

Among the most difficult

"I walked past once and one of the handlers was clipping their nose hairs," says director Joe Pytka. "That's how lookedafter they are."

Pytka directed the 1996 movie "Space Jam" and at least eight Budweiser Clydesdale ads. Known for his imposing stature, long white hair and booming voice, Pytka softened when it came to Wiltshire and the horses, say people who worked with them on set.

"I never needed more than one or two takes," Pytka says of working with the Clydesdales. "Frankly, it was painless.'

> -Suzanne Vranica contributed to this article.



This year's Super Bowl ad shows the Clydesdales heroically pulling a load of beer after a snowstorm stops a delivery truck.

"We saw so many celebrities. We saw ensemble casts. We saw a couple different celebrities, like Tom Brady and Usher, you know, they're in two different commercials for different brands," said USA Today video journalist Ralphie Aversa.

Joe.

Relying on faces people will recognize makes sense, because familiarity is key when advertisers want to break through, Aversa said. Celebrity-driven ads from **Uber** Eats, Verizon and BMW also landed in USA Today's top 10.

Another postgame analysis reinforced the takeaway even if some individual results differed.

BMW was the game's topranked ad for likability, according to Ace Metrix. a unit of TV ad measurement firm iSpot.tv. State Farm's commercial and celebrity-studded ads for Doritos, Nerds and Popeyes also made the top 10.

Familiar faces didn't guarantee Super Bowl success, however. A TurboTax ad featuring "Abbott Elementary" star and creator Quinta Brunson and a commercial for PepsiCo's Starry soda featuring rapper Ice Spice were among the game's least popular ads, according to both Ace Metrix and USA Today.

Super Bowl advertisers' growing reliance on celebrities threatens to overshadow the brands themselves, at least in the short term, according to Moran Cerf, professor of marketing at Columbia Business School.

less likely to remember the names of the advertisers themselves, he said.

Verizon was the most-discussed brand on social platforms on Sunday night, with nearly 53,000 mentions and 453,000 engagements consisting of likes, shares and comments, according to social-media-management software provider Sprout Social. Beyoncé herself attracted 1.4 million engagements, however, Sprout Social said.

The lowest-ranked commercial of the 59 ads included in USA Today's Super Bowl poll came from a super PAC supporting the presidential campaign of Robert F. Kennedy Jr., adapted from a 1960 campaign commercial for his uncle John F. Kennedv.

Super Bowl viewers simply don't respond well to political messages, said USA Today's Aversa. Ads promoting the 2020 presidential campaigns of billionaire Michael Bloomberg and then-President Donald Trump ranked third to last and dead last, respectively, in that year's USA Today survey, he said.

Some brands are happy just to get attention, be it positive or negative.

Temu, the Chinese e-commerce giant that ran the same animated ad multiple times during the game, beat out brands like Doritos and FanDuel in terms of total social-media mentions, particularly on Reddit and X, according to data from Brandwatch, which sells social-mediamanagement software.

But many of these comments were negative, according to Brandwatch.

Temu still achieved its goal of increasing awareness by pushing itself in front of millions of viewers, according to Cerf. Now it will have to work to turn that conversation more positive, he said.

TECHNOLOGY

CDL 1000 Acquires Digital Freight Rival Next

The deal extends consolidation in the struggling logistics technology field

BY PAUL BERGER

Digital freight broker CDL **1000** acquired competitor Next Trucking in an equity deal that extends consolidation in the struggling, technolbusiness ogy-focused of matching trucks and shipments.

The agreement combines Chicago-based CDL 1000's business, which manages loads on short-haul routes between seaports and warehouses, with similar services at Long Beach, Calif.-based Next Trucking focused on the nation's busiest container port complex at Los Angeles and Long Beach in Southern California.

CDL 1000 didn't reveal terms of the deal. Andrew Sobko, the company's founder acquisition as well as the November purchase of Hickory Transportation Services, a Jacksonville-Fla.-based freight broker focused on the U.S. Southeast, will expand the company's services and boost



and chief executive, said the Next Trucking focuses on the nation's busiest port complex, at Los Angeles and Long Beach.

its nationwide reach.

'CDL 1000 was present in 18 major ports, but never had any major market share in L.A.," Sobko said. "Now, through the Next Trucking ac-

quisition we are one of the top three trucking players in L.A. and Long Beach."

Freight startups looking to use developing technology to simplify shipping operations

have been struggling for almost two years because of a prolonged downturn in the logistics industry.

Seattle-based Convoy, an eight-year-old digital startup

that counted early backing from Amazon.com founder Jeff Bezos and Microsoft cofounder Bill Gates, shut down last fall after reaching a \$3.8 billion valuation the year be-

> Listen to a Podcast: Why Three Media Giants Are Betting on Sports Streaming

> > Scan this code for a podcast on how Disney,

streaming service—and how it could change

Fox and Warner Bros. Discovery are

teaming up to create a new sports

sports broadcasting.

Uber Technologies' Freight unit reported a \$14 million loss in the fourth quarter of 2023 as revenue fell 17% to \$1.28 billion.

THE WALL STREET JOURNAL.

WSJ.com/Tech

The strains have been particularly hard on venturebacked digital freight brokers because high interest rates are limiting new rounds of funding. New York-based Transfix in 2022 canceled plans to go public through a merger with a special-purpose acquisition company and instead raised a smaller amount via a private funding round.

Next Trucking was founded in 2015. It raised \$273 million before its acquisition and was valued in July 2023 at \$196 million, according to Pitch-Book Data.

CDL 1000 said its deal was financed by Brookfield Growth and Mucker Capital, both former backers of Next Trucking, as well as others including SVB Capital.

Nicholas Sammut, managing director at Brookfield Growth, said the venture arm of Brookfield Asset Management believes CDL 1000 is on course for more acquisitions "that will drive the digital transformation of legacy operators and assets."

French Digital Music Firm Gets \$1.64 Billion Bid



Denis Ladegaillerie of Believe

The Marketplace To advertise: 800-366-3975 or WSJ.com/classifieds

BANKRUPTCIES

ADVERTISEMENT

ATTENTION DIRECT AND INDIRECT HOLDERS OF, AND PROSPECTIVE HOLDERS OF STOCK ISSUED BY CANO HEALTH, INC.: Upon the motion, dated February 5, 2024 (the "Motion") of Cano Health, Inc. and certain of its subsidiaries, as debtors and debtors in possession in the chapter 11 cases (collectively, No. 24-10164 (KBO) (the "Chapter 11 Cases"), on February 1980 (Attn: Michael J. Merchant, Esg. (merchant@RLF.com)

By DOMINIC CHOPPING

A consortium of investors including private-equity company EQT have agreed to make a €1.52 billion (\$1.64 billion) takeover bid for French digital music company Believe.

The consortium, which also includes investment firm TCV and Believe's founder and chief executive, Denis Ladegaillerie, said Monday that they will pay €15 a share and have already agreed to buy 71.92% of the company from certain existing shareholders.

Completion of the stake buy is expected to take place during the second quarter, and the consortium will then launch a tender offer for the remaining shares.

The bid represents a 21% premium to Believe's closing price on Friday of €12.40.

"Since being a public company, Believe has systematically outperformed its objectives, delivering its IPO plan two years ahead of schedule," Believe CEO Denis Ladegaillerie said in a "However the statement. strength of its operational performance has not been reflected in the share price evolution. Believe has a significant opportunity ahead to consolidate the independent music market."

Believe said it provides over 1.3 million independent artists with marketing, artist development, production, publishing, branding, live and financing solutions in over 50 countries and across more than 150 digital streaming providers, including Spotify, YouTube, Apple Music, and Amazon.

The consortium said Believe is benefiting from the rapid growth of paid streaming, particularly in the fastest growing regions of Asia, Europe and emerging markets, where it has established leadership market positions.

ductor-industry expert and senior adviser to Rand Corp. "Look at China—they've thrown over \$150 billion at their industry, and it hasn't worked. The fundamental challenge is that this technology is incredibly hard."

Even if a large number of new chip factories were built, it wouldn't necessarily solve Altman's nearer-term problem—a shortage of AI chips needed to produce systems such as Open-AI's ChatGPT. The biggest bottleneck in the production of Nvidia's AI chips has been in packaging, a manufacturing step that comes after the circuits are imprinted on silicon.

cessful, insiders say it would likely oversupply the market, driving prices down and leading companies to run factories significantly under their manufacturing capacity, a financial death knell in the industry because of its high fixed costs.

"Now they are investing, and as it comes online demand goes away," said Bernstein's Rasgon, explaining how the industry grows in spurts. "It al-

forth in the U.S. and elsewhere, including in China, Taiwan, South Korea and Japan.

Altman has met in recent weeks with U.S. Commerce Secretary Gina Raimondo and other U.S. officials to discuss his ambitions, according to people familiar with the discussions. Raimondo is overseeing the distribution of grants under the Chips Act.

After a flurry of recent interactions with



Continued from page B1

chip factory typically costs at least \$10 billion. But even with that, the scale Altman is discussing is extreme: Stacy Rasgon, an analyst at Bernstein Research, estimates that a little more than \$1 trillion has been spent on chip-manufacturing equipment in the entire history of the industry. Money, however, isn't the only ingredient needed to succeed in one of the most complex forms of manufacturing in existence. There are uncertainties about finding the engineers to operate a rash of new factories, obtaining the machinery to fill the plants and securing enough orders to justify them, industry executives say. China's government poured capital for decades into building a chip industry, but its progress was hindered by some of those other factors. 'The semiconductor industry doesn't lack funding," said Jimmy Goodrich, a semicon-

and denots in possession in the chapter 11 Cases (concervery, (iii) proposed co-conset for the Decloty, inclusions, belaware
 hter Debtors': captioned as in re Can relation, Inc., et al., & Fringer, PA, 20 North King Street, Wilmington, Delaware
 hter Cases, entered an interim order establishing procedures (the "Bankruptcy Court") having jurisdiction over the hendrical aware (the "Bankruptcy Court") having jurisdiction over the hendrical aware (the "Bankruptcy Court") having jurisdiction over the hendrical aware (the "Bankruptcy Court") having jurisdiction over the hendrical awares (the "Stock Procedures") with respect to transfers
 g. (Steeneberg@jbsondunn.com), Michael J. Cohen, Esq. (Steeneberg@jbsondunn.com), and Christina M. Brown, Esq. (Sceneberg@jbsondunn.com), and Pachulski, Stang. Ziehl & Jones LLP, 919 North Market Street 1700, Wilmington, Stock, and scheduling a hearing on a final order with respect to transfers. Univolving, and require notices of the holdings of Bruchaus Deringer USLIP, 601 Lewington Aweuu, Rev Work, NY and proposed transactions by, any person, group of persons, or and scheduling to fluct a transaction, would become a Substantial Stockholder is any and Scott Diamadey. Esq. (Cast Lamadage/Engle-Michelds.com)); (v) counsel to the Agent under the Side-Car Credit Agreement: Froshields. Com) Stock or (ii) as a result of such a transaction, would become a Substantial Stockholder is any person group of persons, or or entity (within the meaning of applicable regulations to common Stock as of the Pertinon Stock. Forecedures as Common Stock as of the Pertuin Stock and acquisition or stock as of the Pertuin Stock and acquisition or stock as of the Pertuin Stock and acquisition or stock as of the Pertuin Stock and acquisition or stock as of the Pertuin Stock and acquisition or stock as of the Pertuin Stock and the Pe

Common Stock) will be null and void ab initio and may lead to contempt, compensatory damages, punitive damages, or sanctions being imposed by the Bankruptcy Court. The Stock Procedures, as approved on an interim basis and as requested on a final basis, are available on the website of Kurtzman Carson Consultants LLC, the Debtors' Court-approved claims agent, located at https://www. kcdl.net/CanoHealth, and on the docket of the Chapter

BUSINESS OPPORTUNITIES

Dated: Wilmington, Delaware, February 7, 2024

 A direct or indirect holder of, or prospective holder
 Dated: Wilmington, Delaware, February 7, 2024

 // Amanda P. Steele____RICHARDS, LATONE & FINGER, P.A., Mark
 // Amanda P. Steele____RICHARDS, LATONE & FINGER, P.A., Mark

 // Indirect VanoHealth, and on the docket of the Chapter
 D. Steele (Mo. 5330), 920 North King Street, Wilmington, Delaware 1980), Telephone: 302-651-7700, Email: collins@rith.

 // Attrack North and the final hearing on the Motion shall be held on March 7, 2024, at 10:00 a.m. (Prevailing Eastern Time), and any objections or responses to the Motion
 Dated: Wilmington, Delaware, February 7, 2024

Altman has also complained about the cost of Nvidia's chips—another problem Raymond James analyst Srini Pajjuri said more chip factories might not solve.

"For AI chip prices to come down, we need more competition to Nvidia," he said.

More factories are under construction. All of the biggest chip makers are spending tens of billions of dollars on them, pacing their expansions with expectations that global chip sales will surpass \$1 trillion by 2030. TSMC has ramped up from about 10 million silicon wafers a year in 2016 to 16 million last year.

If Altman's plan were suc-

ways happens because quite often it turns out the demand you are building for wasn't real in the first place. Hence the

endless cycle." The industrv's current spurt is being aided by gov-

ernments across the globe that are pitching in, recognizing the importance of chips to their technological, economic and military supremacy. The U.S. is plowing \$39 billion of grants into new plants following the passage of the Chips Act two years ago, seeking to rebuild an industry that decamped for Asia in recent decades.

The scale of funding Altman is contemplating would dwarf the incentives being put

chip companies, Altman is set to Altman has appear at an talked of raising event later this month for Intrillions of tel's contract dollars for chip chip-making business. Intel production. is expected to be a recipient of

> money to be awarded in the coming weeks.

Chips Act grant

It is unclear how Altman would find the talent to staff dozens of new factories. The Semiconductor Industry Association expects 115,000 jobs to be created by the end of the decade, 58% of which risk going unfilled. And it is uncertain that he could source enough manufacturing equipment in a reasonable time frame. Lead times on some chip-making equipment are around two years.

11 tm 2 Minute Pizza My oven cooks a pizza in 2 minutes with NO warmup time. Watch the video. Patent pending and trademarked. Let's build a brand. 2MinutePizza.com 副

ANNOUNCEMENTS

TRAVEL





Taiwan Semiconductor, Samsung and Intel are the key makers of chips needed for AI systems. An Intel display in Shanghai.



THE WALL STREET JOURNAL.

CFO Network

Financial Leaders From the World's Most Influential Companies

A network connecting top executives in this wide-reaching role coming together to examine their biggest challenges and lead the way to a profitable tomorrow.

Scott Frisch, AARP Phil Boudreau, Abbott KC McClure, Accenture William Zerella, ACV Auctions Donald E. McGuire, ADP Edward J. McGowan, Akamai Technologies, Inc. Shane R. Tackett, Alaska Air Group, Inc. Reshma R. Dalia, Alliant Insurance Services, Inc. David Trick, Ambac Financial Group, Inc. Kael E. Reicin, American Cancer Society Rodney Smith, American Tower Corp. Serena Wolfe, Annaly Capital Management, Inc. Mark Matheos, Appian Corporation Sonia Webb, Avanade Carl Anderson, Axalta Coating Systems William M. Washington, Baker McKenzie Roland Reimink, BDO USA, LLP Jasmine Lee, Binance.US Mark Partin, BlackLine Jordan Licht, Burford Capital Howard I. Smith, C.V. Starr & Co., Inc. Julie Underwood, CalSTRS Tim Shannon, CAIS Patrick Goris, Carrier Jeremy Fox-Geen, Circle Internet Financial Scott Herren, Cisco Tom Berquist, Cloud Software Group Thomas J. Seifert, Cloudflare Oddone Incisa, CNH Industrial Stan J. Sutula, Colgate-Palmolive Dallas Clement, Cox Enterprises Raj Vennam, Darden Restaurants Janet Lewell, Deloitte Ray Carpenter, DIRECTV Jared DiPalma, Dow Jones Parag Agarwal, Dr. Reddy's Laboratories Ltd Tim Regan, DropBox, Inc. Jonathan C. Clark, Encore Capital Group, Inc. Kevin S. Ingram, Factory Mutual Insurance Company Oneal Bhambani, Flutterwave Rita Kale, Foundation Medicine Chuck E. McLaughlin, Fortive Corp. David Barry, Fortune Brands Innovations, Inc. Marc Charnas, GE Appliances Edward Harrington, Genentech Carolina Dybeck Happe, General Electric Anthony Pagano, Genmab Simone Nardi, Globalization Partners Mark D. McCaffrey, GoDaddy Christopher J. Waters, Goulston & Storrs PC Jim E. Stark, Green Plains Baris Oran, GXO Saurabh Tripathi, Highmark Health Adeel Manzoor, HERE Technologies Ken Goldman, Hillspire Becky Haight, HRCI Dr. Joydeep Goswami, Illumina Nilanjan Roy, Infosys Mary Hall, Ingevity Tim Nicholls, International Paper Joseph Wolk, Johnson & Johnson Olivier Leonetti, Johnson Controls Laurent Guerard, Kearney Trent M. Demulling, Kiewit Corporation Jill Timm, Kohl's Marc T. Macaulay, KPMG LLP Ana Bastiani-Posner, Kyowa Kirin, Inc. Lori A Macomber, Legend Biotech Diane J. Bessette, Lennar Harmit Singh, Levi Strauss & Co. Vinit Ajit Teredesai, LTIMindtree

Tom J. Fennimore, Luminar Ian F. Borden, McDonald's Eric Kutcher, McKinsey & Company Jonathan Halkyard, MGM Resorts International Amy Hood, Microsoft Corporation Andrew Kang, MicroStrategy, Inc. Jason J. Winkler, Motorola Solutions Lee McChesney, MSA Safety Andrew Wiechmann, MSCI Mark C. Thumser, MUFG Scott Leffler, Myriad Genetics Jerome Urvoy, Natixis IM Susan Panuccio, News Corp Dan Berenbaum, NI Stephen Ma, Nissan Stefanie Boles, NPower, Inc. Seun Salami, Nuveen Adam Barsky, NYPA Guido Torrini, OneTrust Edward Stelmakh, OptimizeRx Mike Shapiro, Option Care Health Vibhu Sharma, Pacific Life Insurance Company Brian LaRose, Petco Alan M. Schnaid, PetSmart Kevan Krysler, Pure Storage Penny Palmer, Randstad North America Janelle Hopkins, REA Group Ltd Sonalee Parekh, RingCentral, Inc. Dr. Ingmar Ritzenhofen, RWE Clean Energy Ewout Steenbergen, S&P Global, Inc. Amy Weaver, Salesforce Brandi Joplin, Sam's Club Jeremy Behler, Sargento Foods Hilary Maxson, Schneider Electric Stefano Gaggini, Schnitzer Steel Industries Warren J. Zaccaro, Securian Financial Group Henry Lyons, Sedgwick Rich Walker, Skillsoft Stephane Biguet, SLB Aldo J. Pagliari, Snap-on Incorporated Pat Keel, St. Jude Children's Research Hospital Rachel Ruggeri, Starbucks Coffee Company Eric Aboaf, State Street Corporation Martin O'Connor, Storyful Brian Wenzel, Synchrony Financial Shelagh Glaser, Synopsys Claire Bramley, Teradata Sean Maloney, The Auto Club Group Tucker H. Marshall, The J.M. Smucker Company The Nature Conservancy Michael Papadakis, The Ohio State University Dave Dowrich, TIAA David A. Martin, Titan International, Inc. Elena Gomez, Toast, Inc. Toyota Financial Services Eric R. Marchetto, Trinity Industries, Inc. Jennifer Hamann, Union Pacific Railroad Michael Leskinen, United Airlines Stefan E. Freiberg, U.S. Chamber of Commerce Omer F. Sultan, MD Anderson Cancer Center Guy Melamed, Varonis Anthony Skiadas, Verizon Lauren B. Dillard, Vista Equity Partners Dave Schulz, WESCO Andrew Krasner, Willis Towers Watson Thomas Ream, Workato Zane Rowe, Workday Chris L. Turner, Yum! Brands Suky Upadhyay, Zimmer Biomet Wetteny Joseph, Zoetis

Membership is by invitation: CFONetwork@wsj.com

THE WALL STREET JOURNAL.

© 2024 Dow Jones & Co., Inc. All rights reserved. 6DJ0249

For personal, non-commercial use only. Do not edit, alter or reproduce. For commercial reproduction or distribution, contact Dow Jones Reprints & Licensing at (800) 843-0008 or www.djreprints.com

B6 | Tuesday, February 13, 2024

BUSINESS & FINANCE



The deal boosts Gilead's liver portfolio, adding seladelpar, CymaBay's lead product candidate. Above, Gilead headquarters.

Gilead to Pay \$4.3 Billion For CymaBay Therapeutics

By COLIN KELLAHER

CvmaBav Therapeutics shares jumped nearly 25% and hit a record in early trading on Monday after the clinicalstage biopharmaceutical company agreed to be acquired by Gilead Sciences for \$4.3 bil-

Gilead is paying \$32.50 a share in cash for CymaBay, a roughly 27% premium to Friday's closing price of \$25.69 and well above CymaBay's prior record high of \$26.35 reached during Friday's session.

Shares of Newark, Calif.based CymaBay closed Monday up 25% at \$32.21, while shares of Foster City, Calif., biopharmaceutical company Gilead edged up 1% to \$74.45.

The deal, slated to close in the current quarter, bolsters Gilead's liver portfolio with the addition of seladelpar, CymaBay's lead product candidate, for the chronic and progressive liver disease primary biliary cholangitis.

Gilead's liver-disease portfolio, which includes the hepatitis drug Vemlidy, generated

sales of \$2.8 billion last year. CymaBay on Monday said that the U.S. Food and Drug Administration granted priority review to its application seeking approval of seladelpar for the management of primary biliary cholangitis including pruritus in adults without cirrhosis or with compensated cirrhosis who are inadequate responders or intolerant to ursodeoxycholic

acid.

The FDA grants priority review to medicines that have the potential to provide significant improvements in the treatment of a serious disease.

The designation shortens the review period.

CymaBay said the FDA set a target action date of Aug. 14 for the application, adding that the agency isn't currently planning to hold an advisory committee meeting to discuss the application.

Michelin Posts Flat 2023 Profit, **Sets Buyback**

€1B

Potential value of the

French tiremaker's

planned share

buyback

BY PIERRE BERTRAND

Michelin said it would buy back shares after it reported mostly flat earnings for 2023.

The French tiremaker said it made €1.98 billion, equiva-

net profit for the year, compared with €2 billion in the prior vear. Sales declined by nearly 1% year-to-year to €28.34 billion.

The results compare with expectations of €1.98 billion in net profit and

€28.51 billion in sales, according to a Visible Alpha consensus.

Michelin's 2023 operating income came to €2.65 billion, a 12% decrease compared with a vear ago

The company said that its mix and prices offset unfavorable market conditions, and that non-tire sales grew by 10%

THE WALL STREET JOURNAL.

For 2024, Michelin said that it was targeting more lent to about \$2.14 billion, in than €3.5 billion in segment

operating income at constant exchange rates and more than €1.5 billion in reported cash flow before acquisi-

tions. The company added that it would initiate a share buyback that it

said could be valued at up to €1 billion over the 2024-2026 period.

The company also declared a €1.35 dividend for the year, an increase of 8% compared with 2022.



Michelin said its mix and prices offset unfavorable market conditions. The company's non-tire sales grew 10%.

Everyone should be welcome at the table.

We're on a mission to provide a billion meals by 2030. Because over 30 million Americans don't know where their next meal is coming from. It could be anyone, even your neighbors. Let's break the cycle of hunger, together.



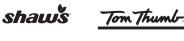
NourishingNeighbors.com

Nourishing Neighbors is a program of Albertson's Companies Foundation, a 501 (c)(3) designated nonprofit.









Randalls



VONS

THE WALL STREET JOURNAL.

MARKETS DIGEST

EQUITIES

S&P 500 Index

5021.84 ¥4.77, or 0.09%

Nov.

High, low, open and close for each

trading day of the past three months.

Last Year ago

18.44

1.90

22.82

18.13

2.01

Dow Jones Industrial Average

38797.38 125.69, or 0.33% Trailing P/E ratio 25.76 P/E estimate * High, low, open and close for each Dividend vield trading day of the past three months. All-time high 38797.38, 02/12/24

Current divisor 0.15172752595384 A CONTRACTOR OF THE OWNER OF THE OWNER OF THE OWNER 38700 Session high DOWN UP Session open 🕨 37700 Close Open 36700 Session low i i telet 35700 $+ \overset{\phi_{\varphi,\varphi}(\mu^{\varphi^{-1+\varphi^{\frac{1}{2}}}})}{=}$ 34700 65-day moving average 33700

Bars measure the point change from session's open

32700 Dec. Nov. Jan. Feb. *Weekly P/E data based on as-reported earnings from Birinyi Associates Inc.; †Based on Nasdag-100 Index

Major U.S. Stock-Market Indexes

			Latest					52-Week —			cha —
	High	Low	Close	Net chg	% ch	g	High	Low	% chg		3-yr. ann
Dow Jones											
Industrial Average	38927.08	38628.92	38797.38	125.69		0.33	38797.38	31819.14	13.3	2.9	7.2
Transportation Avg	16273.00	16173.78	16210.46	-5.04	-0.03		16695.32	13444.01	6.8	2.0	7.2
Utility Average	845.18	832.27	844 .72	10.29		1.23	975.39	783.08	-11.3	-4.2	-0.5
Total Stock Market	50363.38	50054.11	50106.44	24.52		0.05	50106.44	38697.55	20.1	4.9	6.3
Barron's 400	1101.11	1086.31	1097.14	10.83		1.00	1097.14	881.58	8.6	2.3	5.2
Nasdaq Stock Marke	et										
Nasdaq Composite	16080.07	15917.87	15942.55	-48.12	-0.30		15990.66	11138.89	34.1	6.2	4.2
Nasdaq-100	18041.45	17859.66	17882.66	-79.75	-0.44		17962.41	11830.28	43.0	6.3	9.0
S&P											
500 Index	5048.39	5016.83	5021. 84	-4.77	-0.09		5026.61	3855.76	21.4	5.3	8.5
MidCap 400	2844.57	2810.47	2834.34	25.87		0.92	2834.34	2326.82	6.2	1.9	3.7
SmallCap 600	1316.12	1290.61	1311.00	22.66		1.76	1339.63	1068.80	2.3	-0.6	0.3
Other Indexes											
Russell 2000	2052.00	2014.69	2045.26	35.27		1.75	2066.21	1636.94	5.4	0.9	-3.7
NYSE Composite	17385.22	17271.15	17332.46	56.59	1	0.33	17332.46	14599.05	8.0	2.8	4.1
Value Line	596.56	587.85	594.5 8	6.73	1	1.15	598.74	498.09	0.5	0.1	-1.9
NYSE Arca Biotech	5116.30	5066.79	5113.06	28.95	1	0.57	5538.12	4544.40	-7.7	-5.6	-6.4
NYSE Arca Pharma	992.62	983.79	990.19	-2.43	-0.24		993.90	791.91	17.2	8.8	11.8
KBW Bank	95.90	93.53	95.09	1.46		1.56	113.63	71.71	-16.3	-1.0	-4.3
PHLX [§] Gold/Silver	111.05	109.21	110.55	1.23		1.12	144.37	103.31	-9.8	-12.1	-7.9
PHLX [§] Oil Service	80.25	79.18	79.66	0.81		1.03	98.76	69.29	-14.8	-5.0	15.2
PHLX [§] Semiconductor	4644.04	4543.04	4560.04	-7.26	-0.16		4567.30	2892.39	49.2	9.2	12.3
Cboe Volatility	13.94	13.34	13.93	1.00		7.73	26.52	12.07	-31.5	11.9	-11.3
§ _{Nasdaq} PHLX							:	Sources: Facts	Set; Dow J	lones Mar	ket Dat

International Stock Indexes

Region/Countr	y Index	Close	Net chg	— Latest —	YTD % chg
World	MSCI ACWI	747.89	-0.04	-0.01	2.9
	MSCI ACWI ex-USA	313.25	0.46	0.15	-1.1
	MSCI World	3281.01	-0.41	-0.01	3.5
	MSCI Emerging Markets	996.06	0.53	0.05	-2.7
Americas	MSCI AC Americas	1900.83	-1.29	-0.07	4.8
Canada	S&P/TSX Comp	21067.30	57.70	0.27	0.5
Latin Amer.	MSCI EM Latin America	2542.26	9.79	0.39	-4.5
Brazil	Bovespa	128025.70		Closed	-4.6
Chile	S&P IPSA	3404.91	38.13	1.13	-1.8
Mexico	S&P/BMV IPC	57418.55	91.05	0.16	0.1
EMEA	STOXX Europe 600	487.46	2.63	0.54	1.8
Eurozone	Euro STOXX	488.36	3.11	0.64	3.0
Belgium	Bel-20	3715.85	39.26	1.07	0.2
Denmark	OMX Copenhagen 20	2553.29	-2.80	-0.11	11.8
France	CAC 40	7689.80	42.28	0.55	1.9
Germany	DAX	17037.35	110.85	0.65	1.7
Israel	Tel Aviv	1842.94	22.57	1.24	-1.2
Italy	FTSE MIB	31456.73	300.67	0.97	3.6
Netherlands	AEX	854.88	3.11	0.37	8.7
Norway	Oslo Bors All-Share	1455.66	11.43	0.79	-4.2
South Africa	FTSE/JSE All-Share	73722.10	298.80	0.41	-4.1
Spain	IBEX 35	9984.70	88.10	0.89	-1.2
Sweden	OMX Stockholm	897.93	7.18	0.81	-0.5
Switzerland	Swiss Market	11179.30	87.72	0.79	0.4
Turkey	BIST 100	9174.58	128.61	1.42	22.0
U.K.	FTSE 100	7573.69	1.11	0.01	-2.1
U.K.	FTSE 250	19203.93	141.61	0.74	-2.5
Asia-Pacific	MSCI AC Asia Pacific	167.23	-0.18	-0.11	-1.3
Australia	S&P/ASX 200	7614.90	-29.94	-0.39	0.3
China	Shanghai Composite	2865.90		Closed	-3.7
Hong Kong	Hang Seng	15746.58		Closed	-7.6
India	S&P BSE Sensex	71072.49	-522.99	-0.73	-1.6
Japan	NIKKEI 225	36897.42		Closed	10.3
Singapore	Straits Times	3138.30		Closed	-3.1
South Korea		2620.32		Closed	-1.3
Taiwan	TAIEX	18096.07		Closed	0.9
Thailand	SET	1389.30	0.93	0.07	-1.9

Percentage Gainers

-							
		— La	itest Sess	sion 🔶		- 52-Wee	k ——
Company	Symbol	Close	Net chg	% chg	High	Low	% chg
Beamr Imaging	BMR	9.95	7.84	371.56	34.94	0.91	
SU Group Holdings	SUGP	3.84	1.19	44.91	4.72	2.20	
ContextLogic	WISH	6.26	1.76	39.11	32.10	3.55	-76.3
T2 Biosystems	TTOO	6.49	1.60	32.72	142.00	3.36	-95.4
Children's Place	PLCE	16.39	3.89	31.07	47.09	8.30	-63.5
WeTrade Group	WETG	4.35	0.99	29.46	103.58	2.11	-95.3
Arm Holdings ADR	ARM	148.97	33.76	29.30	164.00	46.50	
Sagimet Biosciences	SGMT	8.01	1.77	28.37	20.71	2.13	
Genenta Science ADR	GNTA	4.00	0.86	27.38	7.08	3.11	-40.0
CervoMed	CRVO	13.97	2.98	27.12	14.60	4.14	43.1
Amtech Systems	ASYS	4.32	0.88	25.58	11.98	3.37	-54.3
CymaBay Therapeutics	CBAY	32.21	6.52	25.38	32.24	7.26	302.1
Telomir Pharmaceuticals	TELO	6.25	1.25	25.00	7.03	4.77	
WaveDancer	WAVD	2.74	0.54	24.29	14.30	1.10	-62.1
Neuraxis	NRXS	3.10	0.60	23.80	6.93	1.80	

Nasdaq Composite Index

15942.55 ¥ 48.12, or 0.30% High, low, open and close for each trading day of the past three months.

Last Year ago Trailing P/E ratio 31.72 23.63 P/E estimate ** 30.02 25.24 Dividend vield * 0.84 0.88 All-time high: 16057.44, 11/19/21

Tuesday, February 13, 2024 | **B7**





Late Trading

Jan.

Dec.

 ${\sf Most-active} \ {\sf and} \ {\sf biggest} \ {\sf movers} \ {\sf among} \ {\sf NYSE}, {\sf NYSE} \ {\sf Arca}, {\sf NYSE} \ {\sf Amer}.$ and Nasdaq issues from 4 p.m. to 6 p.m. ET as reported by electronic trading services, securities dealers and regional exchanges. Minimum share price of \$2 and minimum after-hours volume of 50,000 shares.

Most-active issues in late trading

Feb.

Last

22.85

22.51

1.49

All-time high 5026.61, 02/09/24

65-day moving average

Trailing P/E ratio

P/E estimate *

Dividend vield

Year ago

19.97

18.57

1.63

wost-active iss	uesi	Volume	aung				
Company	Symbol	(000)	Last	Net chg	After Hour % chg	High	Low
Intel	INTC	10,619.1	43.95	-0.08	-0.18	44.12	43.90
SPDR S&P 500 ETF Trus	t SPY	8,364.0	500.35	-0.63	-0.13	501.05	417.63
Snap	SNAP	5,836.4	11.65	0.01	0.09	11.71	11.62
Grab Holdings	GRAB	4,864.0	3.33	-0.01	-0.30	3.35	3.33
Marathon Oil	MRO	4,565.2	22.67	0.02	0.09	22.69	22.65
ZoomInfo Technologies	s ZI	4,482.7	19.65	3.63	22.66	20.71	15.24
Cisco Systems	CSCO	4,263.3	49.97	-0.02	-0.04	50.05	49.86
E2open Parent	ETWO	3,745.6	4.11		unch.	4.11	4.11
Percentage gai	ners.						
ZoomInfo Technologies	s ZI	4,482.7	19.65	3.63	22.66	20.71	15.24
JetBlue Airways	JBLU	1,637.3	7.13	1.06	17.46	7.13	6.05
Tripadvisor	TRIP	769.3	25.98	3.61	16.14	26.21	22.37
Aspen Aerogels	ASPN	112.0	14.38	1.98	15.97	14.95	12.40
Sana Biotechnology	SANA	88.1	6.70	0.40	6.35	6.70	6.18
And losers							
G1 Therapeutics	GTHX	784.8	2.79	-1.69	-37.72	4.68	2.50
Express	EXPR	275.3	2.85	-0.90	-24.00	4.30	2.53
Teradata	TDC	129.9	41.38	-7.41	-15.19	51.22	40.69
Cadence Design Systems	CDNS	621.0	287.21	-19.37	-6.32	309.47	270.30
Arista Networks	ANET	1,415.3	263.50	-17.38	-6.19	284.78	255.00

Trading Diary

Volume, Advancers, Decliners

	NYSE	NYSE Amer.
Total volume*	887,685,780	11,648,574
Adv. volume*	717,672,900	6,878,976
Decl. volume*	164,298,761	3,988,533
Issues traded	2,922	307
Advances	2,204	165
Declines	633	124
Unchanged	85	18
New highs	264	6
New lows	12	5
Closing Arms	0.81	0.60
Block trades*	4,025	130
	Nasdaq	NYSE Arca
Total volume*	5,458,497,228	283,413,977
Adv. volume*3	,865,760,302	193,774,931
Decl. volume*1	L,559,866,553	88,437,421
Issues traded	4,458	1,933
Advances	2,834	1,353
Declines	1,455	544
Unchanged	169	36
New highs	357	582
New lows	56	35
Closing Arms [†]	0.79	1.10
ciosing Anns	32,601	1,569

issues with the volume of shares rising and falling. Ar Arms of less than 1 indicates buying demand; above 1 indicates selling pressure.

Percentage Losers

			itest Sess			52-Wee	
Company	Symbol	Close	Net chg	% chg	High	Low	% chg
AN2 Therapeutics	ANTX	5.10	-14.90	-74.50	22.22	4.87	-64.1
TOP Financial Group	TOP	3.20	-2.19	-40.63	256.44	2.63	-11.1
MedAvail Holdings	MDVL	1.80	-1.23	-40.59	20.89	1.31	-88.9
AtlasClear Holdings	ATCH	7.00	-3.26	-31.77	11.90	4.50	-31.2
Rail Vision	RVSN	7.54	-2.99	-28.40	23.37	1.01	-31.2
Gryphon Digital Mining	GRYP	4.09	-1.62	-28.37	21.80	3.40	-76.9
Big Lots	BIG	3.86	-1.50	-27.99	17.44	3.47	-77.2
Safety Shot	SHOT	2.91	-0.90	-23.62	7.50	0.26	509.6
Hitek Global	HKIT	2.08	-0.62	-22.96	39.80	0.54	
Lakeshore Acquisition II	LBBB	8.75	-2.50	-22.22	11.76	7.90	-15.1
Fitell	FTEL	2.76	-0.70	-20.23	5.26	0.88	
Phoenix Biotech Acqn	PBAX	5.05	-1.28	-20.22	12.80	4.12	-51.9
MicroCloud Hologram	HOLO	17.08	-4.22	-19.81	113.00	1.50	-36.5
Direct Digital	DRCT	13.54	-3.28	-19.50	17.42	1.96	159.6
Singularity Future Tech	SGLY	3.75	-0.84	-18.28	8.20	3.31	-44.0

Ν	lost	Active	e Stocks

			Volume	% cha from -	- atost S	loccion-		ook—
	Company	Symbol	(000)	% chg from = 65-day avg	Close	% chg	High	Low
	Beamr Imaging	BMR	149,784	106066.9	9.95	371.56	34.94	0.91
1	Direxion Dly Semi 3 Bear	SOXS	135,675	50.5	4.34	0.70	24.09	4.09
	Arm Holdings ADR	ARM	110,831	1114.7	148.97	29.30	164.00	46.50
	Palantir Technologies	PLTR	107,651	58.0	25.05	2.75	25.53	7.19
	ProSh UltraPro Shrt QQQ	SQQQ	101,739	-15.8	11.26	1.26	42.57	10.97
	Marathon Digital	MARA	101,221	35.1	27.28	14.19	31.30	5.13
	Tesla	TSLA	95,073	-18.1	188.13	-2.81	299.29	152.37
	Millennium Group Intl	MGIH	87,108	62794.3	3.11	201.94	9.57	0.89
	Nikola	NKLA	73,408	-22.8	0.74	2.33	3.71	0.52
	Direxion Dly SCOND 3 BL	SOXL	71,575	10.4	39.15	-0.43	41.33	12.52

* Volumes of 100,000 shares or more are rounded to the nearest thousand



Get real-time U.S. stock quotes and track most-active stocks, new highs/lows, mutual funds and ETFs.

All are available free at WSJMarkets.com

Volume Movers Ranked by change from 65-day average

-	Company	Symbol	Volume (000)	% chg from = 65-day avg	Latest S Close	Session % chg	52-W High	eek Low
1	AllianzIM US LC Bf10 Jun	JUNT	1,018	12492	28.72	0.02	28.80	24.86
9	AllianzIM US LC Bf20 Feb	FEBW	4,066	12152	28.46	-0.04	32.27	24.38
0	AllianzIM US LC Bf10 Feb	FEBT	1,362	8 59 8	30.08	0.01	33.49	24.01
9	IQ Candriam Intl Eq	IQSI	838	5934	28.51	-0.18	28.66	24.54
7	AN2 Therapeutics	ANTX	5,650	5794	5.10	-74.50	22.22	4.87
3	TLGY Acquisition CI A	TLGY	309	4169	11.20		11.35	10.34
7	CymaBay Therapeutics	CBAY	70,445	4022	32.21	25.38	32.24	7.26
9	AllianzIM US LC Bf20 Jun	JUNW	1,019	4008	27.51		27.53	25.01
2	IQ 500 International ETF	IQIN	546	3886	32.40	0.19	33.40	28.73
2	AllianzIM US LC Bf20 Jul	JULW	1,229	3626	32.01	-0.25	32.09	26.93

* Common stocks priced at \$2 a share or more with an average volume over 65 trading days of at least 5,000 shares *t*Has traded fewer than 65 days

CURRENCIES & COMMODITIES

Currencies

Country/currency Americas Argentina peso Brazil real Canada dollar

Chile peso

Colombiapeso

Mexico peso

Uruguay peso

Asia-Pacific

Australiadollar

Hong Kong dollar

Kazakhstan tenge

Macau pataca

Malaysia ringgit

Pakistan rupee

Sri Lanka rupee

Sources: Tullett Pre

Taiwan dollar

New Zealand dolla

China vuan

India rupee Indonesia rupiah

Japan yen

Ecuador US dollar

U.S.-dollar foreign-exchange rates in late New York trading

			US\$vs,				US\$ vs,
		/on —	YTD chg			/lon —	YTD chg
	in US\$	per US\$	(%)	Country/currency	in US\$	per US\$	(%)
				Thailand baht	.02787	35.880	4.4
	0012	331.3000	2.8	Vietnam dong	.00004094	24425	0.6
		4.9537	2.1	Europe			
	.7435	1.3451	1.5	Czech Rep. koruna	.04265	23.447	4.8
	.001030	970.97	11.0	Denmark krone	.1445	6.9193	2.1
	.000256		1.0	Euro area euro	1.0773	.9283	2.5
-	.000220		unch	Hungary forint	.002784	359.15	3.5
	-	17.0695	0.6	iceland krona	.007267	137.61	1.2
		39.1800	0.3	Norway krone	.0952	10.4996	3.2
	.02772	J7.1000	0.5	Poland zloty	.2499	4.0022	1.7
				Sweden krona	.0962	10.4004	2.9
	.6530	1.5314	4.4	Switzerland franc	1.1419	.8757	4.0
	.1390	7.1935	1.1	Turkey lira	.0326	30.7194	4.2
	.1279	7.8167	0.1	Ukraine hryvnia		37.9500	-0.5
	.01205	82.994	-0.2	UK pound	1.2627	.7920	0.8
	.0000642	15575	1.2	Middle East/Afri	ica		
	.006696	149.35	5.9	Bahrain dinar	2.6532	.3769	-0.01
е	.002230	448.39	-1.5	Egypt pound		30.8915	
	.1241	8.0600	0.1	Israel shekel	.2733	3.6594	1.6
	.2099	4.7650	3.7	Kuwait dinar	3.2477	.3079	0.2
ar	.6130	1.6313	3.1	Oman sul rial	2.5975	.3850	unch
	.00358	279.500	-0.6	Qatar rial	.2744	3.644	0.01
	.0179	56.015	1.1	Saudi Arabia riyal	.2667	3.7502	
	.7438	1.3445	1.9	South Africa rand	.0529	18.9063	3.3
	.0007523	1329.30	2.7				
	.0031896	313.52			Close Net C	ihg %Chg \	/TD%Chg
	.03190	31.348	2.1	WSJ Dollar Index	98.47 0.	02 0.02	2.75
ebo	on, Dow Jon	es Market	Data				

Commodities

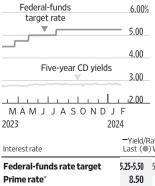
		Monday 52-Week								
	Close	Net chg	% Chg	High	Low	% Chg	% chg			
DJ Commodity	948.78	-1.38	-0.14	1035.63	930.59	-7.70	-0.94			
Refinitiv/CC CRB Index	273.31	-1.03	-0.38	290.29	253.85	0.19	3.59			
Crude oil, \$ per barrel	76.92	0.08	0.10	93.68	66.74	-4.02	7.36			
Natural gas, \$/MMBtu	1.768	-0.079	-4.28	3.575	1.768	-26.49	-29.67			
Gold, \$ per troy oz.	2018.20	-5.10	-0.25	2081.90	1808.80	8 .9 8	-2.14			

CRED	Т	MA	R	(ΕT	S

Consumer Rates and Returns to Investor

U.S. consumer rates

A consumer rate against its benchmark over the past year



2023 20)24	India	napolis, IN		888-8	888-873-342	
Interest rate		Rate (%) -) Week ago		Veek Ra 2 4	inge(%) 6 8 High	3-yr cho (pct pts	
Federal-funds rate target	5.25-5.50	5.25-5.50	4.50		• 5.50	5.25	
Prime rate*	8.50	8.50	7.75		• 8.50	5.25	
SOFR	5.31	5.32	4.55		5.40	5.26	
Money market, annual yield	0.50	0.50	0.39 🔹		0.64	0.40	
Five-year CD, annual yield	2.83	2.83	2.74		2.87	2.35	
30-year mortgage, fixed [†]	7.30	7.19	6.72		8.28	4.47	
15-year mortgage, fixed [†]	6.55	6.51	6.00		• 7.42	4.19	
Jumbo mortgages, \$766,550-plu	IS [†] 7.37	7.28	6.76		8.33	4.51	
Five-year adj mortgage (ARM	[†] 6.40	6.35	5.42		• 7.16	3.24	
New-car loan, 48-month	7.87	7.66	6.65		• 7.87	3.85	

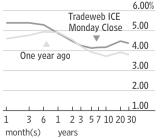
Bankrate.com rates based on survey of over 4,800 online banks. *Base rate posted by 70% of the nation's largest banks.† Excludes closing costs.

Selected rates 5-year CDs

801-627-0900 4.30 %
1 200
4.50%
800-908-6600
4.45%
800-274-5696
4.55%
800-968-3626
4.59%
888-873-3424

Sources: FactSet; Dow Jones Market Data; Bankrate.com

Treasury yield curve
Yield to maturity of current bills,
notes and bonds



maturity -

Sources: Tradeweb ICE U.S. Treasury Close; Tullett Prebon; Dow Jones Market Data

Corporate Borrowing Rates and Yields

Bond total return index	Close		d (%) — Week ago	— 52-V High	/eek — Low	Total Return (%) 52-wk 3-yr
U.S. Treasury, Bloomberg	2145.640	4.340	4.330	5.120	3.610	1.600 -3.708
U.S. Treasury Long, Bloomber	rg 3104.060	4.460	4.440	5.280	3.630	-4.521 -10.770
Aggregate, Bloomberg	2031.460	4.800	4.790	5.740	4.200	2.454 -3.373
Fixed-Rate MBS, Bloomber	g 2001.670	5.020	5.000	6.050	4.290	1.412 -3.368
High Yield 100, ICE BofA	3546.255	7.228	7.283	9.101	7.030	10.461 1.806
Muni Master, ICE BofA	585.725	3.21 4	3.233	4.311	2.801	3.063 -0.816
EMBI Global, J.P. Morgan	837.554	7.568	7.552	8.842	7.206	7.159 -3.265
S	ources: J.P. N	/lorgan; B	loomberg F	- ixed Inco	me Indice	s; ICE Data Services

,	major U.S. trading par
6.00%	18%



	Yen						-	~	-	M		left,
-18	_	1	1	I	1	1		T	1			
	20	023	3								202	24

Philippines peso Singapore dollar South Korea won

e s,	Forex Race Yen, euro vs. dollar; dollar vs. major U.S. trading partners
<u>.00%</u> 00	18%

For personal, non-commercial use only. Do not edit, alter or reproduce. For commercial reproduction or distribution, contact Dow Jones Reprints & Licensing at (800) 843-0008 or www.djreprints.com

B8 | Tuesday, February 13, 2024

COMMODITIES

interest

Chg

THE WALL STREET JOURNAL.

wsj.com/market-data/commodities

Settle

2762.20 2764.50 -2.10

103.70

103.77 104.05

103.43

Chq

27.10

35.90 486.642 36.90

> .05 28,358

.05

Source: FactSet

2867.10 28.20

interest

38,400

1,204

6,270

674

Contract

Low

March 18040.00 18121.50 ▲ 17911.25 **17965.00** -74.25 305,922 June 18260.00 18357.25 ▲ 18148.50 **18199.75** -72.50 1,985

 2017.20
 2060.90
 2015.80
 2055.00

 2042.90
 2082.90
 ▲
 2038.00
 2077.60

Hig<u>h hi</u>lo

Mini S&P Midcap 400 (CME)-\$100 x index 2819.00 2854.30 🔺 2815.50 2845.00

Mini Nasdaq 100 (CME)-\$20 x index

Mini Russell 2000 (CME)-\$50 x index

Mini Russell 1000 (CME)-\$50 x index March 2764.10 2779.50 ▲ 2762.20 U.S. Dollar Index (ICE-US)-\$1,000 x index

103.52 103.77

104.15

103.98

Open

March

March

March

June

June

Futures	Contracts
FULUIES	CUILLALLS

I MC			uc	U			
	М	letal & P	otr	مامىس	Euturo	c .	
					i uture	3	
	~		ntract		C	~	Open
	Open	High		Low	Settle	Chg	interest
	r-High (C		0 lbs				
Feb	3.7210	3.7260		3.7210	3.7285	0.0425	1,686
March	3.6895	3.7260		3.6670	3.7240	0.0425	128,985
	MX) -100 ti		er troy				
Feb	2025.50	2025.50		2011.60	2018.20	-5.10	413
March	2030.80	2031.10		2015.80	2023.40	-5.40	2,036
April	2038.20	2041.80		2025.40	2033.00	-5.70	337,554
June	2058.10	2061.40		2045.40	2053.00	-5.60	34,834
Aug	2076.40	2078.70		2063.50	2071.00	-5.50	21,188
Oct	2092.20	2095.50		2080.60	2087.90	-5.60	5,627
	um (NYM		oz.;\$				
Feb	898.00	898.00		898.00	893.50	27.60	14
March	862.50	905.50	V	858.00	896.60	27.30	19,828
	IM (NYM)	-50 troy oz	.;\$pe	r troy oz.			
Feb					891.10	19.70	55
April	880.90	900.60		878.30	897.10	18.90	78,487
	CMX) -5,00		\$ per				
Feb	22.650	22.955		22.650	22.709	0.181	244
March	22.630	23.150		22.575	22.767	0.173	84,559
	0il, Light		NYM				
March	76.60	77.09		75.54	76.92	0.08	199,432
April	76.54	77.00		75.49	76.82	0.05	302,460
May	76.37	76.83		75.39	76.65	0.04	172,854
June	76.13	76.55		75.18	76.39	0.04	173,824
July	75.80	76.21		74.90	76.04	0.03	97,316
Dec	73.61	73.95		72.82	73.77	0.06	182,358
	bor ULS		42,00				
March	2.9493	2.9502		2.8959	2.9196	0446	97,500
April	2.8591	2.8591		2.8123	2.8377	0336	66,783
	ne-NY RE						
March	2.3320	2.3738		2.3164	2.3673	.0278	84,600
April	2.5593	2.5980		2.5472	2.5912	.0225	81,602
Natura	I Gas (NY) MM				
March	1.805	1.863	V	1.732	1.768	079	276,984
April	1.841	1.890	V	1.770	1.800	085	197,582
Мау	1.959	2.003	V	1.887	1.918	074	195,638
July	2.309	2.367	V	2.272	2.293	061	90,587
Sept	2.399	2.429	V	2.340	2.362	056	73,392
Oct	2.460	2.512	V	2.423	2.444	058	104,297
				_			
		Agric	ultı	ıre Fut	ures		
Corn (C	BT) -5,000	bu conte r	orbu				
March	430.25	432.75		427.75	430.50	1.50	494,428
May	430.25	432.75	×	440.50	442.50	1.00	380,934
	442.00 (BT) -5,000				442.20	1.00	200,934
March	379.75	383.50	טט ואנ	a. 373.50	378.25	3.00	2,200
March May	368.25	378.75		368.25	378.25	2.50	2,200 844
			cont		512.15	2.50	044
	ans (CBT)		cents		1102.00	0.50	240.205
March	1183.75 1189.00	1196.75		1182.50	1193.00	9.50 7.75	240,205
May Soybe:	n Moal (1202.50	tonc	1188.75	1197.75	1.75	239,441

Sovbean Meal (CBT)-100 tons: \$ per ton.

347.10

47.34 47.81

603.00

605.75

602.75

Soybean Oil (CBT)-60,000 lbs.; cents per lb.

346.50

340.10

46.51

47.03

18.55

18.77

588.50

590.75

595.50

593.25

348.90

342.90

46.90

47.40

18.63

18.85

597.50

599.25

596.75

2.10 141,932

2.40 168,290

-.36 130,279

-.35 178,864

.75 133,849

... 116,591

8,714

1,840

78,040

-.30

-.23

598.75 -2.75 76.908

-2.75

347.10 355.90

Rough Rice (CBT)-2,000 cwt.; \$ per cwt. 19.19 ▲ 19.36 ▲

598.75 604.25

Wheat (KC)-5,000 bu.; cents per bu.

340.50

47.26 47.65

18.88 May 19.10 19.36 ▲ 18 Wheat (CBT)-5,000 bu; cents per bu.

596.25

601.50

600.50

March

March

March

March

March

May

May

May

Mav

March					oer Ib.		
	247.150	249.900		247.100	248.825	1.675	15,260
April	251.525	254.250		251.525	253.175	1.400	9,391
Cattle-	Live (CM	E) -40,000) lbs.	cents per l	b.		
Feb	184.625	184.900		183.750	184.250	375	10,836
April	186.650	187.575		185.525	185.925	800	121,140
Hogs-L	ean (CME	E)-40,000	lbs.;	cents per ll	Э.		
Feb	73.600	73.900		73.150	73.575	100	14,568
April	80.925	81.725		80.350	81.125	025	89,142
Lumbe	r (CME)-2	7,500 bd. 1	ft., \$	per 1,000 b	d. ft.		
March	554.00	556.50		551.00	552.50		5,410
May	578.00	579.00		574.00	574.00	-1.00	2,910
Milk (cr	ME)-200,0	00 lbs., ce	nts p	er Ib.			
Feb	16.15	16.23		16.14	16.21	.08	4,507
March	17.07	17.52		16.99	17.26	.28	5,788
Cocoa (ICE-US)-10	0 metric to	ons; \$	\$ per ton.			
March	5,868	5,958		5,773	5,860	-28	35,873
May	5,574	5,689		5,507	5,583	-16	109,141
Coffee	(ICE-US)-3	37,500 lbs	; cer	its per lb.			
March	195.35	198.65		192.05	195.60	70	36,390
May	190.50	194.05		187.75	191.15	35	114,777
			2,00	0 lbs.; cent			
March	23.95	23.99		23.52	23.56	46	
May	23.30	23.30		22.79	22.84	46	250,041
Sugar-	Domesti	ic (ICE-US	5)-11	2,000 lbs.; ().	
May					41.89		2,190
Cotton	(ICE-US)-	50,000 lb:	s.; ce	nts per lb.			
March	91.52	91.65		89.40	90.53	-1.25	40,025
May	91.99	92.44		90.15	91.30	92	101,241
Orango							
			,000) lbs.; cents			
March	369.80	369.80	,000	353.65	353.65	-20.00	4,587
			,000			-20.00 -20.00	
March	369.80	369.80 355.10		353.65 338.55	353.65 338.55		4,587 2,941
March May	369.80 355.00	369.80 355.10	st	353.65 338.55 Rate Fu	353.65 338.55 tures	-20.00	2,941
March May Ultra T i	369.80 355.00	369.80 355.10 Intere Bonds (st	353.65 338.55 Rate Fu	353.65 338.55 tures 0; pts 32nd	-20.00	2,941 %
March May Ultra T i March	369.80 355.00 reasury 125-310	369.80 355.10 Intere Bonds (126-150	st	353.65 338.55 Rate Fu - \$100,00 125-150	353.65 338.55 tures 0; pts 32nd 126-010	-20.00	2,941 % 1,665,858
March May Ultra T i March June	369.80 355.00 reasury 125-310 128-090	369.80 355.10 Intere Bonds (126-150 128-110	est CBT	353.65 338.55 Rate Fu - \$100,00 125-150 127-120	353.65 338.55 tures 0; pts 32nd 126-010 127-300	-20.00 Is of 100 6.0 6.0	2,941 % 1,665,858
March May Ultra T i March June	369.80 355.00 reasury 125-310 128-090	369.80 355.10 Intere Bonds (126-150 128-110	est CBT	353.65 338.55 Rate Fu - \$100,00 125-150	353.65 338.55 tures 0; pts 32nd 126-010 127-300	-20.00 Is of 100 6.0 6.0 %	2,941 % 1,665,858 1,402
March May Ultra Tr March June Treasu	369.80 355.00 reasury 125-310 128-090 ry Bonds	369.80 355.10 Intere Bonds (126-150 128-110 s (CBT)-\$	est CBT	353.65 338.55 Rate Fu - \$100,00 125-150 127-120 000; pts 32	353.65 338.55 tures 0; pts 32nd 126-010 127-300 cnds of 100	-20.00 Is of 100 6.0 6.0 %	2,941 % 1,665,858 1,402 1,421,903
March May Ultra Tr March June Treasu March June	369.80 355.00 reasury 125-310 128-090 ry Bonds 119-240 119-240	369.80 355.10 Intere Bonds (126-150 128-110 s (CBT)-\$ 120-040 120-040	е st свт 100,	353.65 338.55 Rate Fu - \$100,00 125-150 127-120 000; pts 32 119-130	353.65 338.55 tures 0; pts 32nd 126-010 127-300 tnds of 100 119-270 119-270	-20.00 s of 100 6.0 6.0 % 7.0 7.0 7.0	2,941 % 1,665,858 1,402 1,421,903
March May Ultra Ti March June Treasu March June Treasu March	369.80 355.00 reasury 125-310 128-090 ry Bonds 119-240 119-240 ry Notes 110-205	369.80 355.10 Intere Bonds (126-150 128-110 5 (CBT)-\$ 120-040 120-040 5 (CBT)-\$ 110-280	е st свт 100,	353.65 338.55 Rate Fu)- \$100,00 125-150 127-120 000; pts 32 119-130 119-150 000; pts 32 110-175	353.65 338.55 tures 0; pts 32nd 126-010 127-300 nds of 100 119-270 119-270 nds of 100' 110-230	-20.00 s of 100' 6.0 6.0 % 7.0 7.0 7.0 % 4.5	2,941 % 1,665,858 1,402 1,421,903 11,832 4,699,065
March May Ultra Ti March June Treasu March June Treasu March June	369.80 355.00 reasury 125-310 128-090 ry Bonds 119-240 ry Notes 110-205 111-085	369.80 355.10 Interee Bonds (126-150 128-110 35 (CBT)-\$ 120-040 5 (CBT)-\$ 110-280 111-145	est CBT, 100,	353.65 338.55 Rate Fu)-\$100,00 125-150 127-120 000; pts 32 119-130 000; pts 32 110-175 111-040	353.65 338.55 tures 0; pts 32nd 126-010 127-300 nds of 100 119-270 nds of 100 110-230 111-095	-20.00 ls of 100' 6.0 6.0 % 7.0 7.0 7.0 7.0 8 4.5 4.5	2,941 % 1,665,858 1,402 1,421,903 11,832 4,699,065
March May Ultra Ti March June Treasu March June Treasu March June 5 Yr. Tr	369.80 355.00 125-310 128-090 ry Bonds 119-240 119-240 ry Notes 110-205 111-085 easury N	369.80 355.10 Intere Bonds (126-150 128-110 s (CBT)-\$ 120-040 120-040 5 (CBT)-\$ 110-280 111-145 Votes (C	est CBT, 100,	353.65 338.55 Rate Fu - \$100,00 125-150 127-120 000; pts 32 119-130 119-150 000; pts 32 110-175 111-040 \$100,000;	353.65 338.55 tures 0; pts 32nd 126-010 127-300 tnds of 100 119-270 nds of 100 119-270 110-230 111-095 pts 32nds	-20.00 Is of 100' 6.0 6.0 % 7.0 7.0 7.0 7.0 % 4.5 4.5 of 100%	2,941 1,665,858 1,402 1,421,903 11,832 4,699,065 46,724
March May Ultra Ti March June Treasu March June 5 Yr. Tr March	369.80 355.00 reasury 125-310 128-090 ry Bonds 119-240 ry Notes 111-245 111-205 111-205 1107-057	369.80 355.10 Intere Bonds (126-150 128-110 5 (CBT)-\$ 120-040 120-040 5 (CBT)-\$ 110-280 111-145 Notes (C 107-112	est CBT, 100,	353.65 338.55 Rate Fu - \$100.00 125-150 127-120 000; pts 32 119-130 000; pts 32 110-175 111-040 \$100,000; 107-047	353.65 338.55 tures 0; pts 32nd 126-010 127-300 inds of 1000 119-270 nds of 100 119-270 nds of 100 111-095 pts 32nds, 107-080	-20.00 6.0 6.0 % 7.0 % 4.5 4.5 of 100% 3.2	2,941 % 1,665,858 1,402 1,421,903 11,832 4,699,065 46,724 5,829,648
March May Ultra Ti March June Treasu March June 5 Yr. Tr March June	369.80 355.00 125-310 128-090 ry Bonds 119-240 ry Notes 110-205 111-085 easury N 107-025	369.80 355.10 Intere Bonds (126-150 128-110 5 (CBT)-\$ 120-040 5 (CBT)-\$ 110-280 111-145 Votes (C 107-112 107-247	est CBT, 100, 100,(BT)-	353.65 338.55 Rate Fu 0-\$1000 125-150 127-120 000; pts 32 119-130 119-150 000; pts 32 2000; pts 32 2100; pts 32 110-175 111-040 \$100,000; 107-047 107-180	353.65 338.55 tures 0; pts 32nd 126-010 127-300 119-270 nds of 100 119-270 nds of 100 110-230 111-095 pts 32nds 107-080 107-212	-20.00 6.0 6.0 7.0 7.0 4.5 4.5 of 100% 3.2 3.2	2,941 % 1,665,858 1,402 1,421,903 11,832 4,699,065 46,724 5,829,648
March May Ultra Ti March June Treasu March June 5 Yr. Tr March June 2 Yr. Tr 2 June	369.80 355.00 reasury 125-310 128-090 ry Bonds 119-240 ry Notes 110-205 111-085 easury 107-210 easury N	369.80 355.10 Intere Bonds (126-150 128-110 5 (CBT)-\$ 120-040 5 (CBT)-\$ 110-280 111-145 Votes (C 107-112 107-247 Votes (C	est CBT, 100, 100,(BT)-	353.65 338.55 Rate Fu)-\$100,00 125-150 127-120 000; pts 32 119-130 010; pts 32 110-175 111-040 \$100,000; 107-104 107-104 \$200,000;	353.65 338.55 tures 0; pts 32nd 126-010 127-300 tnds of 100 119-270 nds of 100 110-230 111-095 pts 32nds 107-080 107-212 pts 32nds	-20.00 ls of 100 6.0 % 7.0 % 4.5 of 100% 3.2 3.2 of 100%	2,941 % 1,665,858 1,402 1,421,903 11,832 4,699,065 46,724 5,829,648 24,015
March May Ultra Ti March June Treasu March June 5 Yr. Tr March June 2 Yr. Tr March	369.80 355.00 reasury 125-310 128-090 ry Bonds 119-240 119-240 ry Notes 110-205 111-085 107-057 107-057 107-210 easury N 102-091	369.80 355.10 Intere Bonds (126-150 128-110 128-110 128-110 28 (CBT)-\$ 120-040 3 (CBT)-\$ 110-280 111-145 Notes (C 107-112 107-247 Notes (C 102-112	est CBT, 100, 100,(BT)-	353.65 338.55 Rate Fu 125-150 127-120 000; pts 32 119-150 000; pts 32 110-175 111-040 \$100,000; 107-047 107-180 \$200,000; 102-086	353.65 338.55 tures 0; pts 32nd 126-010 127-300 119-270 109-290 109-200 100-20	-20.00 ls of 100 6.0 % 7.0 % 4.5 4.5 of 100% 3.2 of 100% .6	2,941 % 1,665,858 1,402 1,421,903 11,832 4,699,065 46,724 5,829,648 24,015 3,947,405
March May Ultra Th March June Treasu March June 5 Yr. Tr March June 2 Yr. Tr March June	369.80 355.00 reasury 125-310 128-090 ry Bonds 119-240 119-240 ry Notes 110-055 107-057 107-210 easury N 102-057 102-270	369.80 355.10 Intere Bonds (126-150 128-110 5 (CBT)-\$ 120-040 120-040 3 (CBT)-\$ 110-280 111-145 Votes (C 107-112 107-247 Votes (C 102-112 102-283	est CBT, 100, 100, BT)-	353.65 338.55 Rate Fu 125-150 127-120 000; pts 32 119-130 119-150 000; pts 32 110-175 111-040 \$100,000; 107-047 107-180 \$200,000; 102-085	353.65 338.55 tures 0; pts 32nd 126-010 127-300 nds of 100 119-270 119-270 110-230 111-095 pts 32nds 107-080 107-212 pts 32nds 107-080 102-027	-20.00 is of 100 6.0 % 7.0 % 4.5 4.5 of 100% 3.2 3.2 of 100% .6 .9	2,941 % 1,665,858 1,402 1,421,903 11,832 4,699,065 46,724 5,829,648 24,015
March May Ultra Ti March June Treasu March June 5 Yr. Tr March June 2 Yr. Tr March June 30 Day	369.80 355.00 reasury 1 125-310 128-090 ry Bonds 119-240 ry Notes 110-205 easury 1 107-210 easury 1 107-210 easury 1 102-270 Federal	369.80 355.10 Intere Bonds (126-150 128-110 128-110 5 (CBT)-\$ 120-040 120-040 111-145 Votes (C 107-112 107-247 Notes (C 102-212 102-223 Funds (C	est CBT, 100, 100, BT)-	353.65 338.55 Rate FL - \$100,000 125-150 127-120 000; pts 32 119-130 119-130 119-130 119-130 110-145 111-040 \$100,000; 107-180 \$200,000; 107-180 \$200,000; 107-208 102-257 ->\$5,000,0	353.65 338.55 tures 0; pts 32nd 126-010 127-300 tnds of 100 119-270 nds of 100' 110-230 111-095 pts 32nds 107-212 pts 32nds 107-212 pts 32nds 102-200 00; 100 - d	-20.00 is of 100 6.0 % 7.0 % 4.5 4.5 of 100% 3.2 3.2 of 100% .6 .9	2,941 % 1,665,858 1,402 1,421,903 11,832 4,699,065 46,724 5,829,648 24,015 3,947,405 26,081
March May Ultra Ti March June Treasu March June 5 Yr. Tr March June 2 Yr. Tr March June 30 Day Feb	369.80 355.00 reasury 125-310 128-090 ry Bonds 119-240 119-240 119-240 119-240 110-205 111-085 easury N 107-057 107-057 107-057 107-057 107-207 102-091 102-270 Federal 94.6750	369.80 355.10 Intere Bonds (126-150 128-110 5 (CBT)-\$ 120-040 5 (CBT)-\$ 110-280 111-145 Notes (C 107-112 107-247 Notes (C 102-112 102-283 Funds (94.6750	est CBT 100, 100, BT)- BT)- CBT	353.65 338.55 Rate FU)-\$100.00 125-150 127-120 0000; pts 32 110-175 111-040 \$100.000; 107-047 107-180 \$200.000; 102-086 102-257)-\$5,000.00 ;\$4,6725	353.65 338.55 tures 0; pts 32nd 126-010 127-300 119-270 nds of 100 119-270 nds of 100 110-0230 111-095 pts 32nds 107-080 107-0212 pts 32nds 102-097 102-270 00;100-4 94.6750	-20.00 is of 100 6.0 % 7.0 % 4.5 4.5 of 100% 3.2 3.2 of 100% .6 .9	2,941 % 1,665,858 1,402 1,421,903 11,832 4,699,065 46,724 5,829,648 24,015 3,947,405 26,081 604,612
March May Ultra Ti March June Treasu March June 5 Yr. Tr March June 2 Yr. Tr March June 30 Day Feb April	369.80 355.00 reasury 125-310 128-090 ry Bonds 119-240 ry Notes 110-205 111-085 easury N 107-057 107-210 easury N 102-210 Federal 94.6750 94.7150	369.80 355.10 Interes Bonds (126-150 128-110 5 (CBT)-\$ 120-040 5 (CBT)-\$ 110-280 110-280 110-283 Votes (C 102-12 107-107-12 10-	est CBT, 100, 100,0 BT)- CBT	353.65 338.55 Rate FL)-\$100.00 125-150 127-120 000; pts 32 119-130 000; pts 32 110-175 111-040 \$100,000; 107-047 107-180 \$200,000; 102-086 102-257)-\$5,000,0 94.6725 '94.7100	353.65 338.55 tures 0; pts 32nd 126-010 127-300 inds of 100 119-270 nds of 100 119-270 nds of 100 110-230 110-230 107-080 107-082 102-097 102-097 102-097 00; 100-d 94.6750	-20.00 6.0 6.0 7.0 % 4.5 of 100% 3.2 3.2 of 100% 6.9 aily avg.	2,941 % 1,665,858 1,402 1,421,903 11,832 4,699,065 46,724 5,829,648 24,015 3,947,405 26,081 604,612
March May Ultra Ti March June Treasu March June 5 Yr. Tr March June 2 Yr. Tr March June 2 Yr. Tr March June 30 Day Feb April Three-I	369.80 355.00 reasury 1 125-310 128-090 ry Bonds 119-240 ry Notes 110-205 111-085 easury N 107-215 107-215 easury N 102-270 Federal 94.6750 94.7150 Month S	369.80 355.10 Intere Bonds (126-150 128-110 5 (CBT)-\$ 120-040 120-040 5 (CBT)-\$ 110-280 111-145 Notes (C 107-112 107-247 Notes (C 102-112 102-283 Funds (94.6750 94.7200 OFR (CM	est CBT 100, 100,0 BT)- CBT CBT	353.65 338.55 Rate FL - \$100,000 125-150 127-120 0000; pts 32 119-130 119-130 119-150 000; pts 32 110-175 111-040 \$100,000; 107-047 107-180 \$200,000; 102-257 - \$5,000,0 94.6725 9.47100 \$1,000,000	353.65 338.55 tures () pts 32nd 126-010 127-300 tnds of 100 119-270 nds of 100' 119-270 nds of 100' 110-230 111-095 pts 32nds 107-212 pts 32nds 107-212 pts 32nds 107-210 00;100 - d 94.750 0;100 - dail	-20.00 6.0 6.0 7.0 % 4.5 of 100% 3.2 3.2 of 100% 6.9 aily avg.	2,941 % 1,665,858 1,402 1,421,903 11,832 4,699,065 46,724 5,829,648 24,015 3,947,405 26,081 604,612 442,534
March May Ultra Ti March June Treasu March June 5 Yr. Tr March June 2 Yr. Tr March June 30 Day Feb April	369.80 355.00 reasury 125-310 128-090 ry Bonds 119-240 ry Notes 110-205 111-085 easury N 107-057 107-210 easury N 102-210 Federal 94.6750 94.7150	369.80 355.10 Interes Bonds (126-150 128-110 5 (CBT)-\$ 120-040 5 (CBT)-\$ 110-280 110-280 110-283 Votes (C 102-12 107-107-12 10-	est CBT 100, 100,0 BT)- CBT CBT	353.65 338.55 Rate FL)-\$100.00 125-150 127-120 000; pts 32 119-130 000; pts 32 110-175 111-040 \$100,000; 107-047 107-180 \$200,000; 102-086 102-257)-\$5,000,0 94.6725 '94.7100	353.65 338.55 tures 0; pts 32nd 126-010 127-300 inds of 100 119-270 nds of 100 119-270 nds of 100 110-230 110-230 107-080 107-082 102-097 102-097 102-097 00; 100-d 94.6750	-20.00 6.0 6.0 7.0 % 4.5 of 100% 3.2 3.2 of 100% 6.9 aily avg.	2,941 % 1,665,858 1,402 1,421,903 11,832 4,699,065 46,724 5,829,648 24,015 3,947,405 26,081 604,612 442,534 3,100
March May Ultra Ti March June Treasu March June 5 Yr. Tr March June 2 Yr. Tr March June 2 Yr. Tr March June 30 Day Feb April Three-I Nov	369.80 355.00 reasury (125-310 128-09 ry Bonds 119-240 119-240 ry Notes easury N 107-057 107-057 107-057 107-057 102-091 102-091 102-091 102-091 102-091 102-091 102-091 94.6750 94.6400	369.80 355.10 Interes Bonds (126-150 128-110 5 (CBT)-\$ 120-040 120-040 5 (CBT)-\$ 110-280 111-145 Votes (C 107-112 107-247 Votes (C 102-112 102-243 Votes (C 94.6750 94.6750 94.6400 OFR (CM	est CBT 100, 100,0 BT)- CBT CBT	353.65 338.55 Rate FU)-\$100.00 125-150 127-120 0000; pts 32 110-175 111-040 \$100.000; \$100.000; \$100.000; \$100.000; \$200.000; 102-086 102-257 0-\$5,000,00; 94.6725 94.4725	353.65 338.55 tures 0; pts 32nd 126-010 127-300 nds of 100' 119-270 nds of 100' 110-230 111-035 pts 32nds 107-080 107-212 pts 32nds 102-097 102-207-0 00;102-04ail 94.6375	-20.00 6.0 6.0 7.0 % 4.5 of 100% 3.2 3.2 of 100% 6.9 aily avg.	2,941 % 1,665,858 1,402 1,421,903 11,832 4,699,065 46,724 5,829,648 24,015 3,947,405 26,081 604,612 442,534

Contract Open High hilo Low Settle

Cattle-Eoodor (CME) E0.000 lbs : conto por lb

Japane	se Yen (d	CME) -¥12,5	500,000; \$ per	100¥		
Feb	.6711	.6722	.6697	.6700	0002	992
March	.6736	.6752	.6727	.6730	0002	275,421
Canadia	an Dollar	(CME)-C/	AD 100,000; \$	per CAD		
Feb	.7433	.7446	.7422	.7433	.0004	499
March	.7430	.7450	.7425	.7435	.0004	150,775
British	Pound (C	ME)-£62,5	500; \$ per £			
Feb	1.2635	1.2654	1.2608	1.2625	0004	2,05
March	1.2626	1.2657	1.2609	1.2627	0004	179,050
Swiss F	ranc (CM	IE)-CHF 12	5,000; \$ per Cl	HF		
March	1.1472	1.1501	1.1441	1.1458	0009	48,810
June	1.1572	1.1610	▼ 1.1552	1.1568	0009	500
Austral	ian Dolla	ar (CME)-	AUD 100,000;	\$ per AUD		
Feb	.6527	.6544	.6515	.6529	.0007	37

Cash Prices | wsj.com/market-data/commodities

These prices reflect buying and selling of a variety of actual or "physical" commodities in the marketplaceseparate from the futures price on an exchange, which reflects what the commodity might be worth in future months.

	Monday		Monday	
Energy Coal,C.Aplc.,12500Btu,1.2S02-r,w	73.250	Copper,Comex spot Iron Ore, 62% Fe CFR China-s Steel, HRC USA, FOB Midwest Mill-s	3.7285 *129.0 *900.0	Wheat,No.2 soft red,S Wheat - Hard - KC (USI Wheat,No.1soft white
Coal,PwdrRvrBsn,8800Btu,0.8S02-r,w	13.950	Battery/EV metals	10405	F
Metals		BMI Lithium Carbonate, EXW China, =99.2%-v,w BMI Lithium Hydroxide, EXW China, =56.5% -v,w	13425 11475	Beef,carcass equiv. inc
Gold, per troy oz Engelhard industrial Handy & Harman base	2020.00 2015.20	BMI Cobalt sulphate, EXW China, >20.5% -v,m BMI Nickel Sulphate, EXW China, >20.5% -v,m BMI Flake Graphite, FOB China, -100 Mesh, 94-95% -v,m	4448 3628 538	choice 1-3,600-900 ll select 1-3,600-900 ll Broilers, National comp
Handy & Harman fabricated	2236.87	Fibers and Textiles		Butter, AA Chicago-d Cheddar cheese, bbl, Ch
	*2031.65 *2023.50 2100.02 2120.21 2120.21 2442.61	Burlap,10-oz,40-inch NY yd-n,w Cotton,1 1/16 std Iw-mdMphs-u Cotlook 'A' Index-t Hides,hvy native steers piece fob-u Wool,64s,staple,Terr del-u,w	0.7700 0.8853 *97.40 n.a. n.a.	Cheddar cheese, blk, Ch Milk, Nonfat dry, Chicac Coffee, Brazilian, Comp Coffee, Colombian, NY Eggs, large white, Chica
Austria crown-e	1982.27	Grains and Feeds		Flour, hard winter KC-p Hams, 17-20 lbs, Mid-U
Austria phil-e Silver, troy oz. Engelhard industrial Handy & Harman base Handy & Harman fabricated	2120.21 22.8000 22.6150 28.2690	Bran,wheat middlings, KC-u,w Corn,No. 2 yellow,Cent IL-bp,u Corn gluten feed,Midwest-u,w Corn gluten meal,Midwest-u,w Cottonseed meal-u,w	110 4.0900 153.5 451.9 355	Hogs, Jowa-So. Minness Pork bellies, 12-14 lb M Pork loins, 13-19 lb Mid Steers, TexOkla. Choi Steers, feeder, Okla. Chi
	* <i>£</i> 17.9700 *22.6550	Hominy feed,Cent IL-u,w	170	Fats a
Coins,wholesale \$1,000 face-a Other metals LBMA Platinum Price PM	19039 *879.0	Meat-bonemeal,50% pro Mnpls-u,w Oats,No.2 milling,Mnpls-u Rice, Long Grain Milled, No. 2 AR-u,w Sorahum.(Milo) No.2 Gulf-u	293 4.5125 36.25 n.a.	Degummed corn oil, crud Grease,choice white,C Lard,Chicago-u
Distingues Francish and in destrict	000.0			

	Monda
Wheat,No.2 soft red,St.Louis-u Wheat - Hard - KC (USDA) \$ per bu-u Wheat,No.1soft white,PortId,OR-u	6.0850 6.3875 6.4750
Food	
Beef,carcass equiv. index	
choice 1-3,600-900 lbsu	279.55
select 1-3,600-900 lbsu Broilers, National comp wtd. avgu,w	269.94 1.2630
Butter,AA Chicago-d	2.7125
Cheddar cheese, bbl, Chicago-d	159.50
Cheddar cheese,blk,Chicago-d	158.50
Milk,Nonfat dry,Chicago lbd	120.00
Coffee,Brazilian,Comp-y	1.9121
Coffee,Colombian, NY-y	2.1458
Eggs,large white,Chicago-u	3.2050
Flour, hard winter KC-p	18.35
Hams,17-20 lbs,Mid-US fob-u Hogs,Iowa-So, Minnesota-u	0.77 75.83
Pork bellies, 12-14 lb MidUS-u	1.7828
Pork loins,13-19 lb MidUS-u	1.0723
Steers, TexOkla. Choice-u	181.81
Steers,feeder,Okla. City-u,w	287.13
Fats and Oils	•
Degummed corn oil, crude wtd. avgu,w	n.a.
Grease, choice white, Chicago-h	0.3500
Lard, Chicago-u	n.a.

Monday, February 12, 2024

Contract Open High hilo Low Settle Chg													
March	.6528	.6551	.6520	.6535	.0007	182,876							
Mexican Peso (CME)-MXN 500,000; \$ per MXN													
Feb .0584500001 12													
March	.05814	.05834	.05811	.05816	00002	264,377							
Euro (Cl	ME)-€125,	000;\$per€											
Feb	1.0796	1.0808	1.0759	1.0772	0014	2,746							
March	1.0801	1.0821	1.0772	1.0784	0014	720,061							
		Index	k Future	es									
Mini DJ	Industr	ial Average	e (CBT) -\$5	x index									
March	38713	39012 🔺	38679	38884	136	106,475							
June	39127	39403 🔺	39079	39286	142	547							
Mini S&	P 500 (0	:ME)-\$50 x ind	dex										
March	5042.50	5066.50 🔺	5031.50	5041.25	-2.75	2,306,960							
June	5099.75	5125.00 🔺	5090.50	5099.75	-2.50	52,230							

Bonds | wsj.com/market-data/bonds/benchmarks

Tracking Bond Benchmarks

Return on investment and spreads over Treasurys and/or yields paid to investors compared with 52-week highs and lows for different types of bonds

Total return	YTD to	otal		— Yi	ield (%	5) —	Total return	YTD total			Yield (%	
close	return	(%)	Index	Latest	Low	High	close	return (%)	Index	_	st Low	High
Broad N	larket B	loombe	rg Fixed Income Indice	S			Mortga	ge-Backed Bl	oomberg Fixed Income Ir	idices		
2031.46	-1.4		U.S. Aggregate	4.800	4.200	5.740	2001.67	-1.7	Mortgage-Backed	5.020	4.290	6.050
U.S. Cor	porate l	ndexes	Bloomberg Fixed Inco	me Indi	ices		1976.55	-1.7	Ginnie Mae (GNMA)	5.040	4.350	6.020
3076.21	-1.4	1	U.S. Corporate	5.310	4.990	6.430	1177.27	-1.7	Fannie mae (FNMA)	5.010	4.280	6.050
2977.92	-0.5		Intermediate	5.200	4.890	6.350	1819.38	-1.3	Freddie Mac (FHLMC)) 4.930	4.240	6.190
4081.73	-3.2	ĺ	Long term	5.520	5.160	6.600	585.73	-0.4	Muni Master	3.214	2.801	4.311
587.28	-1.9		Double-A-rated	4.860	4.320	5.760	416.64	-0.5	7-12 year	2.879	2.404	4.097
828.62	-1.2		Triple-B-rated	5.520	5.250	6.700	473.85	-0.4	12-22 year	3.536	3.294	4.742
High Yie	eld Bond	IS ICE Bo	ofA				447.08	-0.4	22-plus year	4.180	4.020	5.274
526.99		0.2	High Yield Constrained	1 7.822	7.620	9.560	Global (Government .	l.P. Morgan†			
508.29		0.3	Triple-C-rated	13.434	12.776	15.457	535.69	-1.5	Global Government	3.290	2.740	3.810
3546.26		0.1	High Yield 100	7.228	7.030	9.101	784.08	-2.3	Canada	3.610	2.880	4.260
459.01		0.6	Global High Yield Constraine	d 7.729	7.648	9.440	349.95	-1.8	EMU§	3.112	2.669	3.790
348.78		0.8	Europe High Yield Constraine	d 6.340	6.262	8.022	646.17	-2.1	France	3.010	2.540	3.630
U.S Age	ncy Bloo	mberg	Fixed Income Indices				457.93	-2.1	Germany	2.460	2.020	3.030
1775.32	-0.3		U.S Agency	4.650	4.130	5.390	277.26	-0.6	Japan	1.120	0.710	1.300
1571.77	-0.1		10-20 years	4.630	4.120	5.370	496.36	-2.5	Netherlands	2.720	2.260	3.320
3362.51	-2.5		20-plus years	4.860	4.300	5.740	780.42	-3.9	U.K.	4.370	3.510	4.880
2696.37	-1.0		Yankee	5.120	4.720	6.110	837.55	-1.3	Emerging Markets **	7.568	7.206	8.842
*Constrair ** EMBI G			dividual issuer concentrati	ions to 2	%; the	High Yie			onds † In local curren vices; Bloomberg Fixed Incor	,		

Global Government Bonds: Mapping Yields

Yields and spreads over or under U.S. Treasurys on benchmark two-year and 10-year government bonds in selected other countries; arrows indicate whether the yield rose(▲) or fell (▼) in the latest session

	Country/			Yield (%) ——		Spread Under/Over U.S. Treasurys, in b			points
Coupon (%)	Maturity, in years	Latest()-1	0 1 2 3	4 5 Previous	Month ago	Year ago	Latest	Prev	Year ago
4.250	U.S. 2	4.467		• 4.486	4.136	4.511			
4.000	10	4.170 🔻		• 4.186	3.949	3.743			
0.250	Australia 2	3.860 🔺		3.809	3.816	3.459	-60.8	-67.5	-105.2
3.000	10	4.171		• 4.138	4.084	3.715	0.6	-3.0	-2.3
2.500	France 2	2.767 🔻		2.769	2.650	2.932	-170	-171.5	-157.9
3.500	10	2.869 🔻		2.893	2.675	2.832	-129.7	-127.5	-90.6
2.500	Germany 2	2.704 🔻		2.713	2.516	2.760	-176	-177.1	-175.1
2.200	10	2.366 🔻		2.385	2.206	2.367	-179.	-178.3	-137.1
3.600	Italy 2	3.339 🔻	•	3.362	3.044	3.159	-112.9	-112.2	-135.2
4.200	10	3.916 🔻		3.964	3.724	4.211	-24.9	-20.3	47.3
0.100	Japan 2	0.116	•	0.116	0.001	-0.051	-435.2	-436.9	-456.2
0.600	10	0.724	•	0.724	0.591	0.491	-344.1	-344.3	-324.7
2.800	Spain 2	2.953 🔻	•	2.984	3.047	3.018	-151.4	-150.0	-149.3
3.550	10	3.283 🔻	٠	3.319	3.101	3.316	-88.3	-84.9	-42.1
3.500	U.K. 2	4.549 🔻		• 4.597	4.160	3.596	8.2	11.3	-91.5
4.250	10	4.059 🔻		• 4.087	3.799	3.399	-10.7	-8.1	-33.9
							Source: Tullett Prebon, Tra	deweb ICE U.S. Tre	easury Close

Corporate Debt

Prices of firms' bonds reflect factors including investors' economic, sectoral and company-specific expectations

Investment-grade spreads that tightened the most...

					—— Spre	ad*, in basis poi	nts ———		
Issuer	Symbol	Coupon (%)	Yield (%)	Maturity	Current	One-day change	Last week		
Nestle Holdings	NESNVX	5.250	4.61	March 13, '26	14	-13	n.a.		
New York Life Global Funding	NYLIFE	4.700	4.76	Jan. 29, '29	61	-13	73		

Platinum,Engelhard industrial	890.0	SoybeanMeal,Cent IL,rail,ton48%-u,w	368.30	Soybean oil,crude;Centl IL-u,w	0.4876
Palladium,Engelhard industrial	910.0	Soybeans,No.1 yllw IL-bp,u	11.7300	Tallow,bleach;Chicago-h	0.4100
Aluminum, LME, \$ per metric ton	*2180.5	Wheat,Spring14%-pro Mnpls-u	8.6500	Tallow,edible,Chicago-u	n.a.

KEY TO CODES: A=ask; B=bid; BP=country elevator bids to producers; C=corrected; D=CME; E=Manfra,Tordella & Brookes; H=American Commodities Brokerage Co; K=bi-weekly; M=monthly; N=nominal; n.a.=not quoted or not available; P=Sosland Publishing; R=SNL Energy; S=Platts-TSI; T=Cotlook Limited; U=USDA; V=Benchmark Mineral Intelligence; W=weekly; Y=International Coffee Organization; Z=not quoted. *Data as of 2/9 Source: Dow Jones Market Data

Borrowing Benchmarks | wsj.com/market-data/bonds/benchmarks

Money Rates

February 12, 2024

6.182 7.495 5.496

6.192 7.554 5.500

high

7.25 7.25 6.50

n.a. 5.54 4.70

5.32 5.40 4.55 -52-Week

Traded High Low

52-Week

low

Fannie Mae 30-year mortgage yields

Call money

90 days

Treasury

Notes on data:

MBS

6.199

6.203

Latest

7.25

n.a.

5.31

Latest

DTCC GCF Repo Index

Commercial paper (AA financial)

Secured Overnight Financing Rate

U.S. prime rate is the base rate on corporate loans posted by at least 70% of the 10 largest U.S. banks, and is effective July 27, 2023. Other prime rates aren't directly comparable; lending

prime rates aren't directly comparable; lending practices vary widely by location; Discount rate is effective July 27, 2023. Secured Overnight Financing Rate is as of February 9, 2024. DTCC GCF Repo Index is Depository Trust & Clearing Corp.'s weighted average for overnight trades in applicable CUSIPs. Value traded is in billions of U.S. dollars. Federal-funds rates are Tullett Prebon rates as of 5:30 p.m.ET.

Sources: Federal Reserve; Bureau of Labor Statistics; DTCC; FactSet; Tullett Prebon Information, Ltd.

Value

5.332 25.610 5.504 4.546

5.369 48.870 5.689 4.564

Other short-term rates

Week

ago

30 days

60 days

Key annual interest rates paid to borrow or lend money in U.S. and international markets. Rates below are a guide to general levels but don't always represent actual transactions.

	Inflation					Late	Week st ago	—52- High	WEEK— Low		Lat	Week est ago	—52 Higl	-WEEK— n Low
	Dec. inc lev		Chg Froi Nov. '23	. ,	Japan	1.475	1.475	1.475	1.475	Federal fu	nds			
U.S. consu	mor pric	o inda	av.		Policy Rate	es				Effective rate	5.3300	5.3300	5.3500	4.5800
	•			2.4	Euro zone	4.50	4.50	4.50	3.00	High	5.6500	5.6500	5.6500	4.9000
All items	306.		-0.10	3.4	Switzerland	2.25	2.25	2.25	1.50	Low	5.3100	5.3100	5.3300	4.5400
Core	311.	907	0.10	3.9	Britain	5.25	5.25	5.25	4.00	Bid	5.3100	5.3100	5.3300	4.5700
In	ternatio	onalı	rates		Australia	4.35	4.35	4.35	3.35	Offer	5.3300	5.3300	5.3700	4.5800
					Overnight	repurch	lase			Treasury b	ill auct	ion		
	Latest	Week ago	: - 52 High	-Week – Low	U.S.	5.34	5.35	5.48	4.55	4 weeks	5.280	5.28	5.840	3.190
		ugo	5		115	goveri	mont	ratos		13 weeks	5.230	5.23	5 5.345	4.675
Prime rate	s				0.5.	goven	iment	lates		26 weeks	5.065	5.04	5 5.350	4.620
U.S.	8.50	8.50	8.50	7.75	Discount									
Canada	7.20	7.20	7.20	6.70		5.50	5.50	5.50	4.75	Se	econda	ary mai	rket	

Key Interest Rates

Data are annualized on a 360-day basis. Treasury yields are per annum, on actively traded noninflation and inflation-indexed issues that are adjusted to constant maturities. Data are from weekly Federal Reserve release H.15

	Wee	ek Ended	— 52-W	eek —		Wee	k Ended	— 52-W	eek -
	Feb 9	Feb 2	High	Low		Feb 9	Feb 2	High	Lo
Federal fu	nds (eff	ective)			6-month	5.24	5.19	5.58	4
reactaria	5.33	5.33	5.33	4.57	1-year	4.84	4.76	5.46	4
).))	4.77	2-year	4.44	4.30	5.14	3
Commercia	al pape	r			3-year	4.21	4.08	4.97	3
Nonfinancial					5-year	4.10	3.93	4.86	3
1-month	5.30	5.32	5.34	4.53	7-year	4.13	3.97	4.90	3
2-month	5.28	5.27	5.37	4.60	10-year	4.13	4.01	4.87	3
3-month	n.a.	n.a.	5.40	4.68	20-year	4.44	4.34	5.20	3
Financial					Treasury yi	alds (s	econda	ry mark	(et)
1-month	5.32	5.32	5.43	4.58	1-month	5.27	5.27	5.62	-
2-month	n.a.	5.33	5.51	4.70	3-month	5.27	5.22	5.02 5.35	3
3-month	n.a.	5.25	5.53	4.73	6-month	5.05	5.00	5.34	4
Discount w	vindow	primar	v credi	t		5.05	2.00	7.54	4
	5.50	5.50	5.50	4.75	TIPS		4 74		
_					5-year	1.83	1.71	2.55	1
Treasury y maturities	ields at	consta	int		7-year 10-vear	1.86 1.89	1.73 1.76	2.47 2.45	1 1
1-month	5.48	5.51	5.81	3.74	20-year	2.02	1.70	2.49	1
	5.43	5.42			,				1
3-month	5.43	5.42	5.62	4.74	Long-term avg	2.12	2.03	2.59	

Notes on data:

Federal-funds rate is an average for the seven days ended Wednesday, weighted according to rates on broker trades; Commercial paper rates are discounted offer rates interpolated from sales by discounted averages of dealer bid rates on nationally traded certificates of deposit: Discount window primary credit rate is charged for discounts made and advances extended under the Federal Reserve's primary credit discount window program; rate is average for seven days ended Wednesday Infation-indexed long-term TIPS average is indexed and is based on the unweighted average bid yields for all TIPS with remaining terms to maturity of 10 years or more;

Sources: Federal Reserve; for additional information on these rate data and their derivation please see, https://www.federalreserve.gov/datadownload/Build.aspx?rel=H15

KeyCorp	KEY	3.400	6.26	May 20, '26	178	-9	163
Take-Two Interactive Software	ттwo	5.000	5.01	March 28, '26	54	-6	n.a.
Bank of America	BAC	4.250	4.99	Oct. 22, '26	52	-5	55
Commonwealth Bank of Australia	CBAAU	3.784	5.72	March 14, ′32	154	-5	162
Glencore Finance Canada	GLENLN	6.900	5.88	Nov. 15, '37	170	-5	n.a.
Royal Bank of Canada	RY	5.150	5.29	Feb. 1, '34	112	-5	114
And spreads that widen	ed the m	ost					
Toronto–Dominion Bank	TD	5.532	4.89	July 17, '26	43	74	46
International Business Machines	IBM	3.300	4.76	Jan. 27, ′27	52	51	50
Mercedes-Benz Finance North America	MBGGR	5 000	5 1 8	lan 11 '34	102	26	103

Mercedes–Benz Finance North America	MBGGR	5.000	5.18	Jan. 11, '34	102	20	103
JPMorgan Chase	JPM	4.850	5.37	Feb. 1, '44	89	17	85
Toyota Motor Credit	ΤΟΥΟΤΑ	4.650	4.77	Jan. 5, '29	65	15	64
Intesa Sanpaolo	ISPIM	7.800	7.16	Nov. 28, '53	280	12	284
Citigroup	с	4.125	5.21	July 25, '28	108	5	105
HSBC Holdings	HSBC	4.950	5.20	March 31, ′30	105	5	107

High-yield issues with the biggest price increases...

Issuer	Symbol	Coupon (%)	Yield (%)	Maturity	Bond Price Current	ce as % of face v One-day change	Last week
Dish DBS		7.750	31.40	July 1, '26	62.250	0.75	60.500
Hughes Satellite Systems		6.625	25.64	Aug. 1, '26	66.750	0.50	65.700
Bath & Body Works	BBWI	6.875	6.72	Nov. 1, ′35	101.250	0.38	99.750
Telecom Italia Capital	ΤΙΤΙΜ	6.000	6.77	Sept. 30, '34	94.250	0.33	93.847
Teva Pharmaceutical Finance Netherlands	i	3.150	5.74	Oct. 1, '26	93.750	0.25	93.423
Rakuten	RAKUTN	11.250	10.01	Feb. 15, '27	103.125	0.13	102.000
Genworth Financial	GNW	6.500	7.71	June 15, '34	91.500	0.11	90.188

...And with the biggest price decreases

	-						
Dish DBS		5.125	26.43	June 1, '29	41.000	-0.50	38.750
Navient	NAVI	5.625	8.85	Aug. 1, '33	79.625	-0.48	79.000
Telecom Italia Capital	ТІТІМ	7.200	7.16	July 18, '36	100.300	-0.20	99.875
Occidental Petroleum	ΟΧΥ	6.450	5.89	Sept. 15, '36	104.929	-0.19	104.938
Transocean	RIG	7.500	10.06	April 15, ′31	87.125	-0.13	87.750
Intesa Sanpaolo	ISPIM	5.710	6.18	Jan. 15, '26	99.157	-0.07	99.300

*Estimated spread over 2-year, 3-year, 5-year, 10-year or 30-year hot-run Treasury; 100 basis points=one percentage pt.; change in spread shown is for Z-spread. Note: Data are for the most active issue of bonds with maturities of two years or more

Source: MarketAxess

Dividend Changes

Company	Symbol	YId %	Amount New/Old	Frq	Payable / Record
Increased					
Ameren Corp	AEE	3.9	.67/.63	Q	Mar29/Mar13
Ametek	AME	0.7	.28/.25	Q	Mar28/Mar08
Atlas Energy Solutions	AESI	3.7	.21/.20	Q	Feb29/Feb22
CBL & Assocs Properties	s CBL	6.6	.40/.375	Q	Mar29/Mar15
Community Healthcare T	r CHCT	6.6	.4575/.455	Q	Mar01/Feb20
First BnCp Puerto Rico	FBP	3.8	.16/.14	Q	Mar08/Feb23
Primerica	PRI	1.3	.75/.65	Q	Mar12/Feb21
Victory Capital CI A	VCTR	3.5	.335/.32	Q	Mar25/Mar11
Warrior Met Coal	HCC	0.5	.08/.07	Q	Feb26/Feb20
Weyerhaeuser	WY	2.4	.20/.19	Q	Mar22/Mar08
KEY: A: annual; M: mont	hly; Q: qua	arterly	; r: revised;	SA: s	emiannual;

S2:1: stock split and ratio; SO: spin-off.

Company S	Symbol	Yld %	Amount New/Old	Frq	Payable / Record
Stocks					
Jianzhi Educ Tech ADR	JZ		1:3		/Feb15
Foreign					
AstraZeneca ADR	AZN	2.3	.985	SA	Mar25/Feb23
British Amer Tobacco ADR	BTI	9.5	.74306	Q	May07/Mar22
British Amer Tobacco ADR	BTI	9.5	.74306	Q	Aug07/Jun28
Essent Group	ESNT	2.1	.28	Q	Mar22/Mar13
Fortis	FTS	4.4	.4382	Q	Jun01/May17
Genpact	G	1.7	.1525	Q	Mar26/Mar11
Himalaya Shipping	HSHP		.01		Mar05/Feb22
Magna International	MGA	3.4	.475	Q	Mar08/Feb23
TELUS Corp.	TU	6.2	.2793	Q	Apr01/Mar11
Unilever ADR	UL	3.6	.4582	Q	Mar22/Feb23
	S	ources	FactSet; D	ow Jo	ones Market Data

*

Tuesday, February 13, 2024 | **B9**

THE WALL STREET JOURNAL.

BIGGEST 1,000 STOCKS

| How to Read the Stock Tables Footnotes:
 |
 | Net
Stock Sym Close Chg | Net
Stock Sym Close Chg
 | Net
Stock Sym Close Chg
 | Stock Sym Close Chg | Net
Stock Sym Close Chg | Stock Sym Close Chg
 | Stock Sym Close Chg |

--

--
---	---
The following explanations apply to NYSE, I-New 52-weel NYSE Arca, NYSE American and Nasdaq Stock I-New 52-weel	
 | ek low.
 | CrowdStrike CRWD 321.29 -8.05
CrownCastle CCI 108.19 -0.21 | FifthThirdBncp FITB 34.11 0.46
FirstCitizBcshA FCNCA 1492.01 -2.80
 | Incyte INCY 57.84 0.18
Informatica INFA 31.29 0.17
 | Markel MKL 1443.97 15.03
MarketAxess MKTX 226.69 3.37 | PTC PTC 178.54 -4.56
PVH PVH 129.61 1.85 | Sempra SRE 70.69 1.02
SentinelOne S 29.70
 | Travelers TRV 214.69 0.19
Trex TREX 92.26 1.13 |
| quotations that include primary market trades four quarters.
 |
 | Crown Holdings CCK 75.64 0.85 | FirstHorizon FHN 14.07 0.33
 | Infosys INFY 20.14 0.04
 | Marriott MAR 248.84 1.82 | Paccar PCAR 106.02 0.01 | ServiceIntl SCI 68.14 0.90
 | Trimble TRMB 54.69 2.18 |
|
 | neet continued listing
 | CubeSmart CUBE 43.67 -0.29
Cummins CUBE 43.67 -0.29
CMI 256.85 5.07 | FirstIndRity FR 54.07 -0.20
FirstSolar FSLR 157.22 5.72
 | IngersollRand IR 85.47 -0.43
Insulet PODD 192.11 -0.44
 | Marsh&McLen MMC 196.19 -1.72
MartinMarietta MLM 532.30 5.16 | PackagingCpAm PKG 168.21 -0.12
PalantirTech PLTR 25.05 0.67 | ServiceNow NOW 787.35-25.59
SharkNinja SN 52.36 1.34
 | Trip.com TCOM 40.00 0.41 TruistFinl TFC 36.01 0.17 |
| Cboe, NYSE National and Nasdaq ISE. standards
The list comprises the 1,000 largest If-Late filing
 |
 | Curtiss-Wright CW 228.64 -0.18
CyberArkSoftware CYBR 270.43-10.88 | FirstEnergy FE 37.77 0.46
FirstService FSV 165.90 -0.42
 | Intel INTC 44.03 0.72
I InteractiveBrkrs IBKR 98.16 0.10
 | MarvellTech MRVL 70.42 1.59
Masco MAS 73.25 0.64 | PaloAltoNtwks PANW 371.97 -4.93
ParamountB PARA 13.41 0.51 | Shell SHEL 64.15 0.41
SherwinWilliams SHW 310.42 -1.32
 | Twilio TWL0 71.18 -0.42
TylerTech TYL 434.85 -6.14 |
| Underlined quotations are those stocks with requirements.
 |
 | Cytokinetics CYTK 79.30 2.36 | Fiserv FI 144.23
FiveBelow FIVE 189.36 0.41
 | ICE ICE 135.46 -0.03
InterContinentIIHG 98.01 0.02
 | Masimo MASI 136.38 1.31
Mastercard MA 458.71 0.83 | ParamountA PARAA 22.74 1.99
ParkerHannifin PH 518.20 -3.18 | ShinhanFin SHG 33.46 0.31
ShockwaveMed SWAV 235.64 1.93
 | TysonFoods TSN 52.55 -0.03
UBS Group UBS 27.92 0.02 |
| large changes in volume compared with the
issue's average trading volume.
 | ted on primary market.
 | DEF | FleetCorTech FLT 270.96 -2.44
Flex FLEX 27.30 0.65
 | IBM IBM 186.16 -0.18
IntlFlavors IFF 80.32 0.38
 | MatchGroup MTCH 36.99 1.57
McCormickVtg MKCV 66.00 -1.95 | Parsons PSN 68.25 0.38 Paychex PAYX 122.10 -0.04 | Shopify SHOP 89.12 -1.60
SimonProperty SPG 145.70 -1.23
 | UDR UDR 35.57 0.20
UFP Inds UFPI 121.49 2.59 |
| Boldfaced quotations highlight those issues being reorgani
 | tcy or receivership or
nized under the
 | DTE Energy DTE 106.38 1.97
Danaher DHR 246.83 3.88 | Floor&Decor FND 111.82 3.16
FlutterEnt FLUT213.45 -3.40
 | IntlPaper IP 35.50 0.24
Interpublic IPG 32.04 1.26
 | McCormick MKC 66.07 1.42
McDonald's MCD 289.44 -0.03 | PaycomSoftware PAYC 191.70 1.70
Paylocity PCTY 174.95 8.82 | SimpsonMfg SSD 194.82 2.42
SiriusXM SIRI 5.03 0.13
 | U-Haul N UHAL/B 62.84 0.77
U-Haul UHAL 64.76 0.99 |
| whose price changed by 5% or more if their previous closing price was \$2 or higher. Bankruptcy Co assumed by su
 | Code, or securities such companies.
 | Darden DRI 165.35 -2.31
Datadog DD0G 134.85 -0.06 | FormentoEconMex FMX 141.90 0.26
FordMotor F 12.98 0.30
 | Intuit INTU 656.99 -1.17
IntuitiveSurgical ISRG 382.13 -6.09
 | McKesson MCK 494.48 -6.87 | PayPal PYPL 60.09 1.18
Pearson PSO 12.00 -0.01 | SiteOneLandscape SITE 163.12 2.42
SkechersUSA SKX 59.34 0.43
 | US Foods USFD 47.50 0.86 UWM UWMC 7.07 0.01 |
| Wall Street Journal stock tables reflect composite regular trac
 | ading as of 4 p.m. and
 | DaVita DVA 114.30 4.44
Dayforce DAY 72.74 2.05 | Fortinet FTNT 70.26 -0.18
 | InvitatHomes INVH 32.90 -0.17
 | Medtronic MDT 85.07 0.08 | PembinaPipeline PBA 33.90 0.33 | Skyworks SWKS 106.12 1.07
 | Uber UBER 69.12 -1.79 |
| changes in the closing prices from 4 p.m. the prev
 | evious day.
 | DeckersOutdoor DECK 844.67 -0.55
Deere DE 389.39 8.10 | Fortis FTS 39.45 0.39 Fortive FTV 83.14 0.44
 | IonisPharm IONS 50.38 -1.02
IronMountain IRM 68.83 0.20
 | MercadoLibre MELI 1733.23 -9.03
Merck MRK 125.34 -0.11 | PenskeAuto PAG 154.84 2.18
Pentair PNR 75.30 0.82 | SmithAO AOS 81.28 0.74
Smith&Nephew SNN 27.86 0.02
 | UiPath PATH 26.88 0.53 |
| Monday, February 12, 2024
 | Net
 | DellTechC DELL 86.62 0.42
DeltaAir DAL 40.58 0.07 | FortuneBrands FBIN 81.33 1.20
FoxA FOXA 30.44 0.67
 | ItauUnibanco ITUB 6.97 0.06
JKL
 | MetaPlatforms META 468.90 0.79
MetLife MET 68.55 1.05 | Penumbra PEN 270.01 -3.03
PepsiCo PEP 170.61 2.94 | Smucker SJM 129.74 1.84 Snap SNAP 11.64 0.53
 | UltaBeauty ULTA 525.06 2.43
Unilever UL 50.59 -0.02 |
| Charles Charles Charles
 | Stock Sym Close Chg
CRH CRH 73.84 0.05
 | DescartesSystems DSGX 88.09 -1.34
DeutscheBank DB 12.85 0.31 | FoxB FOX 28.01 0.56
Franco-Nevada FNV 109.23 0.39
 | JD.com JD 22.89 0.51
 | Mettler-Toledo MTD 1190.04 15.53
MicrochipTech MCHP 83.95 -1.49 | PerformanceFood PFGC 73.68 1.97
PermianRscs PR 13.98 0.55 | Snap-On SNA 267.74 5.31
Snowflake SNOW 232.16 -1.12
 | UnionPacific UNP 247.40 -2.05
UnitedAirlines UAL 43.02 0.69 |
|
 | CSX CSX 36.87 -0.02
CVS Health CVS 77.29 0.97
 | DevonEnergy DVN 42.24 0.65
DexCom DXCM 118.42 -2.05 | FranklinRscs BEN 28.11 1.01
FreeportMcM FCX 37.69 0.33
 | JPMorganChase JPM 175.79 0.78
Jabil JBL 140.46 0.69
 | MicronTech MU 85.70 0.14
Microsoft MSFT 415.26 -5.29 | PetroleoBrasil PBR 17.27 0.08
PetroleoBrasilA PBRA 16.77 0.11 | SOQUIMICH SQM 41.75 1.51
SoFiTech SOFI 8.33 0.20
 | UnitedMicro UMC 8.06 -0.05
UPS B UPS 147.45 1.19 |
| AECOM ACM 90.17 0.63 AstraZeneca AZN 61.41 -0.85 I Ca
 | CadenceDesign CDNS 306.58 -5.36
CaesarsEnt CZR 44.71 0.21
 | Diageo DEO 146.82 0.34 | FreseniusMedCare FMS 20.00 0.46
 | JackHenry JKHY 175.71 -0.22
JacobsSolns J 145.52
 | MicroStrategy MSTR 717.52 71.20
MidAmApt MAA 125.47 0.95 | Pfizer PFE 27.66 0.10 PhilipMorris PM 90.00 0.88 | Sony SONY 96.16 0.16
Southern SO 68.31 1.40
 | UnitedRentals URI 663.53 13.18
US Bancorp USB 41.07 0.89 |
| AES AES 10.88 0.42
Aflac AFL 78 51 0.28 AtmosEnergy ATO 114.00 0.89 Cal
 | CamdenProperty CPT 94.19 0.73
 | DiamondbkEner FANG 165.98 14.24 Dick's DKS 166.43 4.26 | GHI
 | JamesHardie JHX 39.21 0.28
 | Middleby MIDD 148.44 2.71
MitsubishiUFJ MUFG 9.40 | Phillips66 PSX 144.45 -1.21
PinnacleWest PNW 68.09 1.09 | SoCopper SCC0 80.28 0.92
SouthwestAir LUV 32.79 0.30
 | US Steel X 45.71 -0.58
UnitedTherap UTHR 216.25 3.91 |
| AGCO AGCO 110.07 1.03
Ansys ANSS 337.88 -4.40 Autoliv ALV 110.94 0.94 Ca
 | CampbellSoup CPB 42.47 0.48
 | DigitalRealty DLR 143.80 -3.39
DiscoverFinSvcs DFS 110.50 1.32 | GE HealthCare GEHC 83.17 1.83
GFLEnvironmental GFL 35.24 0.01
 | JazzPharm JAZZ 124.24 0.81
JefferiesFinl JEF 41.39 0.55
 | MizuhoFin MFG 3.64 0.01
Mobileye MBLY 27.76 0.05 | Pinterest PINS 35.51 -1.36
PioneerNatRscs PXD 229.34 2.12 | SouthwesternEner SWN 6.53 0.10
Splunk SPLK 154.42 -0.12
 | UnitedHealth UNH 517.64 -0.58
UnitySoftware U 34.10 0.28 |
| APA APA 30.48 0.61
ASE Tech ASX 9.58 -0.04 AutoZone AZO 2703.88 23.88 Ca
 | CIBC CM 45.56 0.46
CanNtIRIwy CNI 128.38 -0.19
 | Disney DIS 109.29 0.90
DocuSign DOCU 51.57 0.39 | GSK GSK 41.07 -0.84
Gallagher AJG 235.62 -3.22
 | J&J JNJ 157.85 1.09
JohnsonControls JCI 55.46 -0.04
 | Moderna MRNA 89.00 1.59
MolinaHealthcare MOH 392.63 3.96 | PlainsAllAmPipe PAA 15.77 0.37
PlainsGP PAGP 16.49 0.28 | Spotify SPOT 234.68 -6.09
 | UnivDisplay OLED 182.60 -1.14
I UniversalHealthB UHS 164.55 2.17 |
| ASML ASML 929.21-20.39
AT&T T 17.02 0.18
Avalonbay AVB 174.36 -0.27 Car
Avalonbay AVB 174.36 -0.27 Car
 | CanadianNatRscs CNQ 61.04 0.22 CdnPacKC CP 84.38 -0.93
 | DolbyLab DLB 79.85 -0.43
DollarGeneral DG 136.14 0.93 | Gaming&Leisure GLPI 45.58 -0.14
Gap GPS 20.56 0.50
 | JonesLang JLL 179.28 2.29
JuniperNetworks JNPR 37.00 -0.03
 | MolsonCoorsB TAP 62.11 1.88 | Pool POOL 392.90 6.25
Primerica PRI 238.60 -3.86 | StanleyBlackDck SWK 91.00 2.06
Stantec STN 80.84 -0.54
Stanbucka SPUN 05 47 1.83
 | UnumGroup UNM 48.45 0.72
VICI Prop VICI 29.71 -0.01 |
| Avantor AVTR 22.56 -0.65 Ca
 | CapitalOne COF 137.48 2.31
CardinalHealth CAH 103.62 -1.33
 | DollarTree DLTR 142.83 3.33
DominionEner D 45.22 0.52 | Garmin GRMN 123.62 0.35
Gartner IT 450.97-12.55
 | KB Financial KB 51.70 0.38
KBR KBR 53.98 0.02
 | monday.com MNDY 212.01-23.91 Mondelez MDLZ 73.50 0.33 | PrincipalFinl PFG 78.94 0.74 | Starbucks SBUX 95.47 -1.83 StateStreet STT 73.60 0.76
 | VailResorts MTN 227.79 3.73 |
| AcadiaHealthcare ACHC 83.79 1.73 AcadiaHealthcare ACHC 83.79 1.73
 | Carlisle CSL 350.51 4.40
 | Domino's DPZ 427.29 2.20
Donaldson DCI 67.79 0.42 | GenDigital GEN 21.90 0.55
Generac GNRC 130.47 3.56
 | KE Holdings BEKE 13.61 0.23
KKR KKR 97.62 0.59
 | MongoDB MDB 487.99-12.91
MonolithicPower MPWR 729.87-22.44 | ProcoreTech PCOR 73.28 -1.35
Procter&Gamble PG 157.11 -0.31 | SteelDynamics STLD 123.81 -1.18
Stellantis STLA 24.50 0.09
 | Vale VALE 13.43 0.17
ValeroEnergy VLO 142.53 -0.53 |
| Accenture ACN 307.43 4.24
AcuityBrands AYI 241.49 1.19 BHP Group BHP 60.45 0.27 Ca
 |
 | DoorDash DASH 118.44 -0.87 | GeneralDynamics GD 269.44 -0.70
GeneralElec GE 140.17 0.89
 | KLA KLAC 648.05 -1.75
KarunaTherap KRTX 318.57 1.43
 | MonsterBev MNST 55.93 0.27
Moody's MCO 401.09 -4.08 | Progressive PGR 182.36 -0.36
Prologis PLD 132.05 -0.43 | Steris STE 224.94 0.67 Stevanato STVN 33.13 0.53
 | Vaxcyte PCVX 76.41 1.60
VeevaSystems VEEV 218.46 1.70 |
| Adobe Abbe 611.34-17.37 BP BP 36.43 0.07 Ca
 | Carnival CUK 14.13 0.20
 | Dover DOV 161.97 1.44 Dow 54.79 0.80 | GeneralMills GIS 63.08 0.74
 | Kaspi.kz KSPI 87.02 -2.59
 | MorganStanley MS 86.87 0.98
Morningstar MORN 282.67 1.04 | PrudentialFinl PRU 107.23 1.65
Prudential PUK 20.85 0.31 | StifelFinancial SF 76.76 0.44
STMicroelec STM 45.86 -0.40
 | Ventas VTR 45.28 -0.25
Veralto VLTO 83.50 1.37 |
| Aegon AEG 5.81 0.02 Baidu BIDU 106.71 1.02 Ca
 | CarrierGlobal CARR 56.04 0.03
Carvana CVNA 55.28 2.15
 | DrReddy'sLab RDY 75.51 1.38
DraftKings DKNG 43.61 0.23 | GeneralMotors GM 39.28 0.72
Genmab GMAB 27.49 -0.35
 | Kellanova K 54.65 1.16
Kenvue KVUE 19.59 0.26
 | Mosaic MOS 30.59 0.67 | PublicServiceEnt PEG 59.33 0.91
PublicStorage PSA 281.34 -2.73 | Stryker SYK 341.09 -0.87
SumitomoMits SMFG 10.27 0.07
 | VeriSign VRSN 195.84 -2.54
VeriskAnalytics VRSK 247.13 -3.48 |
| AerCap AER 77.71 0.44 BakerHughes BKR 29.50 0.65 Cas
 | CaseysGenStores CASY 285.07 -1.37
Catalent CTLT 56.99 0.28
 | Dropbox DBX 32.44 -0.72
DukeEnergy DUK 92.65 0.96 | Gentex GNTX 35.16 -0.16
GenuineParts GPC 145.14 1.96
 | KeurigDrPepper KDP 31.32 0.17
KeyCorp KEY 14.13 0.24
 | MotorolaSol MSI 320.09-10.80
MurphyUSA MUSA 395.28 1.57 | PulteGroup PHM 105.68 2.58
PureStorage PSTG 44.51 -0.24 | SunComms SUI 125.91 0.41
 | Verizon VZ 40.10 0.38
VertexPharm VRTX 418.53 -4.38 |
| AgilentTechs A 132.31 -1.03 BBVA BBVA 10.00 0.08 Ca
 | Caterpillar CAT 321.63 4.47
Celanese CE 151.66 2.74
 | Duolingo DUOL 189.34 -2.40
DuPont DD 68.47 0.79 | Gerdau GGB 4.28 0.05
GileadSciences GILD 74.45 0.78
 | KeysightTech KEYS 159.07 -2.45
KimberlyClark KMB 120.07 0.26
 | NICE NICE 221.37 0.27
NIO NIO 6.08 0.15 | Qiagen QGEN 43.82 -0.67
Qorvo QRV0 113.73 1.41 | SunLifeFinancial SLF 52.83 -0.26 SuncorEnergy SU 32.37 0.24
 | Vertiv VRT 61.32 -2.20
Viatris VTRS 11.95 0.27 |
| AirProducts APD 222.59 2.75 BancodeChile BCH 22.45 0.07 Ce
 | CelsiusHldg CELH 59.25 0.86
Cemex CX 7.79 0.13
 | Dynatrace DT 52.42 -1.38
elfBeauty ELF 171.91 -2.61 | GitLab GTLB 72.80 -4.80
GlobalPayments GPN 137.75 1.75
 | KimcoRealty KIM 19.81 -0.27
KinderMorgan KMI 16.78 0.17
 | NNN REIT NNN 39.99 0.29
NRG Energy NRG 51.76 -0.61 | Qualcomm QCOM 153.10 2.10 | Lagrandow SMCI 773.01 32.72
Suzano SUZ 10.91 0.25
 | VinFastAuto VFS 5.36 0.11 |
| AkamaiTech AKAM 128.15 -0.17 BcoSantChile BSAC 18.28 -0.03 Ce
 |
 | EMCOR EME 243.52 -1.63 | GlobalFoundries GFS 55.82 -0.12
 | KinsaleCapital KNSL 415.41 -3.68
Klaviyo KVYO 30.78 0.51
 | NVR NVR 7617.24169.25
NXP Semicon NXPI 236.68 3.13 | QuantaServices PWR 211.60 1.49
QuestDiag DGX 130.01 3.27 | SynchronyFinl SYF 39.53 0.80
Synopsys SNPS 568.93 -6.37
 | Visa V 275.07 -1.36 |
| Albertsons ACI 21.27 0.07 BanColombia CIB 31.53 -0.05 Ce
 | Centene CNC 77.91 0.58
 | EOG Rscs EOG 112.85 1.80 | Globant GLOB 240.01 -2.98
GlobeLife GL 126.33 0.39
 | Knight-Swift KNX 60.23 0.44
 | Nasdaq NDAQ 56.83 -0.42 | RS | Sysco SYY 80.04 0.49
 | Vistra VST 42.81 -0.42
Vodafone VOD 8.20 0.14 |
|
 |
 | |
 |
 | | |
 | |
| AlexandriaRIEst ARE 117.95 1.75 BankMontreal BMO 93.83 1.19 Ce
 | CenterPointEner CNP27.750.22CentraisElBras EBR8.840.05
 | EPAM Systems EPAM 290.76 4.49
EQT EQT 34.93 0.60 | GlobusMedical GMED 52.30 -0.06
GoDaddy GDDY 112.31 -0.61
 | Philips PHG 20.65 0.05 KoreaElecPwr KEP 7.76 0.08 KoreaElecPwr KEP 24.24 0.29
 | Natera NTRA 70.97 1.23 NationalGrid NGG 64.58 0.36 NatiWest NWG 5.34 -0.08 | RBC Bearings RBC 268.50 2.32 | Τυν
 | VoyaFinancial VOYA 68.84 -0.98
VulcanMatIs VMC 240.13 0.13 |
| AlexandriaRIEst ARE 117.95 1.75 BankMontreal BMO 93.83 1.19 Ce Alibaba BABA 73.14 1.12 BankNv Mellon BK 55.62 0.40 i Ce AlignTech ALGN 302.44 6.07 BankNovaScotia BNS 47.39 0.39 Ch
 | CentraisElBras EBR8.840.05CerevelTherap CERE43.100.22CharlesRiverLabs CRL225.783.56
 | |
 | KoreaElecPwr KEP 7.76 0.08 KraftHeinz KHC 36.36 0.39 Kroger KR 45.84 0.43
 | NationalGrid NGG 64.58 0.36 NatWest NWG 5.34 -0.08 NetApp NTAP 90.66 0.81 | RB Global RBA 68.14 -0.50 RELX RELX 42.08 -0.40 | T U V TAL Education TAL 14.36 0.77 TC Energy TRP 38.31 0.78
 | |
| AlexandriaRIEst ARE 117.95 1.75 BankMontreal BMO 93.83 1.19 Ce
Alibaba BABA 73.14 1.12 BankWr Mellon BK 55.62 0.40 i Le
AlignTech ALGN 302.44 6.07 Barclays 87.39 0.39 Ch
I Allegion ALLE 133.57 1.66 Barclays BCS 7.32 Ch
 | CentraisElBras EBR 8.84 0.05
CerevelTherap CERE 43.10 0.22
 | EQT EQT 34.93 0.60
EagleMaterials EXP 246.37 3.15 | GoDaddy GDDY 112.31 -0.61
GoldFields GFI 13.70 0.22
 | KoreaElecPvr KEP 7.76 0.08 KraftHeinz KHC 36.36 0.39 Kroger KR 45.84 0.43 LKQ LKQ 49.17 1.23 LPL Financial LPLA 251.44 3.31
 | NationalGrid NGG 64.58 0.36 NatWest NWG 5.34 -0.08 NetApp NTAP 90.66 0.81 NetEase NTES 108.05 1.43 Netflix NFLX 557.85 -3.47 | RB Global RBA 68.14 -0.50 RELX RELX 42.08 -0.40 RPM RPM 109.53 1.72 RTX RTX 91.14 0.63 | TAL Education TAL 14.36 0.77
 | VulcanMatls VMC 240.13 0.13 W X Y Z WEC Energy WEC 78.37 0.82 |
| AlexandriaRIEst ARE 117.95 1.75 BankMontreal BMO 93.83 1.19 Cc Alibabab BBAB 73.14 1.12 BankNY Mellon BK 55.62 0.40 i Cc AlignTech ALGN 302.44 0.73 BankNY Mellon BK 57.32 0.39 Ch Allegion ALEN 302.44 0.73 BarkNY Mellon BK 57.32 Ch Allegion ALLE 133.57 1.66 Barclays BCS 7.32 Ch AllistatE mergy LNT 48.46 0.53 Barth&BodyWks BBW 44.74 0.02 Ch
 | CentraisElBras B.8 0.05 CerevelTherap CERE 43.10 0.22 charlesRiverLabs CRL 225.78 3.56 CharterComms CHTR 297.91 6.76
 | EQT EQT 34.93 0.60 EagleMaterials EXP 246.37 3.15 EastWestBwc FURS 71.63 2.22 EastGroup EGP 1805 | GoDaddy GDDY 112.31 -0.61 GoldFields GFI 13.70 0.22 GoldmanSacks GS 392.64 8.38 Grab GRAB 3.34 -0.09 Graco GGS 88.14 -0.02 Grainger GWW 947.21-11.80
 | KoreaElecPwr KEP 7.76 0.08 KraftHeinz KHC 36.36 0.37 Kroger KR 48.84 0.43 LKQ LQ 49.17 1.23 LPL Financial LPLA 251.44 3.31 1.42 LabGorpAlmerica LHL 211.26 1.42
 | NationalGrid MGG 64.58 0.36 NatWest NWG 5.34 -0.08 NetApp NTAP 90.66 0.81 NetEase NTES 10.80 1.43 Netfix NELX 557.85 -3.47 Neurocrime NBIX 130.43 -1.87 NewOrimitaEduc DU 90.87 2.88 | RB Global RBA 68.14 -0.50 RELX RELX 42.08 -0.40 RPM RPM 109.53 1.72 RTX RTX 91.14 0.63 I RalphLauren RL 17.788 2.79 AgymondJames RJF 117.03 2.15 | TAL Education TAL 14.36 0.77 TC Energy TRP 38.31 0.78 TD Synnex SNX 101.90 0.76 TE Connectivity TEL 143.29 -0.76 Telus TU 17.62 0.06
 | VulcanMatis VMC 240.13 0.13 W X Y Z WEC Energy WEC 78.37 0.82 WEX WEX 10.35 -1.79 W.P.Carey WPC 56.85 -0.53 |
| AlexandriaRiEst ARE 117.95 1.75 BankMontreal BMO 93.83 1.19 Ce Aliababa BBAR 73.14 1.12 BankNV Mellon BK 55.62 0.40 1ce AlignTech ALGN 302.44 6.07 BankNvosaCotia BMS 74.39 0.39 Ch AllignTech ALGN 302.44 6.07 BankNvosaCotia BMS 74.39 0.39 Ch AlliantEnergy LNT 48.46 0.53 Barclays BCS 7.32 Ch Allisatte ALL 159.32 -0.71 BatkBodyWks BBWI 44.74 0.02 Ch AllyFinancial ALLY 37.03 0.49 BaxterIntit BAX 40.31 0.76 Ch AlnylamPharm ALNY 169.34 -0.69 BectonDicknon BDX 243.37 -0.38 Ch Ch
 | entraisElBras EBR 8.84 0.05 creverUnterap CERE 43.10 0.22 harlesRiverLabs CRL 225.78 3.56 harlerComms CHTR 297.91 6.76 chereder CHE 58.05 0.05 cherinereEnergy LNG 158.05 0.90 heneireEnergy CQP 51.55 1.51
 | EQT EQT SQL 90,00 EagleMaterials EXP 246,37 3.15 EastWestBacry EVP 246,37 3.15 EastGroup EVP 246,37 3.15 EastGroup EVP 245,37 3.15 EastGroup EVP 185,30 -0.81 EastGroup EVN 34.82 1.48 Eaton EVN 84.82 1.48 Eaby EVN 74.05 -9.19 eBay EAB 4.06 1.02 0.20 Ecolab ECL 20.29 0.26 | GoDaddy GDV 112.31 -0.61 GoldFields GF 13.70 0.22 GoldmanSachs GS 392.64 8.38 Grab GRAB 3.34 -0.09 Graco GGG 8.34 -0.02 Grainger GWW 947.21-11.80 GraphicPkg GFW 242.40 .47 GpoAeroportuar PAC 159.78 -3.97 .49 .49
 | KoreaElecPwr KEP 7.76 0.08 KraftHeinz KHC 36.36 0.39 Kroger KR 45.84 0.43 LKQ LKQ 45.84 0.43 LPL Financial LPLA 251.44 23.11 1.34 21.26 1.42
 | NationalGrid NGG 64.58 0.36 NatWest NWG 5.34 -0.08 NetApp NrTAP 90.66 0.81 NetEse NTES108.05 1.43 Netflix NEX157.85 -3.47 Newront NBX130.43 -1.87 NewronteralEduc EDU 90.87 2.88 NYTImes NWT 42.90 0.39 Newront NEM 33.56 0.77 | RB Global RBA 68.14 -0.50 RELX RELX 42.08 -0.40 RPM RPM 109.53 1.72 RTX RTX 11.4 0.63 I RalphLauren RL 177.80 2.79 I kaymondames RJ 11.70 2.21 Realtylincome O 5.67 -0.09 RegalRexnord RX 154.32 2.28 | TAL Education TAL 14.36 0.77 TC Energy
TD Synnex TRP 38.31 0.78 SNX 101.90 0.76 Telonectivity TEL 143.29 -0.76 Ternium TX 37.95 0.44 TFI Int TFII 143.84 1.54
 | WulcanMatis VMC 240.13 0.13 W X Y Z WEC Energy WEC 78.37 0.82 WEX WEX 210.35 -1.79 WPP WPC 56.85 -0.53 WPP WP4.919 -0.21 Wata WAB 137.07 0.38 |
| AlexandriaRIEst ARE 117.95 1.75 BankMontreal BMO 93.83 1.19 Ce Alibaba BBAR 73.14 1.12 BankWontreal BMO 93.83 1.19 Ce AlighTech ALGN 302.44 0.07 BankWonsZotia BMS 73.90 0.09 Ch Allegion ALE 13.57 1.66 Barclays BCS 7.32 Ch Allatetion ALLE 13.57 1.66 Barclays BCS 7.32 Ch Allatate ALLE 159.32 0.16 BarcrickGold GOLD 14.73 0.06 Ch AllyFinancial ALLY 37.03 0.94 BaxterIntI BAX 40.31 0.76 Ch AllyAmPharm ALLY 169.34 -0.69 BectonDickms BDX 243.37 -0.38 Ch Ch Alphabet A GO06148.73 -1.49 BellRing BBRS 59.83 0.45 Ch
 | entraisElBras BBR 8.44 0.05 ererevTherap CERE 45.10 0.22 hardsRiverLabs CRL 25.78 3.02 hhardsRiverLabs CRL 25.78 3.02 hhardsRiverLabs CRL 25.78 3.05 hhardsRiverLabs CHR 24.03 -1.48 hender HEV 51.03 0.05 hendreEnerry LME 158.09 0.05 hendreEnerry LMS 158.09 0.05 hendreEnerry LMS 158.09 0.05 hendreEnerry LMS 158.09 0.05 hendreEnerry LMS 158.00 0.05 hendreEnerry LMS 158.00 0.05 hendreEnerry CM 75.56 0.73 hervon CVX 152.00 1.04
 | EQT EQT 34.93 0.60 EagleMaterials EXP 24.63 3.15 EastWestBercp EVP 24.63 3.15 EastWestBercp EVP 24.03 3.15 EastMachern EVP 24.03 3.15 Eastmachern EVP 24.03 3.15 Eastmachern EMN 3.82 1.48 Eaton EVP 24.04 3.49 Eaton EDA 24.94 1.06 Ecopetrol EC 21.298 0.26 Edisoninti EX 5.08 0.80 | GoDaddy GDU 112.31 -0.61 GoldFields GFI 13.70 0.22 JoddmanSachs SS 392.64 8.38 Grab GRAB 3.34 -0.09 Graco GGG 88.14 -0.02 GraphicPkg GPW 97.21-11.80 GPA GoAdenoportuar PAC 159.78 -3.97 GoAdenoportuar PAC 159.78 -3.97 Gouldewire GNRE 117.78 0.22
 | KoreaElecPwr KEP 7.76 0.08 KraftHeinz KHC 36.36 0.39 Kroger KR 45.84 0.43 LKQ LKQ 45.84 0.43 LRQ LKQ 251.44 3.31 L3HarrisTech LHX 21.23 4.31 LabCorportAmerica L 227.45 4.86 LamResearch RCX 908.00 -3.58
 | NationalGrid NWG 6.36 0.36 NatWest NWG S.34 -0.08 NetApp NTAP 90.66 0.81 NetEase NFLS 108.05 1.43 NetRitix NFLS 557.85 -3.47 Neurocrine NBIX 130.43 -1.87 NewOrentalGue 2.88 NYTimes A NYT | RB Global RBA 68.14 -0.50 RELX RELX 42.08 -0.40 RPM RPM 109.53 1.72 RTX RTM 91.14 0.63 I RalphLauren RL 177.03 2.75 Ramondames RJF 17.03 2.15 RealtyIncome V 5.267 -0.09 RegenPharm REG 9.70.0 -6.26 | TAL Education TAL 14.36 0.77 TC Energy TRP 38.31 0.78 TD Synnex SNX 10.90 0.76 TE connectivity TEL 14.329 0.76 Telus TU 17.62 0.06 Ternium TX 37.95 0.44 TFI Int TFII 143.84 1.54 TIM TMB 18.73 0.15
 | VulcanMatis VMC 240.13 0.13 W X Y Z WEC Energy WEC 78.37 0.82 WEX WEX 210.35 -1.79 W.P.Carey WPC 56.85 -0.53 WPP WPP 40.19 -0.21 Wabrec WAB 137.07 0.39 WalgreensBoots WMT 170.30 1.02 |
| AlexandriaRIEst ARE 117.95 1.75 BankMontreal BMO 93.83 1.19 C. AlexandriaRIEst ARE 117.95 1.75 BankMontreal BMO 93.83 1.19 C. AlighateA Bank 73.14 1.12 BankW Mellon BK 55.62 0.40 I. AlighateA ALIGN 144.60 BankNovaScotia BNS 47.39 0.39 Ch Allegion ALLE 133.57 1.66 Barclays BCS 7.32 Ch Allstate ALL 159.32 0.71 Bath&BodyWks BBWI 44.74 0.02 Cf AllyFinancial ALLY 37.03 0.49 Bexterinti BAX 40.31 0.76 Ch AllyAlamPharm ALNY 169.34 0.49 Betforne BOX 243.37 0.38 Ch Alf.74 0.02 Cf Alphabet C GOOG 147.53 1.47 BelGene BOKE 146.57 -0.41 Ch Alphabet A GOUG 147.53 -1.47 BellRing BRBR 59.83 0.45 Cf Altria MO 0.55 0.48 BentleySystems BSY 51.49 -1.34 Cf
 | rentraisElbras EBR 8.84 0.05 cereveTherap CERE 43.00 0.22 cereveTherap CERE 43.00 0.22 hahardsNerdabs/CRL 25.78 3.56 charterComm CHTR 29791 6.76 checkPoint CHKP 162.83 0.48 chemed CHE 58.00 0.05 chenetenergy LMG 158.89 0.90 heneiteEnergy CHK 75.56 0.73 checkOv CHK 75.50 0.73 checkOv CHK 75.00 1.04 chewy CHK 75.00 1.04 chewy CHK 75.00 1.04 chewy CHK 75.60 3.012
 | EQT EQT 34.93 0.60 EagleMaterials EXP 24.03 3.15 EastWestBnc/setWe 71.63 2.22 EastGroup EGP 183.03 0.81 Eastmanchem EMN 83.82 1.48 Eaton ETN 274.05 -3.91 eBay EBAY 43.49 1.06 Ecopetrol ECL 10.90 0.03 Edisonnth EIX 65.38 0.68 EdwardsLife EW 71.22 2.11 Edmanchamile EIX 5.73 0.68 | GoDaddy GDV 112.31 -0.61 GoldFields GFI 13.70 0.22 LodhtanSacks SS 392.64 8.38 Grab GRAB 3.34 -0.09 Graco GGG 88.14 -0.02 Grapher GPM 942.1-11.80 GraphicPkg GPK 25.24 0.47 GoAeroportuar PAC ISP.28 2.97 5.6 Guiddewire GWRE 11.77.8 0.22 HCA Healthcare HCA 310.16 3.84 HDEC Bank HDS 5.00 0.75
 | KoreaElecPwr KEP 7.76 0.08 KraftHeinz KHC 36.36 0.37 Kroger KR 45.84 0.43 LKQ LKQ 49.17 1.23 LPL Financial LPLA 251.44 3.31 L3HarrisTechLHX 211.26 1.42 LabGrapfAmerica LH 227.45 4.86 LamarAdv LAMR 40.72.01 1.28 LamarAdv LAMR 101.14 0.31 LasVegasSands LVS 54.46 0.84 LatticeSermin LSC 71.00 1.26
 | NationalGrid NGG 64.58 0.36 NatWest NWG 5.34 -0.08 NetApp MTAP 90.66 0.81 NetEase NTEX 10.80 1.43 NetRitix NELX 57.85 3.47 NewOrientalEduc MBX 3.042 2.88 NYTImes NYT 4.429 0.39 Newmont RAM 3.556 0.77 NewSCOP B NYS 27.20 0.44 | RB Global RBA 68.14 -0.50 RELX RELX 42.08 -0.50 RPM RPM 109.53 1.72 RTX RTM 0.63 RalphLauren RL 17.780 2.79 1.74 R5 Ragnorldames RJ 11.03 2.15 RegeneyCHTS 154.32 2.28 RegeneyCHTS RES 86.070 -0.62 2.88 154.32 2.88 | TAL Education TAL 14.36 0.77 TC Energy TRP 38.31 0.78 TD Synnex SNX 10.190 0.76 TE Connectivity TEL 143.29 -0.76 Telus TU 17.62 0.06 Ternium TX 37.95 0.44 TFI Inti TIM8 18.73 0.15 TIX TXK 80.88 -0.67 TKO TKK 87.08 0.95 TMOBIEUS TMUS 16.76 -0.43
 | VulcanMatis VMC 240.13 0.13 W X Y Z WEC Energy WEC 78.37 0.82 WEX WEX 210.35 -1.79 WPC 56.55 -0.53 WPC 94.019 -0.21 Wabtec WAB137.07 0.39 Walgreensboots WBA 22.63 0.39 |
| AlexandriaRIEst ARE 117.95 1.75 BankMontreal BMO 93.83 1.19 Cc Allababa BABA 73.14 1.12 BankNV Mellon BK 55.62 0.40 1.62 AllgnTech ALGN 302.46 0.73 BankNVvAScotia BNS 47.39 0.39 Ch AllgnTech ALGN 302.46 0.73 BankNvvAsCotia BNS 47.39 0.39 Ch Allegton ALLE 133.57 1.66 Barclays BCS 7.32 Ch Allistate ALL 159.32 -0.71 Bath&BodyWiks BWI 44.74 0.02 CF Allyhabet A GOOG 148.73 -1.49 BaxterIntl BAX 40.31 0.76 Ch Alphabet C GOOG 148.73 -1.49 BellGene BCNE 146.57 -0.41 Ch Alphabet A GOOG 148.73 -1.49 BellRing BRB 893 0.43 0.42 AltairEng ALT 90.02 2.24 BentleySystems BSY 51.49 -1.34 Ct AltairEng MQ 0.55
 | CentralsElFas EBR 8.44 0.05 CarevelTherap CERL 25.78 3.56 CarevelTherap CERL 25.78 3.56 CharlerComms CHTR 29.79 6.76 CheckPoint CHTR 29.79 6.76 CheckPoint CHTR 29.79 6.76 CheckPoint CHTR 28.90 0.05 CheckPoint CHTR 28.90 0.05 CheniereEnferty LVG 15.83 0.49 InheireEnferty CUS 5.10 1.15 InheireEnferty CHK 77.56 0.73 Chevy CHW 1.73 0.13 Chevy CHW 1.73 0.13 Chubb CB 240.02 3.12 Chubb Z 3.01 0.10
 | EQT EQT S493 0.60 i EagleMaterials EXP 24.03 3.15 i EagleMaterials EXP 24.03 3.15 EastWestBorp, EWE 7.16.3 2.22 EastGroup EGP 185.30 -0.81 Eastmanchem EMN 33.82 1.48 Eatom ETN 274.05 -3.91 eBay EBAY 48.04 9.02 i Ecolab ECL 20.28 0.26 Edoroninti ELX 16.17 0.03 Edisoninti ELX 16.17 0.20 Elastic EST 21.07 9.20 Elastic ELST 16.17 0.20 Elastic EST 21.70 9.71 | GoDady GDV 112.31 -0.61 GoldFields GFI 33.70 -2.22 Godadraschs GS 392.64 8.38 Grado GRAB 3.34 -0.09 Gracio GGG 8.31.4 -0.02 Gracio GGW 947.21-11.80 GraphicPkg GPK 3.97.6 GopAeropotTsur ASR 299.25 -7.66 Guidewire GWRE 11.77.8 -2.27 HOACA HealthCarel HCA 31.01 5.30 -0.75 5.300 -0.75 HP HDN 53.00 -0.75 HF S1.00 -0.75
 | KoreaElecPwr KEP 7.76 0.08 KraftHeinz KHC 36.36 0.39 Kroger KR 45.84 0.43 LKQ LKQ 49.17 1.23 LPL Financial LPLA 251.44 3.31 1.31 L3HarrisTech LHX 211.26 1.42 LabGrapfAmerica LH 227.45 4.86 LamaResearch LRCY 90.00 -3.58 1.28 LamarAdv LAMR<107.20
 | NationalGrid VIGG 6.458 0.36 NatWest NWG 5.34 -0.08 NetApp NITS 0.60 0.81 NetEase NTES 1.08 1.43 NetRitiz NFLX 57.87 -3.47 Newrorine NBIX 13.03 -1.87 NewronentalEduc DU 9.03 2.88 NYTimes A NWS 2.07 Newront NewrScorp A NWS2 2.07 0.31 NewtGradEnergy NES 5.75 0.97 Nektracter NKT 8.06 0.53 Nike NKE 107.18 2.68 | RB Global RBA 68.14 -0.50 RELX REX 42.08 0.40 RPM RPM 109.53 1.72 RTX RTX 91.14 0.63 RalphLauren RL 17.20 2.79 Ratynklauren RL 17.40 2.79 Readlexonder S.JF 117.03 2.15 RegalRexond RN 152.67 -0.09 RegalRexond RN RegalRexond RN 152.2 2.28 RegencyCtr: EG 60.70 -0.62 RegenePharm REM 94/70.6 -0.40 RegionsFinit R 14.846 0.46 | I TAL Education TAL 14.36 0.77 TC Energy TRP 38.31 0.78 TD Synnex SNX 10190 0.76 TE connectivity TEL 143.29 -0.76 Telus TU 17.62 0.06 Ternium TX 37.95 0.44 TIM TIMI 18.83 1.55 TJX TXX 90.80 -0.67 TK0 TXK 87.08 0.65 TK0 TXK 87.08 0.45 TK0 TMUS 161.76 -0.43 TPG TPG 45.40 0.87
 | VulcanMatis VMC 240.13 0.13 W X Y Z WEC Fragge WEC 78.37 WEX WEX 210.35 -1.79 W.P.Carey WPC 56.85 -0.53 WP WP19 0.21 0.39 Wabtec WAB 137.07 0.39 Wagmart WMT 170.30 1.02 WarnerBrosA WB0 9.96 0.32 |
| AlexandriaRiEst ARE 117.95 1.75 BankMontreal BMO 93.83 1.19 Ce AlexandriaRiEst ARE 117.95 1.75 BankWontreal BMO 93.83 1.19 Ce Alighaba BABA 73.14 1.12 BankWontreal BMO 93.83 1.19 Ce Alighaba BABA 73.14 1.12 BankWontreal BMO 93.83 1.91 Ce Alighaba ALGN 302.44 6.07 BarkhovsZotid BMS 47.39 0.39 Ch Allaretion ALLE 133.57 1.66 Barclays BCS 7.32 Ch Alistiant ALLE 135.77 1.66 Barclays BCS 7.32 Ch Alistiantical ALLY 37.03 0.49 Barterinti BAX 40.31 0.76 Ch Alphabet C GO06148.73 1.49 BellRing BRB 59.83 0.45 Ch Altria MD 40.55 0.49 Bertkey System BSY 51.40 1.34 Ch Altriarieng ALT 90.02 <td>PartraisEllFas EBR 8.84 0.05 CarevelTherap CERE 43.10 0.22 CarevelTherap CERE 23.70 3.56 harterComms CHTR 297.91 6.76 harterComms CHTR 298.91 0.50 harterComms CHTR 288.91 0.90 henelexelenter CHE 589.05 0.05 heneirezenetrischer CHK 75.60 0.73 hewy UHV 17.55 0.13 hewy UHV 17.55 0.13 hubmy CHK 708.23-0.12 0.40 hubmy UHV 17.55 0.13 hubmy CHK 39.95 0.16 hubmy May 5 0.16 hubmy May 5 0.16 hubmy May 5</td> <td>EQT EQT S493 0.60 iagleMaterials EXP 246.37 3.15 3.61 iagleMaterials EXP 246.37 3.15 3.22 EastWestBoxp EWBC 71.63 2.22 EastGroup ECP 185.30 -0.81 Eastmachem EMM 33.82 1.48 Eaton ETN 274.05 -3.91 eBay EBAY 43.49 1.06 Ecopab EC 20.29 0.26 EdisonInt ELX 53.30 0.81 EdisonInt ELX 53.30 0.81 EdisonInt ELX 53.30 0.81 Elastic EST 127.68 -7.11 Elastic Elastic EST 127.64 -7.11 ElbtSystems -1.14 Elevancriedatth ELV 505.24 -0.84</td> <td>GoDaddy GDU 112.31 -0.61 GoldFields GFI 13.70 0.22 Jodhanaschs SS 392.64 8.38 Grab GRAB 3.34 -0.90 Graco GGG 88.14 -0.02 GraphicPkg GPK 25.24 0.47 GopAroportsur PAC 159.78 -39.75 Goldewtre GWW 47.21-11.80 GopAroportsur PAC 159.78 -39.75 Goldewtre GWK 11.77.8 0.22 HCA Haethcare HCA 10.10 5.84 -14.16 HDFC Bank HDB 50.00 -0.75 HSC HSBC 8.83 -0.20 HP HSA 20.00 -17 HSBC HSBC 8.83 -0.20 HWorld HTM 32.00 0.41</td> <td>KoreaElecPwr KEP 7.76 0.08 KraftHeinz KHC 36.36 0.39 Kroger KR 45.84 0.43 LKQ LKQ 49.17 1.23 LPL Financial ILPL 251.44 3.31 L3HarrisTech LHX 211.26 1.42 LabGropAfmerica LH 227.45 4.86 0.39 1.42 LambRowerth LKX 90.00 -3.58 LamarAdv LAMR 107.20 1.28 LambWeston LW 101.14 0.31 LasVegasSands LVS 54.46 0.84 LatriceSemi LSCC 71.00 1.26 Lear Lear Lear Lear 1.46 0.34 Lear LEA 13.74 2.71 LegendBlotech LEGN 6.04 0.49 1 1.21 1.40 1 1 1.40 1 1.40 1 1.410 1.41 1.410 1.41 1.417 1.417 1.417 1.417 1.417 1.416 1.416 1.416 <td< td=""><td>NationalGrid NGG 4,58 0.36 NatWest NWG 5.34 -0.08 NetApp NMTB 90.66 0.81 NetEase NTES NISS 5.43 NetFilts NRTS 5.83 - Neurocrine NBLX 3.043 - NewromentalEduc DU 9.037 2.88 NYTimes A NWS 2.725 0.40 NewroScorp A NWS 2.555 0.77 Nextracker NEW 3.755 0.70 Nextracker NEX 5.755 0.93 Nike NIX 5.860 0.53 Nike NIX 5.66 0.53 Nike NIX 5.63 0.36 Nokia NOK 3.62 0.03</td><td>RB Global RBA 68.14 -0.50 RELX REL 42.08 -0.50 RPM RPM 19.53 1.72 RTX RTM 91.14 0.63 I RalphLauren RL 177.80 2.79 RagandRames RF 11.03 2.15 Radgurthree 52.67 -0.09 Regalexenort RKX 154.32 2.28 RegencyCtrs REG 60.70 -0.62 RegencyCtrs REG 0.40 RegencyCtrs REG 0.40 RegionsFinin RF 18.46 0.44 1.47 1 1.41 RenalsanceKee RN 228.24 -1.44 1.44 1.47 1 RelianceSteel S 293.47 -1.14 RenalsanceRe RN 226.24 0.30 Rentokilinit RT 0.30</td><td>I TAL Education TAL 14.36 0.77 TC Energy TRP 38.31 0.78 TD Synnex SNX 10190 0.76 TE Connectivity TEL 143.29 -0.76 Telus TU 17.62 0.06 Ternium TX 37.95 0.44 TH 111 143.84 1.54 TIM TIMB 18.73 0.15 TIX TIX 98.08 -0.67 TKO TKO 87.08 0.95 T-MobileUS TMUS 16.176 -0.43 TROWEPrice TRW 190.99 3.66 Taikenoschwarserni TSM 130.46 2.65 Takeworseritwer TSM 130.46 2.65</td><td>VulcanMatis VMC 240.13 0.13 W X Y Z WEC Energy WEC 78.37 0.82 WEX WB2 210.35 1.79 W.Pcarey WPC 40.19 0.21 Wathte WB2 56.85 0.33 WalgreensBoots WB4.19 0.21 WalgreensBoots WB4.23 0.30 WalgreensBoots WB4.23 0.30 WalgreensBoots WB4.23 0.30 Watered Nucleix WMT 170.30 1.02 Warner/Nucleix WMT 170.33 0.40 Warner/Nucleix WMT 18.03 0.65 WasteConnections WC1 154.38 -2.33 WastefMgt WMT 18.26 0.26</td></td<></td>
 | PartraisEllFas EBR 8.84 0.05 CarevelTherap CERE 43.10 0.22 CarevelTherap CERE 23.70 3.56 harterComms CHTR 297.91 6.76 harterComms CHTR 298.91 0.50 harterComms CHTR 288.91 0.90 henelexelenter CHE 589.05 0.05 heneirezenetrischer CHK 75.60 0.73 hewy UHV 17.55 0.13 hewy UHV 17.55 0.13 hubmy CHK 708.23-0.12 0.40 hubmy UHV 17.55 0.13 hubmy CHK 39.95 0.16 hubmy May 5 0.16 hubmy May 5 0.16 hubmy May 5
 | EQT EQT S493 0.60 iagleMaterials EXP 246.37 3.15 3.61 iagleMaterials EXP 246.37 3.15 3.22 EastWestBoxp EWBC 71.63 2.22 EastGroup ECP 185.30 -0.81 Eastmachem EMM 33.82 1.48 Eaton ETN 274.05 -3.91 eBay EBAY 43.49 1.06 Ecopab EC 20.29 0.26 EdisonInt ELX 53.30 0.81 EdisonInt ELX 53.30 0.81 EdisonInt ELX 53.30 0.81 Elastic EST 127.68 -7.11 Elastic Elastic EST 127.64 -7.11 ElbtSystems -1.14 Elevancriedatth ELV 505.24 -0.84 | GoDaddy GDU 112.31 -0.61 GoldFields GFI 13.70 0.22 Jodhanaschs SS 392.64 8.38 Grab GRAB 3.34 -0.90 Graco GGG 88.14 -0.02 GraphicPkg GPK 25.24 0.47 GopAroportsur PAC 159.78 -39.75 Goldewtre GWW 47.21-11.80 GopAroportsur PAC 159.78 -39.75 Goldewtre GWK 11.77.8 0.22 HCA Haethcare HCA 10.10 5.84 -14.16 HDFC Bank HDB 50.00 -0.75 HSC HSBC 8.83 -0.20 HP HSA 20.00 -17 HSBC HSBC 8.83 -0.20 HWorld HTM 32.00 0.41
 | KoreaElecPwr KEP 7.76 0.08 KraftHeinz KHC 36.36 0.39 Kroger KR 45.84 0.43 LKQ LKQ 49.17 1.23 LPL Financial ILPL 251.44 3.31 L3HarrisTech LHX 211.26 1.42 LabGropAfmerica LH 227.45 4.86 0.39 1.42 LambRowerth LKX 90.00 -3.58 LamarAdv LAMR 107.20 1.28 LambWeston LW 101.14 0.31 LasVegasSands LVS 54.46 0.84 LatriceSemi LSCC 71.00 1.26 Lear Lear Lear Lear 1.46 0.34 Lear LEA 13.74 2.71 LegendBlotech LEGN 6.04 0.49 1 1.21 1.40 1 1 1.40 1 1.40 1 1.410 1.41 1.410 1.41 1.417 1.417 1.417 1.417 1.417 1.416 1.416 1.416 <td< td=""><td>NationalGrid NGG 4,58 0.36 NatWest NWG 5.34 -0.08 NetApp NMTB 90.66 0.81 NetEase NTES NISS 5.43 NetFilts NRTS 5.83 - Neurocrine NBLX 3.043 - NewromentalEduc DU 9.037 2.88 NYTimes A NWS 2.725 0.40 NewroScorp A NWS 2.555 0.77 Nextracker NEW 3.755 0.70 Nextracker NEX 5.755 0.93 Nike NIX 5.860 0.53 Nike NIX 5.66 0.53 Nike NIX 5.63 0.36 Nokia NOK 3.62 0.03</td><td>RB Global RBA 68.14 -0.50 RELX REL 42.08 -0.50 RPM RPM 19.53 1.72 RTX RTM 91.14 0.63 I RalphLauren RL 177.80 2.79 RagandRames RF 11.03 2.15 Radgurthree 52.67 -0.09 Regalexenort RKX 154.32 2.28 RegencyCtrs REG 60.70 -0.62 RegencyCtrs REG 0.40 RegencyCtrs REG 0.40 RegionsFinin RF 18.46 0.44 1.47 1 1.41 RenalsanceKee RN 228.24 -1.44 1.44 1.47 1 RelianceSteel S 293.47 -1.14 RenalsanceRe RN 226.24 0.30 Rentokilinit RT 0.30</td><td>I TAL Education TAL 14.36 0.77 TC Energy TRP 38.31 0.78 TD Synnex SNX 10190 0.76 TE Connectivity TEL 143.29 -0.76 Telus TU 17.62 0.06 Ternium TX 37.95 0.44 TH 111 143.84 1.54 TIM TIMB 18.73 0.15 TIX TIX 98.08 -0.67 TKO TKO 87.08 0.95 T-MobileUS TMUS 16.176 -0.43 TROWEPrice TRW 190.99 3.66 Taikenoschwarserni TSM 130.46 2.65 Takeworseritwer TSM 130.46 2.65</td><td>VulcanMatis VMC 240.13 0.13 W X Y Z WEC Energy WEC 78.37 0.82 WEX WB2 210.35 1.79 W.Pcarey WPC 40.19 0.21 Wathte WB2 56.85 0.33 WalgreensBoots WB4.19 0.21 WalgreensBoots WB4.23 0.30 WalgreensBoots WB4.23 0.30 WalgreensBoots WB4.23 0.30 Watered Nucleix WMT 170.30 1.02 Warner/Nucleix WMT 170.33 0.40 Warner/Nucleix WMT 18.03 0.65 WasteConnections WC1 154.38 -2.33 WastefMgt WMT 18.26 0.26</td></td<>
 | NationalGrid NGG 4,58 0.36 NatWest NWG 5.34 -0.08 NetApp NMTB 90.66 0.81 NetEase NTES NISS 5.43 NetFilts NRTS 5.83 - Neurocrine NBLX 3.043 - NewromentalEduc DU 9.037 2.88 NYTimes A NWS 2.725 0.40 NewroScorp A NWS 2.555 0.77 Nextracker NEW 3.755 0.70 Nextracker NEX 5.755 0.93 Nike NIX 5.860 0.53 Nike NIX 5.66 0.53 Nike NIX 5.63 0.36 Nokia NOK 3.62 0.03 | RB Global RBA 68.14 -0.50 RELX REL 42.08 -0.50 RPM RPM 19.53 1.72 RTX RTM 91.14 0.63 I RalphLauren RL 177.80 2.79 RagandRames RF 11.03 2.15 Radgurthree 52.67 -0.09 Regalexenort RKX 154.32 2.28 RegencyCtrs REG 60.70 -0.62 RegencyCtrs REG 0.40 RegencyCtrs REG 0.40 RegionsFinin RF 18.46 0.44 1.47 1 1.41 RenalsanceKee RN 228.24 -1.44 1.44 1.47 1 RelianceSteel S 293.47 -1.14 RenalsanceRe RN 226.24 0.30 Rentokilinit RT 0.30 | I TAL Education TAL 14.36 0.77 TC Energy TRP 38.31 0.78 TD Synnex SNX 10190 0.76 TE Connectivity TEL 143.29 -0.76 Telus TU 17.62 0.06 Ternium TX 37.95 0.44 TH 111 143.84 1.54 TIM TIMB 18.73 0.15 TIX TIX 98.08 -0.67 TKO TKO 87.08 0.95 T-MobileUS TMUS 16.176 -0.43 TROWEPrice TRW 190.99 3.66 Taikenoschwarserni TSM 130.46 2.65 Takeworseritwer TSM 130.46 2.65
 | VulcanMatis VMC 240.13 0.13 W X Y Z WEC Energy WEC 78.37 0.82 WEX WB2 210.35 1.79 W.Pcarey WPC 40.19 0.21 Wathte WB2 56.85 0.33 WalgreensBoots WB4.19 0.21 WalgreensBoots WB4.23 0.30 WalgreensBoots WB4.23 0.30 WalgreensBoots WB4.23 0.30 Watered Nucleix WMT 170.30 1.02 Warner/Nucleix WMT 170.33 0.40 Warner/Nucleix WMT 18.03 0.65 WasteConnections WC1 154.38 -2.33 WastefMgt WMT 18.26 0.26 |
| AlexandriaRiEst ARE 117.95 1.75 BankMontreal BMO 93.83 1.19 Cc AlexandriaRiEst ARE 117.95 1.75 BankWontreal BMO 93.83 1.19 Cc AlighartEch Aligh 75.14 1.12 BankWontreal BMO 93.83 1.19 Cc AlighartEch Aligh 75.44 0.07 BankWonsZotia BMS 47.39 0.39 Ch Allegion ALLE 133.57 1.66 BarrickGold GLD 14.73 0.06 Cr AllisattEnergy LNT 48.46 0.73 BatkBodyWks BBW 44.74 0.02 Cr AllyFinancial ALLY 37.03 0.94 Baxterinti BAX 40.31 0.76 Ch Alphabet C G006 L147.53 1.49 BelGene BoRE 146.57 -0.38 Ch Alphabet C G006 L147.53 -1.47 BelfRing BRB 59.83 0.45 Cr Altria MO 0.05 0.48 Bertkely WRB 80.71 0.23 Cr Amev ABEV 2.60 0.80 BestBuy BBK 39.71 0.23 Cr Altria MO 0
 | rentraisEllrais EBR 8.44 0.05 cerverTherap CERE 43.00 0.22 cerverTherap CERE 43.00 0.22 harterCommus CHT 29791 6.76 charterCommus CHT 29701 6.76 charterEanery LMG 15820 0.90 charterEanery CHT 275.0 1.04 cheway CHT 75.50 0.73 cheway CHT 2002 1.04 cheway CHT 2002 3.012 chunchbweight CHM 100 B.8 0.02 chunchbweight CHM 100 9.85 0.02 chunchbweight CHM 100 5.8 0.14 charchbweight CHM 100 5.8 0.14 chanchbweight CHM 100 37.25
 | EQT EQT 34.93 0.60 EagleMaterials EXP 24.03 3.15 EastWestBnc, 24.03 3.15 2.22 EastWestBnc, 24.03 3.15 2.22 EastGroup EGP 18.30 -0.81 Eastmanchem EMN 33.82 1.48 Eaton ETN 24.05 -3.91 eBay EBAY 43.49 1.06 Ecolab ECL 12.09 0.20 Edisoninti EIX 65.38 0.68 EdwardsLife EW 7.12 2.11 EdmonAminal EAN 16.17 0.20 Elastic ESTC 12.04 -7.11 ElbitSystems S2.17 ElbitSystems ESTZ 12.06 -7.11 ElbitSystems 5.36 Elevrancherkeith ELY 5.5 -3.04 Elevrancherkeith EWR 10.42 1.08 Enbridge ENB 34.89 0.66 | GoDaddy GDV 112.31 -0.61 GoldFields GFI 13.70 0.22 GoddmasAchs SS 392.64 8.38 Grab GRAB 3.34 -0.09 Graco GGG 88.14 -0.02 GraphicPkg GPN SZ2.4 0.47 GopAropotTuar PAC ISPX 25.25 7.66 Guidewire GWE 12.77.8 2.92 HCA Healthcare HCA 310.16 3.44 HDFC Bank HDB 53.00 0.75 HSIC JIND 9.32 -0.02 HSPC HSC HSSC 3.83 -0.01 HSBC HSB 3.02 0.41 Hallburcho 4.14 Hallburcho HLA 34.5 0.23 0.21
 | KoreaElecPwr FZP 7.76 0.08 KraftHeinz KHC 36.36 0.37 Kroger KR 45.84 0.43 LKQ LKQ 49.17 1.23 LPL Financial LPLA 251.44 3.31 L3HarriSTech LHX 211.26 1.42 LabGrapfAmerica LH 227.45 4.86 LamarAdv LAW 101.70 1.28 LamarAdv LAW 101.14 0.31 LasVegasSands LVS 54.46 0.84 LatticeSerm LSC 7.100 1.26 Leare LA 137.46 0.71 LegendBlotech LEON 1.045 1.03 Leinora LENJ 14.56 1.03 Lennar A LEN 15.791 4.89 Lennar A LBI 15.701 4.89
 | NationalGrid NGG 64.58 0.36 NatWest NWG 5.34 -0.08 NetApp NRL 0.60 0.81 NetEase NTES 108.05 1.43 NetRice NEX 130.35 -1.87 Newrontne NEX 130.35 -1.87 Newrontne NEM 33.55 0.77 Newrontne NEW 33.55 0.77 Newrontne NEW 33.55 0.77 Newrontne NEW 33.55 0.77 NewtFarEnergy VEE 57.55 0.97 NextFarEnergy VEE 57.55 0.97 Nike NKE 107.18 2.68 Nike NKE 107.18 2.68 Nike NKE 107.18 2.68 Nisource NKE 107.18 2.68 Nisource NKE 107.18 2.63 Nohama NOK 3.08 0.31 Nomura NMR 5.45 0.13 | RB Global RBA 68.14 -0.50 RELX REX 42.08 -0.40 RPM RPM 109.53 1.72 RTX RTX 91.14 0.63 RalphLauren RT 91.10 2.79 RTX 82.97 2.79 RatghLauren RL 17.80 2.79 RadighLauren 82.97 -0.40 Reaglerkyncome 0 52.67 -0.09 RegalRexnord RRX 152.22 2.28 RegalRexnord RRX 152.42 2.28 Regensperim RF 18.40 0.40 RegionsFinit RF 18.46 0.46 RegionsFinit RF 18.46 0.46 ReanissanceRer RNZ 22.62 4.03 RenaissanceR RNZ 2.62 RenaissanceR RNZ 2.52.4 0.30 Rentokillinit RTO 57.70 0.70 RepublicKycs RSG 10.700 75.70 0.70 RepublicKycs RSG 0.70 | I TAL Education TAL 14.36 0.77 TC Energy TRP 38.31 0.78 TD Synnex SNX 10.190 0.76 TE Connectivity TEL 143.29 -0.76 Telus TU 17.62 0.06 Ternium TX 37.95 0.44 TFI Inti THM 18.73 0.15 TIX TXX 90.86 -0.67 TKO TLX 98.08 -0.67 TKO TLX 98.08 -0.67 TKO TMUS 16.16 -0.43 TPG TPG 45.40 0.87 TROwerPice TROW 109.99 3.66 -2.65 Takewas/tware TTW 15.27 0.30 -2.65 TakedaPharm TAK 14.31 0.70 -2.65
 | VulcanMatis VMC 240.13 0.13
VMC 240.13 0.13
WEC Energy WEC 78.37 0.82
WEX WEX 210.35 - 1.53
WPP WP 49.19 -0.21
VMD 49.19 -0.21
VMatree WBA 137.07 0.30
WarmerfBrosA WBD 9.96 0.32
WarmerfBrosA WBD 9.96 0.32
WarmerfBrosA WBD 9.96 0.32
WarmerfWusic WMG 36.36 0.65
WasteGometions WCN 154.38 - 2.33
WasteMgt WM 1154.38 - 0.60
Waters WAT 320.20 - 2.62
Watsco WT 521.800 - 2.26 |
| AlexandriaRIEst ARE 117.95 1.75 BankMontreal BMO 93.83 1.19 Cc AlexandriaRIEst ARE 117.95 1.75 BankMontreal BMO 93.83 1.19 Cc AlighTech ALGN 326.44 Cl BankMontreal BMO 93.83 1.19 Cc AlighTech ALGN 326.44 Cl BankMontreal BMS 47.39 0.39 Ch AlighTech ALGN 326.44 Cl BankMontreal BMS 47.39 0.39 Ch Allightech ALGN 326.44 Cl BankMontreal BMS 47.39 0.39 Ch Allistate ALGN 326.44 Cl BankMontreal BMS 47.39 0.39 Ch Allistate ALL 153.22 Cl BatkBadoyWiks BBWI 44.74 0.02 CL BatkBadoyWiks BBWI 44.74 0.02 CL BatkBadoyWiks BBWI 44.74 0.22 CL Alphabet C GO0G 148.73 -1.49 BelGene BCNE 146.57 -4.41 AltairEngg ALT 90.02 2.24 BertleySystems BSY 51.49 -1.24 CL Attria MO 40.55 0.44 BertleySystems BSY 51.49 -1.
 | CHENTASEEBRR 8.84 0.05 CarevelTherap CERE 43.10 0.22 CarevelTherap CERE 25.78 3.56 harterComms CHTR 297.91 6.76 checkPoint CHTR 297.91 6.76 checkPoint CHTR 297.91 6.76 checkPoint CHTR 297.91 6.76 checkPoint CHT 287.91 6.76 checkPoint CHT 287.91 6.76 henereEnergy LMS 158.89 0.90 heneireEnerger CMT 77.50 0.73 heneireEnerger CHT 77.50 0.73 hervor CVX 15.208 1.04 hervor CVX 15.208 1.04 hervor CVX 15.208 1.04 hervor CVX 15.208 1.02 hervor CVX 15.208 1.02 hundholog CHT 30.95 0.12 hundholoweight CHT 30.95 0.12 hundholoweight <td< td=""><td>EQT EQT EQT 34.93 0.60 i EagleMaterials EXP 24.03 3.15 EastWestBnop EWE 71.63 2.22 EastGroup EGP 185.03 -0.81 Eastmanchem EWN 71.82 -1.84 -3.91 eBay EBAY 48.04 -3.91 eBay EBAY 43.49 1.06 i Colab EC 10.29 0.23 Edisoninti EX 15.33 0.60 EdwardsLife EW 87.12 2.11 4 eldancoAnimal EAN 16.17 0.20 Elastic EST 24.76 -7.11 ElbitSystems ESUT 204.09 -1.14 ElbitSystems 2.17.68 -7.14 ElbitSystems ESUT 204.09 -1.14 ElbitSystems 2.17.68 -7.14 ElbitSystems ESUT 204.09 -1.14 ElbitSystems 2.17.68 -7.14 ElbitSystems ESUT 204.09 2.14 -1.44 ElbitSystems 2.16</td><td>GoDady GDV 112.31 -0.61 GoldFields GFI 3.70 0.22 Grado GRAB 3.37 0.09 Graco GRAB 3.34 -0.09 Graco GGB 8.14 -0.02 Graphager GWW 947.21-11.80 Graphager Sophageropt-Sur -5.7 GopAeropotHark SPM 1.57.78 -3.97 GopAeropotHark -5.8 Guddensberg GWR 11.77 0.22 -0.01 3.44 -10.02 HCA HealthCark 10.10 5.30 -0.75 HF S1.00 -0.75 HF Shclair DINO 59.22 -0.00 HP 4.96 0.27 HSE 38.83 -0.20 HP 1.90 3.26 0.20 HVOrd HTT 3.83 -0.20 HT HSE 3.83 -0.20</td><td>KoreaElecPwr FZP 7.76 0.08 KraftHeinz KHC 36.36 0.38 Kroger KR 45.84 0.43 LKQ LKQ 49.17 1.23 LPL Financial LPLA 251.44 3.31 1.34 LabtarrisTech LHX 21.44 3.31 LabtarrisTech LHX 21.47 4.86 LamarAdv LAMR 107.20 1.28 LamarAdv LAMR 107.20 1.28 LastvegasSands LVS 5.44.6 0.43 LastvegasSands LVS 5.44.6 0.44 LatticeSemi LSC 71.00 1.26 Lear LEA 137.46 0.71 LegadBiotech LEGM OA8 0.49 1.26 Lear LEA 137.46 1.71 LeanarA LEM LBUS 11.47.56 1.03 1.26 Lennar B LEN 157.91 4.89 Lennark 1.48 Lennar B LEN 157.91 4.90 4.91 LiAuto</td><td>NationalGrid NGG 6.458 0.36 NatWest NWG 5.458 0.36 NetApp NMTB 0.60 0.81 NetEase NTE5 1.080 1.43 Netflix NTE5 1.083 1.87 Newronne NBIX 13.03 1.87 Newronne NWS 2.00 0.38 NYTimes NWS 2.00 0.30 Newronne NWS 2.00 0.03 Newronne NWS 2.00 0.30 Newronne NWS 2.00 0.31 Newronne NWS 2.00 0.31 Newronne NWS 2.00 0.31 Nike NWS 2.01 0.32 Nike NWS 2.03 0.38 Nofulkauter NOK 3.02 0.31 Nordielsouter NOK 2.32 0.13 Norther/Tixtxt NTS 3.171 1.31 </td><td>RE Global RBA 68.14 -0.50 RELX REX 42.08 -0.40 RPM RPM 10.953 1.72 RTX RTX 91.14 0.63 RalphLauren RT 17.02 2.73 RadynbLauren R 14.02 2.79 RadynbLauren R 17.02 2.15 ReadiRexnord RN 15.26 -0.00 -0.62 ReganRexnord RN 15.22 2.28 RegencyCtrs EG 6.07 -0.02 ReganRexnord RN RK15.22 2.28 RegencyCtrs EG 6.30 -6.36 RegionsFinit RF 18.46 0.40 -6.36 Resensors -6.36 ReinaceSteel RS 29.847 -1.14 Renaissance Rem 22.624 0.30 Rentokillinit RTO 2.570 0.70 RepublicSvccs 65 172.00 -1.49 Repligen REM 26.24 0.70 RepublicSvccs 5 12.01 -</td><td>I TAL Education TAL 14.36 0.77 TC Energy TRP 38.31 0.78 TD Synnex SNX 10190 0.76 TE Connectivity TEL 143.29 -0.76 Telus TU 17.62 0.06 Ternium TX 37.95 0.44 TIM TIMI 15.80 0.57 TJX TXX 90.80 -0.67 TKX TXK 87.08 0.95 TKX TXK 87.08 0.95 TKO TKK 87.08 0.95 T-MobileUS TMUS 161.76 -0.43 TPG TPG 45.40 0.87 Takcan/barret TSM 13.046 2.65 Takedsoftware TTWA 14.31 0.07 144.04.01</td><td>I VulcanMatis VMC 240.13 0.13
WC 240.13 0.13
WEC Energy WEC 78.37 0.82
WEX WEX 210.35 -1.79
W.P.Carey WPC 56.85 -0.53
WPP WPP 49.19 -0.21
Wabtec WAB 137.07 0.39
WalgreensBoots WBA 22.63 0.39
Walmart WMT 170.30 1.02
WarnerBrosA WBD 9.96 0.32
WarnerMusic WMG 36.36 0.32
WarnerMusic WMG 36.36 0.32
Wartenomtons WCN 154.38 -2.33
Wastefongt WMT 188.26 -0.60
Waters WAT 320.20 -2.62
Watstowater WTS 218.00 -2.62
Watstwater WTS 218.00 -2.62
WebsterFin WBS 47.48 0.74
WeblsFargo WFC 48.92 0.86</td></td<>
 | EQT EQT EQT 34.93 0.60 i EagleMaterials EXP 24.03 3.15 EastWestBnop EWE 71.63 2.22 EastGroup EGP 185.03 -0.81 Eastmanchem EWN 71.82 -1.84 -3.91 eBay EBAY 48.04 -3.91 eBay EBAY 43.49 1.06 i Colab EC 10.29 0.23 Edisoninti EX 15.33 0.60 EdwardsLife EW 87.12 2.11 4 eldancoAnimal EAN 16.17 0.20 Elastic EST 24.76 -7.11 ElbitSystems ESUT 204.09 -1.14 ElbitSystems 2.17.68 -7.14 ElbitSystems ESUT 204.09 -1.14 ElbitSystems 2.17.68 -7.14 ElbitSystems ESUT 204.09 -1.14 ElbitSystems 2.17.68 -7.14 ElbitSystems ESUT 204.09 2.14 -1.44 ElbitSystems 2.16 | GoDady GDV 112.31 -0.61 GoldFields GFI 3.70 0.22 Grado GRAB 3.37 0.09 Graco GRAB 3.34 -0.09 Graco GGB 8.14 -0.02 Graphager GWW 947.21-11.80 Graphager Sophageropt-Sur -5.7 GopAeropotHark SPM 1.57.78 -3.97 GopAeropotHark -5.8 Guddensberg GWR 11.77 0.22 -0.01 3.44 -10.02 HCA HealthCark 10.10 5.30 -0.75 HF S1.00 -0.75 HF Shclair DINO 59.22 -0.00 HP 4.96 0.27 HSE 38.83 -0.20 HP 1.90 3.26 0.20 HVOrd HTT 3.83 -0.20 HT HSE 3.83 -0.20
 | KoreaElecPwr FZP 7.76 0.08 KraftHeinz KHC 36.36 0.38 Kroger KR 45.84 0.43 LKQ LKQ 49.17 1.23 LPL Financial LPLA 251.44 3.31 1.34 LabtarrisTech LHX 21.44 3.31 LabtarrisTech LHX 21.47 4.86 LamarAdv LAMR 107.20 1.28 LamarAdv LAMR 107.20 1.28 LastvegasSands LVS 5.44.6 0.43 LastvegasSands LVS 5.44.6 0.44 LatticeSemi LSC 71.00 1.26 Lear LEA 137.46 0.71 LegadBiotech LEGM OA8 0.49 1.26 Lear LEA 137.46 1.71 LeanarA LEM LBUS 11.47.56 1.03 1.26 Lennar B LEN 157.91 4.89 Lennark 1.48 Lennar B LEN 157.91 4.90 4.91 LiAuto
 | NationalGrid NGG 6.458 0.36 NatWest NWG 5.458 0.36 NetApp NMTB 0.60 0.81 NetEase NTE5 1.080 1.43 Netflix NTE5 1.083 1.87 Newronne NBIX 13.03 1.87 Newronne NWS 2.00 0.38 NYTimes NWS 2.00 0.30 Newronne NWS 2.00 0.03 Newronne NWS 2.00 0.30 Newronne NWS 2.00 0.31 Newronne NWS 2.00 0.31 Newronne NWS 2.00 0.31 Nike NWS 2.01 0.32 Nike NWS 2.03 0.38 Nofulkauter NOK 3.02 0.31 Nordielsouter NOK 2.32 0.13 Norther/Tixtxt NTS 3.171 1.31 | RE Global RBA 68.14 -0.50 RELX REX 42.08 -0.40 RPM RPM 10.953 1.72 RTX RTX 91.14 0.63 RalphLauren RT 17.02 2.73 RadynbLauren R 14.02 2.79 RadynbLauren R 17.02 2.15 ReadiRexnord RN 15.26 -0.00 -0.62 ReganRexnord RN 15.22 2.28 RegencyCtrs EG 6.07 -0.02 ReganRexnord RN RK15.22 2.28 RegencyCtrs EG 6.30 -6.36 RegionsFinit RF 18.46 0.40 -6.36 Resensors -6.36 ReinaceSteel RS 29.847 -1.14 Renaissance Rem 22.624 0.30 Rentokillinit RTO 2.570 0.70 RepublicSvccs 65 172.00 -1.49 Repligen REM 26.24 0.70 RepublicSvccs 5 12.01 - | I TAL Education TAL 14.36 0.77 TC Energy TRP 38.31 0.78 TD Synnex SNX 10190 0.76 TE Connectivity TEL 143.29 -0.76 Telus TU 17.62 0.06 Ternium TX 37.95 0.44 TIM TIMI 15.80 0.57 TJX TXX 90.80 -0.67 TKX TXK 87.08 0.95 TKX TXK 87.08 0.95 TKO TKK 87.08 0.95 T-MobileUS TMUS 161.76 -0.43 TPG TPG 45.40 0.87 Takcan/barret TSM 13.046 2.65 Takedsoftware TTWA 14.31 0.07 144.04.01
 | I VulcanMatis VMC 240.13 0.13
WC 240.13 0.13
WEC Energy WEC 78.37 0.82
WEX WEX 210.35 -1.79
W.P.Carey WPC 56.85 -0.53
WPP WPP 49.19 -0.21
Wabtec WAB 137.07 0.39
WalgreensBoots WBA 22.63 0.39
Walmart WMT 170.30 1.02
WarnerBrosA WBD 9.96 0.32
WarnerMusic WMG 36.36 0.32
WarnerMusic WMG 36.36 0.32
Wartenomtons WCN 154.38 -2.33
Wastefongt WMT 188.26 -0.60
Waters WAT 320.20 -2.62
Watstowater WTS 218.00 -2.62
Watstwater WTS 218.00 -2.62
WebsterFin WBS 47.48 0.74
WeblsFargo WFC 48.92 0.86 |
| AlexandriaRiEst ARE 117.95 1.75 BankMontreal BMO 93.83 1.19 Cc AlexandriaRiEst ARE 117.95 1.75 BankWontreal BMO 93.83 1.19 Cc AlighTech ALGN 302.44 0.17 BankWontreal BMO 93.83 1.19 Cc AlighTech ALGN 302.44 0.07 BankWonstotia BMS 47.39 0.39 Ch AllantEnergy LNT 48.46 0.07 Barkadod GUD 14.73 0.06 Cr Allstate ALL 159.22 0.71 BatkBdodyWks BBW 44.74 0.02 Cf AllyFinancial ALLY 37.03 0.49 BexterIntl BAX 40.31 0.76 Gn Alphabet C GOOG 148.73 1.49 BelGene BKM 146.57 0.38 Gn Alphabet C GOOG 147.53 1.47 BelGene BKM 146.57 0.41 Ch Alphabet A 6006L 147.53 1.47 BelGene BKM 146.57 0.42 CH Altria MO 40.55 0.48 BertNels WRB 80.71 0.23 Cf Amcor AMCR 9.18 0.08 BestBuy BBK 59.82 0.20 Ch Amcox MCR 9.18 0.08 BestBuy BBK 59.20 Ch
 | intraisEllras EBR 8.84 0.05 cerverTherap CERE 43.10 0.22 cerverTherap CERE 43.10 0.22 harterComms CRL 25.7.8 3.56 charterComms CHT 29.7.8 3.66 cherkDeint CHT 28.9.8 0.90 chenerderGhergy LNG 15.8.9 0.90 cheniereEnergy CV 5.1.5 1.15 1.55 heareschergy CHK 7.7.56 0.73 chevy CHW 17.53 0.13 chevy GHW 17.53 0.13 churdhBlowght CH 38.95 0.16 churdhBlowght CH 38.95 0.16 churdhBlowght CH 38.95 0.14 churdhBlowght CH 38.95 0.14 clanchalter 38.01 1.42 1.42 lenea CI 37.25 2.32 2.32 linchalter CI 37.25 2.32 3.24
 | EQT EQT EQT 34,93 6,60 FagleMaterials EXP 246,37 3.15 EastWestBrop EWBC 71.63 2.22 EastGroup ECP 186,30 -8.18 EastmactBrop EWBC 71.63 2.22 EastGroup ECP 186,30 -8.18 Eaton ETN 274,05 -3.91 eBay EBAY 43,44 1.06 Ecopabrol EC 12,98 0.26 EdwardsLiffe EW 87,12 2.11 ElanscoAnimal ELAN 16,17 0.20 Elastic ESTC 12,768 -7.71 Elastic ESTC 24,708 -1.14 Elevarchealt ELV 50,524 -8.44 EmersonElec EMR 10,428 1.08 Endoridge ENB 34,89 0.66 | GoDady GDP112.31 -0.61 GoldFields GF1 3.70 0.22 GoldFields GF1 3.70 0.22 Grand GRAB 3.32 0.09 Grainger GRAB 3.34 -0.02 Grainger GWW 9472111.80 Grabplickg GPA -5.72 GopAeropottar ASR 2.97 -7.66 Guidewire GWE 117.78 -2.92 GopAeropottar ASR 2.90 5.76 Guidewire GWE 117.78 -2.92 HCA Healthcare HCA 310.16 3.84 +0.02 -0.01 HAC Healthcare HCA 310.01 5.30 -0.75 HF S10.0 0.75 HF Sinclair IDIN 53.00 -0.75 HF S10.00 0.21 HP HQ 2.66 0.27 HSE 3.83 0.02 HSE ASE ASE 0.30 4.11 HAI0 0.43 HUWorid HAIN 8.16
 | KoreaElecPwr KEP 7.76 0.08 KraftHeinz KHC 36.36 0.39 Kroger KR 45.84 0.43 LKQ LKQ 49.17 1.23 LPL Financial LPLA 251.44 3.31 1.34 LabGrapfAmerica LH 221.45 4.86 LamcResearch LRCY 2000. 3.58 Lamarch LRCY 2000. 3.58 LamarsAch LRCY 2000. 3.58 LasVegasSands LVS 5.46.0 0.34 LasVegasSands LVS 5.46.0 0.42 Leardous LCC 71.00 1.26 1.28 Leardous LUS 1.37.46 0.31 Lediods LOS 114.56 1.03 Leardous LUS 1.42 1.42 Leardous LUS 1.42 4.89 Leardous LUS LOS 114.56 1.03 Lennar A LEN 157.91 4.89 Lennar A LEN 157.91 4.89 Lennar A LEN 470.24 1.21 LiAuto LU J.4070.24 1.11
 | NationalGrid VIGG 6.4,58 0.36 NatWest NWG 5.34 -0.06 NetApp NITS 0.06 0.81 NetEase NTES 10.08 1.43 NetRits NTRS 10.08 1.43 NetRits NIN 4.09 0.39 Neurocrine NIN 4.09 0.39 Newmont NE 57.25 0.47 NewScorp AWS2 2.07 NewScorp AWS2 0.03 Newtracker NIX 57.55 0.97 Nextracker NIX 57.55 0.97 Nextracker NIX 56.60 0.53 Nike NIX 57.55 0.97 Nextracker NIX 57.55 0.97 Noka NOK 36.26 0.03 Nordisource NIX 56.60 0.53 Nordisource NIX 56.60 0.51 Nordisource NIX 56.60 0.91 No | RB (olpal) RBA (68.14 0.50) RELX REX 42.08 0.40 RPM RPM (19.53) 1.72 RTX RTX 91.14 0.63 1.72 RTX RTX 91.14 0.63 1.72 RTX RTX 91.14 0.63 1.72 RaphLaurer RL 1.730 2.79 1.84 RegalRexond RX 154.32 2.28 RegeneryCtrs REG 0.70 0.62 6.36 RegionsFini RF 1.846 0.40 Reinscrip RGA 168.44 1.47 1.41 ReinassanceR RNZ 25.27 0.14 Repligem RepublicSvcs RSG 172.00 1.49 Resbued RMD 132.52 2.11 Restauratibrands QSR 78.27 1.25 RevordindRexty REXK 25.24 0.30 1.40 1.41 | I TAL Education TAL 14.36 0.77 TC Energy TRP 38.31 0.78 TD Synnex SNX 10190 0.76 TE Connectivity TEL 143.29 0.76 Telus TU 17.62 0.06 Ternium TX 37.95 0.44 TH Intl TIM 18.73 0.15 TX TX 98.08 -0.67 TKO TKO 87.08 0.95 TKO TMUS 18.08 0.67 TKO TMUS 18.176 0.48 1PG FP6 45.40 0.87 Takeworkmashemi TSM 13.04 2.65 Takeworkmashem TSM 13.04 2.65 Takeworkmashem TSM 13.44 1.40 TagakesourgesttRep 8.51
 1.42 1.43 | I VulcanMatis VMC 240.13 0.13 W X Y Z WEC Energy WEC 78.37 0.82 WEX WEX 210.35 -1.79 W.P.Carey WPC 56.85 0.53 WPC 2002 WPD 94.19 -0.21 Walter WAB 21.63 0.39 WalgreensBoots WM 24.03 0.40 Walmark WMT 170.30 1.02 WarnerMusci WM3 33.05 0.45 WarnerMusci WM3 33.05 0.25 WasteGometions WCN 154.38 -2.33 WasteSometions WCN 154.38 -2.33 Wastes WAT 320.20 -2.62 Waters WM3 20.02 -2.62 |
| AlexandriaRiEst ARE 117.95 1.75 BankMontreal BMO 93.83 1.19 C.C AlexandriaRiEst ARE 117.95 1.75 BankMontreal BMO 93.83 1.19 C.C AlignTech ALGN 302.44 0.71 BankVY Mellon BK 55.62 0.40 I C AlignTech ALGN 302.44 0.71 BankVY Mellon BK 57.32 0.39 Ch AllantEnergy LNT 48.46 0.73 BankKodtwosScotia BNS 47.39 0.39 Ch Allastate ALL 159.32 0.71 Bath&BodyWks BBW 44.74 0.02 CF AllyFinancial ALLY 37.03 0.49 EetGene BONE 146.57 -0.38 Ch Alphabet C GOOG 148.73 14 BelGene BONE 146.57 -0.38 Ch AltairEngg ALTR 90.02 -2.24 Berkley WRB 80.71 0.23 CF Altria MO 40.55 0.44 Berkley WRB 80.71 0.23 CF Amcocs DOX 89.65 0.01 BerkHathwy B BKA 59702.198.00 Ch AmercaMouri AMK 7.15 0.03 BestBuy BBY 75.92 0.32 Ch AmercaMouri AMK 7.10 0.03 BerkHathwy B BKA 59702.198.00
 | CHUTAISEIBRAS EBR 8.84 0.05 CarevelTherap CERE 43.10 0.22 CarevelTherap CERE 3.56 3.56 harterComms CHTZ 3.56 harterComms CHTZ 3.56 harterComms CHTZ 3.56 harterComms CHTZ 3.68 heneredereftrex CPU 5.15 heareeftenergy CHT 7.56 0.73 herword CHY 7.50 0.73 herword CHY 7.50 0.13 horbord CHY 1.53 0.13 horbord CHY 1.53 0.13 horbord CHY 1.53 0.13 horbord CH 38.95 0.16 hundhaburght CHD 12.24 1.34 Linchaburght CHD 12.24 1.34 Linchaburght CHD 12.24 1.34 Linchaburght F10.03 1.64 1.64 Linchaburght
 | EQT EQT EQT 84,93 0.60 EagleMaterials EXP 246,93 3.15 EastWestBnop EVR 71.63 2.22 Eastroup EGP 183.03 0.81 Eastmanchem EVN 24.04 3.22 Easton ETN 274.05 -3.91 eBay EBAY 43.49 1.06 Ecolab ECL 20.29 0.20 Edison ECL 10.09 0.03 Edisonth EX 65.33 0.68 EdwardsLife EW 87.12 2.11 4 ElastocAnimal ELAN 1.17 0.00 Elstesterser 2.11 ElastocAnimal ELAN 1.67 0.20 Elstesterser 1.02 Elastoce EST 24.04.0 1.14 ElectonicArts EA 137.55 -3.06 Elevanckeith ELV 50.52 -0.84 1.08 Endeavor 1.08 Endeavor ENB 1.02 1.08 1.08 1.08 Endeavor < | GoDaddy GDV 112.31 -0.61 GoldFields GFI 13.70 0.22 GoddmaScher S32.64 8.38 Grad GRAB 3.34 -0.09 Graco GGG 8.14 -0.02 Grainger GWW 947.21-11.80 Graphore GPA Graphore GWE 25.24 0.47 GopAeropotTur PAC SPA 15.97 -3.97 GopAeropotTur PAC SUD 5.30 0.54 HCA Healthcare GME 3.84 -0.02 HCA Healthcare MA 5.30 -0.57 HSC MIND 5.30 0.20 HP HPQ 28.69 0.27 HSEC HSE 48.83 -0.02 HAIBON HA 3.45 0.02 HAIBON HA 3.45 0.02 HartOrdFini HG 9.27 0.20 HattorodFini HG 0.20 0.21 HattorodFini HG
 | KoreaElecPwr KEP 7.76 0.08 KraftHeinz KHC 36.36 0.39 Kroger KR 45.84 0.43 LKQ LKQ 49.17 1.23 LPL Financial LPLA 251.44 3.31 1.44 LabGropfAmerica LH 221.45 4.86 LamResearch LRCY 2008.0 -3.58 LamarAdv LAMR 107.20 LasVegasSands LVS 54.46 0.84 LasVegasSands LVS 54.46 0.84 Laste Lear LEA 1.47 Lear LEA 1.46 0.31 Lear LEM 14.71.8 4.06 Lennar A LEN 157.91 4.89 Lennar A LEN 157.91 4.90 Lennar A LEN 157.91 4.30 Lenar B
 | NationalGrid NGG A S 3.6 NatWest NWG 5.34 -0.06 0.81 NetApp NMTS 9.06 0.81 NatWest 5.87 NetFase NTES NEWS 5.83 - NetFilix NEWS 5.83 Neutrocrine NBLX 15.043 807 Neutrocrine NEW 3.92 0.39 Newmont NEW 3.92 0.39 New 0.39 New 0.39 New 0.37 NewsGorp A NWS 2.60 0.33 NewtFactore NEW 3.75 0.77 Newtracker NEW 3.75 0.78 Newtracker NEW 3.76 0.13 Newtracker NEW 3.60 0.33 Newtracker NEW 3.60 NIS NIS 0.60 NIS < | RB Global RBA 68.14 -0.50 RELX RELX 42.08 -0.50 REPM RPM 19.53 1.72 RTX RTM 91.14 0.63 RalphLauren RL 17.780 2.79 RawnodJames RJF 11.03 2.15 ReagentyCtrs REG 6.070 -0.62 RegentyCtrs REG 16.44 1.47 1.46 0.46 RegionsFini RF 18.46 0.46 RenaissanceR 2.228 ReanistanceR 0.024 0.30 RenaissanceR RR 22.82 1.68.44 1.47 1.41 RelianceSteel RS 2.928 1.44 RenaissanceR RR 22.624 0.30 Rentokillinit RTO 2.570 0.14 RepublicXvsc RSG 17.05 1.12 Restand 1.13 Refordinditealty REX 1.23 Revirtig RCSR 78.27 1.12 1.23 Refordinditealty REX 52.34 0.32 1.33 Re | I TAL Education TAL 14.36 0.77 TC Energy TRP 38.31 0.78 TD Synnex SNX 10190 0.76 TE Connectivity TEL 143.29 -0.76 Telus TU 17.62 0.06 Ternium TX 37.95 0.44 TIM TIMI 15.18 13.80 0.57 TIM TIMI TIMI 13.08 0.55 TKX TXX 80.80 0.55 1.46 0.43 1.54 TIKO TK0 TK0 87.08 0.65 1.45 0.43 1.54 TKO TK0 TK0 TK0 87.08 0.55 T-MobileUS TMUS 161.76 -0.43 1.76 -0.43 1.76 -0.43 1.76 -0.43 1.76 -0.43 1.76 -0.43 1.76 -0.43 1.76 -0.43 1.76 -0.44 1.76 -0.43 1.76 -0.43 1.76 -0.65 Takedashamar Takedashamar -0.43 </td <td>VulcanMatis VMC 240.13 0.13 WX YZ V WEC Energy WEC 78.37
0.82 WEX WEX 210.35 1.79 WPC 49.19 9.021 1.40 WHC 49005 WPP 49.19 -0.21 Wabreetost WBA 22.63 0.39 Walmart WMT 170.30 1.02 WarnerMusic WMG 36.36 0.65 WarnerMusic WMG 36.36 0.66 Wateres WAT 320.20 -2.62 Watsco WSO 410.40 -5.12 Watsco WSO 410.40 5.22 WebsterFin WBS 47.48 0.74 WeltSver WEL 87.55 -0.11 Wescolntl WCC 192.53 -3.01 WestorhumSyst WT 406.63 -3.01 WestorhumSyst WT 406.63 -3.01</td> | VulcanMatis VMC 240.13 0.13 WX YZ V WEC Energy WEC 78.37 0.82 WEX WEX 210.35 1.79 WPC 49.19 9.021 1.40 WHC 49005 WPP 49.19 -0.21 Wabreetost WBA 22.63 0.39 Walmart WMT 170.30 1.02 WarnerMusic WMG 36.36 0.65 WarnerMusic WMG 36.36 0.66 Wateres WAT 320.20 -2.62 Watsco WSO 410.40 -5.12 Watsco WSO 410.40 5.22 WebsterFin WBS 47.48 0.74 WeltSver WEL 87.55 -0.11 Wescolntl WCC 192.53 -3.01 WestorhumSyst WT 406.63 -3.01 WestorhumSyst WT 406.63 -3.01 |
| AlexandriaRiEst ARE 11:79 1.75 BankMontreal BMO 93.83 1.19 C. AlexandriaRiEst ARE 11:79 1.75 BankMortael BMO 93.83 1.19 C. Alighatech ALGN 302.44 0.77 BankMortael BMS 47.39 0.39 Ch Alighatech ALGN 302.44 0.77 BankWorkasCotta BMS 47.39 0.39 Ch Allegton ALLE 133.57 1.66 Barclays BCS 7.32 Ch Allstate ALL 193.25 1.66 Barclays BCS 7.32 Ch Allstate ALL 193.25 1.66 Barchorblickns BDX 47.39 0.06 CC Alphabet C GOG 148.73 49 BelGene BGNE 146.57 -0.41 Ch Alphabet C GOG 147.53 47 BellRing BRB 59.83 0.45 Cr AltarEng ALTR 90.02 2.24 BethelySystems BS7 1.43 0.24 Ch Amcor AMCR 9.18 0.02 1 Berklathwy A BRKA 59702-19%00 Ch Amcor AMCR 9.18 0.02 1 Berklathwy A BRKA 59702-19%00 Ch Amcor AMCR 9.18 0.02 Berklathwy A BRKA 5970
 | $\begin{tabular}{ c c c c c c c c c c c c c c c c c c c$
 | EQT EQT EQT 34,93 0,60 i EagleMaterials EXP 246,37 3.15 i EagleMaterials EXP 246,07 3.15 EastWestBncp EWBC 7.16,3 2.22 EastGroup ECP 185,30 -0.81 EastmanChem EMN 33.82 1.48 Eatom ETN 274,05 -3.91 eBay EBAY 43.49 1.06 i Ecolab EC 10.29 0.26 Edopetrol EC 11.90 0.03 Edisoninti ELX 16.17 0.20 Elastic EST 124.09 -1.14 ElectonicArts EA 13.75 -3.06 ElevaresUnite ENT 127.68 -7.11 ElectonicArts EA 13.08 1.64 Elevarestelet EAU 10.49 1.14 ElectonicArts EA 13.08 1.04 Entergite ENT 14.04 1.15 5.30 0.44 1.04 1.04 Entergite ENT 14.04 1.14 | GDaddy GDV 112.31 -0.61 GoldFields GFI 3.70 0.22 Gradbarts SS 3.92.64 8.38 Grad GRAB 3.34 -0.09 Graca GGG 8.34 -0.09 Grach GRAW 9.72.21-11.80 Graphager GWW 947.21-11.80 Graphager GWW 947.21-11.80 Graphager GWW 947.21-11.80 Graphager GopAeropatrux ASR 299.25 -7.66 Guidewire GWE 11.77 0.22 GubAcepotrtSur ASR 299.25 -7.66 GUIDEWIRE GWE 11.77 0.22 HCA Healthcare JIDIO 53.00 -0.75 HF SIDIO 53.00 -0.75 HSC Bank HDB 36.30 0.20 HWorld HTT 32.30 0.41 Haleon HSE 38.33 0.20 HWorld HT 32.30 0.20 Haltor HL HSE 38.33 0.20 1 441/45.00
 0.20 | KoreaElecPwr FZP 7.76 0.08 KraftHeinz KHC 36.36 0.38 Kroger KR 45.84 0.43 LKQ LKQ 49.17 1.23 LPL Financial LPLA 251.44 3.31 1.34 Labdropafamerica LH 227.45 4.86 LamarAdv LACX 9.80 -3.58 LamarAdv LARK 109.20 1.28 LambWeston LW 101.14 0.31 LasVegasSands LVS 54.46 0.84 LatticeSerm LSC 7.100 1.26 Learner Adv LEGN 0.05 1.43 Leanera KB LEN 1.57 4.80 Learner B LEN 1.47 1.31 Learner M LEN 1.57 1.89 Lennar B LEN 1.57 4.80 Lennar A LEN 1.57 4.80 Lennar A LEN 1.57 4.80 Lennora K L
 | NationalGrid NGG 64.58 0.36 NatWest NWG 5.34 -0.08 NetApp NITS 0.60 0.81 NetEsc NTES 0.08 1.43 NetFilx NTES 1.43 1.87 Netrocrine NBIX 10.43 1.87 Newront NEW 3.56 0.77 Newscorp NWY 4.29 0.30 Newront NEW 3.56 0.77 Newscorp NWY 4.02 0.30 NetFacEnergy NW 3.56 0.77 NewsCorp NWY 4.02 0.30 NetEacEnergy NW 5.46 0.01 NewsCorp NWY 4.02 0.30 NetEacEnergy NW 5.46 0.75 NewsCorp NWY 5.26 0.74 NewsCorp NWX 5.62 0.31 Nordia NOK NOK 4.01 Nordia NOK <td>RB Global RBA 68.14 -0.50 RELX REX 42.08 -0.40 RPM RPM 42.08 -0.40 RPM RTX 91.14 0.63 RAIPALAUER RTX 91.14 0.63 RalphLauren RL 177.80 2.79 Radindames RJF 117.03 2.15 ReagiRexond RX 152.27 -0.00 RegalRexond RX 152.22 2.28 RegalRexond RX 152.22 2.28 RegalRexond RX 152.22 2.28 RegalRexond RX 152.42 2.28 Regalexima REM 91.04 0.46 ReinosGrip RGA 168.44 1.47 RenaissanceR RIN 22.62 0.30 RenaissanceR RIN 25.70 0.14 ReplicitSvcs RSG 17.00 1.49 RestauratBranceStep RS 71.25 1.21 1.49 RestauratBranceStep SS 77 1.25 1.21</td> <td>I AL Education TAL 14.36 0.77 TC Energy TRP 38.31 0.78 TD Synnex SNX 10190 0.76 TE Connectivity TEL 143.29 -0.76 Telus TU 17.62 0.06 Ternium TX 37.95 0.44 TIM TIMI 11.83 1.54 TIX TJX B.08 0.67 TK0 TK08 7.08 0.95 TK00 FTK0 TMUS 161.76 -0.43 TROWePrice TK0W 109.99 3.66 TakedaPharm TSM<13.04</td> -2.65 TakedaPharm TSM<14.41 | RB Global RBA 68.14 -0.50 RELX REX 42.08 -0.40 RPM RPM 42.08 -0.40 RPM RTX 91.14 0.63 RAIPALAUER RTX 91.14 0.63 RalphLauren RL 177.80 2.79 Radindames RJF 117.03 2.15 ReagiRexond RX 152.27 -0.00 RegalRexond RX 152.22 2.28 RegalRexond RX 152.22 2.28 RegalRexond RX 152.22 2.28 RegalRexond RX 152.42 2.28 Regalexima REM 91.04 0.46 ReinosGrip RGA 168.44 1.47 RenaissanceR RIN 22.62 0.30 RenaissanceR RIN 25.70 0.14 ReplicitSvcs RSG 17.00 1.49 RestauratBranceStep RS 71.25 1.21 1.49 RestauratBranceStep SS 77 1.25 1.21 | I AL Education TAL 14.36 0.77 TC Energy TRP 38.31 0.78 TD Synnex SNX 10190 0.76 TE Connectivity TEL 143.29 -0.76 Telus TU 17.62 0.06 Ternium TX 37.95 0.44 TIM TIMI 11.83 1.54 TIX TJX B.08 0.67 TK0 TK08 7.08 0.95 TK00 FTK0 TMUS 161.76 -0.43 TROWePrice TK0W 109.99 3.66 TakedaPharm TSM<13.04
 | VulcanMatis VMC 240.13 0.13 WEX YZ V WEC Energy WEC 78.37 0.82 WEX WEX 210.35 1.70 WPAcarey WPC 56.85 0.33 WPP WPD 49.19 -0.21 Wabreensbots WBA 22.63 0.39 Walarensbots WBA 20.36 0.30 WarnerHusic WMG 36.36 0.65 WarnerHusic WM 183.62 0.02 Wasters WA320.20 -2.62 Watsco WM 1154.36 -0.30 Waster WT 151.80 2.26 Watsco WS 41.48 0.74 Weltsveter WEL 87.55 0.11 Wescolntl WC 192.53 -1.30 WestPharmSvcc VST 4106.63 3-01 WestPharmSvcc 192.53 -3.01 WestParmSvcc WST 4106.63 3-01 WestPharmSvcc 192.53 -3.01 WestParmSvcc WST 4106.63 3-01 WestParmSvcc 192.53 -3.01 WestParmSvcc WST 4106.63 3-01 WestParmSvcc 192.53 |
| AlexandriaRIEst ARE 11/35 1.75 BankMontreal BMO 93.83 1.19 C. AlexandriaRIEst ARE 11/35 1.75 BankMortael BMS 47.30 0.39 Ch AlighaTech ALGN 2044 Cl BankMortael BMS 47.30 0.39 Ch AlighaTech ALGN 320.44 Cl BankMorvaScotia BMS 47.30 0.39 Ch Allgattech ALGN 320.44 Cl BankMorvaScotia BMS 47.30 0.39 Ch Allgattech ALGN 320.44 Cl BankMorvaScotia BMS 47.30 0.39 Ch Allastate ALGN 320.44 Cl BankMorvaScotia BMS 47.30 0.39 Ch Allastate ALL 159.32 C.71 BatkBadoyWks BBWI 44.74 0.02 CF Allyphinancial ALLY 37.03 0.49 BatkErolobickns BDX 243.37 -0.38 Ch Alphabet C GO0G 148.73 -1.49 BatkErolobickns BDX 243.37 -0.38 Ch Alphabet C GO0G 148.73 -1.49 Belfkerolobickns BDX 243.37 -0.41 Ch Altairerog ALT7.5 A.05 DCH
 | $\begin{tabular}{ c c c c c c c } \begin{tabular}{ c c c c c } \hline PRI P & PRI $ | EQT EQT S493 6.60 FagleMaterials EXP 246.37 3.15 EastWestBorp EWBC 71.63 2.22 EastGroup EGP 185.30 -0.81 EastmactBorp EWBC 71.63 2.22 EastGroup EGP 185.30 -0.81 EastmactBorne EMN 33.82 1.48 Eaton ETN 274.05 -3.91 eBay EBAY 43.49 1.06 Ecopab EC 20.29 0.26 Edyacrontalt EW 87.12 2.11 ElanconAnimal ELAN 16.17 0.20 Elastic ESTC 127.68 -7.11 Elastic ESTC 127.68 -7.11 Elastic ESTC 127.68 -8.40 EncompastHet EV 50.24 -8.41
 | GDDaddy GDDY 112.31 -0.61 GoldFields GF1 3.70 0.22 GoldFields GF1 3.70 0.22 Grado GRAB 3.32 0.00 Grainger GRW 947.21-11.80 GraphicPkg GPA 5.78 GraphorphicPkg GPA F.78 3.97 Gooderopture Gopderoporture ASR 299.25 -7.66 Guidewrite GWRE 117.78 0.22 HDFC Bank HDB 3.00 -0.75 HF Sin0.10 5.42 HDFC Bank HDB 3.00 -0.75 HF Sin0.0 0.72 HSEC HSEC 3.83 -0.20 HSB 0.43 Haliburton HAL 3.45 0.03 Halliburton HLN 8.16 0.33 Haliburton HL 3.16 0.31 Haliburton HL 1.46.23 -0.31 Helico 0.21 Helico 0.21 Heatron HIM S1.05 0.75 2.01 Helico <td>KoreaElecPwr FZP 7.76 0.08 Kradger KHC 36.36 0.39 Kroger KR 45.84 0.43 LKQ LKQ 49.17 1.23 LPL Financial LPLA 251.44 3.31 1.31 L3HarrisTech LHX 21.12 1.42 LabGropfAmerica LH 227.45 4.86 Lamaresaert- LRX 100.00 -3.58 Lamaresaert- LRX 101.14 0.31 LasVegasSands LVS 5.44.6 0.48 LatticeSemi LSC 71.00 1.26 Leard LAG 1.37.46 0.71 1.23 1.24 1.42 LegadBlotech LEGN LGAS 7.100 1.26 1.37.46 1.03 Learnar B LEN 137.76 1.08 1.48 1.48 1.48 Leanar A LEN 147.11 7.02 1.48 1.48 1.49.11 7.04 Learnar A LEN 157.91 4.89 4.20.01 1.11 1.</td> <td>NationalGrid NGG 64.58 0.36 NatWest NWG 5.34 -0.08 NetApp NTTS 0.60 0.81 NetEase NTTS 10.06 0.81 NetFilix NTTS 10.07 1.43 Netfilix NTTS 10.07 1.43 Newroncrie NBL*130.43 -1.87 Newroncrie NBW 3.56 0.77 Newrocorp NWS 2.00 0.03 Newtrachergy NE 57.55 0.97 Newtrachergy NE 57.65 0.78 Newtrachergy NE 57.65 0.78 Nokia NOK 3.60 0.33 Nordikouther NE 12.03 0.88 Nordikouther NE 12.03 0.91 Nordikouther NE 10.03 0.50 Nordikouther NE 10.03 0.50 Nordikouther NE
 10.03 0.50 Northorgorut</td> <td>RE Global RBA 68.14 -0.50 RELX REX 42.08 0.40 RPM RPM 10.53 1.72 RTX RTX 91.14 0.63 RalphLauren RT 117.03 2.15 Radintames RJF 117.03 2.15 ReadiRexond RN 152.67 -0.09 RegalRexond RN 152.42 2.28 RegencyCtrs REG 60.70 -0.62 RegenenPharm REM 94.06 -6.36 RegionsFini RF 18.46 0.40 Reinscare RelianceSteel RS 29.84 -1.14 RenaissanceRe RIM 22.22 0.30 Reptigen REM 22.62 0.30 Rendodillicsvccc RS 12.00 -1.49 RebublicSvccc RS 12.00 -1.91 RebublicSvccc RS 12.27 -1.25 Revirty NUT 10.33 -32 ReiordindiR</td> <td>I AL Education TAL 14.36 0.77 TC Energy TRP 38.31 0.78 TD Synnex SNX 10.190 0.76 TD Synnex SNX 10.190 0.76 TE Connectivity TEL 143.29 -0.76 Telus TU 1.7.62 0.06 Ternium TX 3.7.95 0.44 TIM TIMI 1.8.37 0.15 TX TX 9.808 -0.67 TKO TKO 87.08 0.95 T-MobileUS TMUS 16.176 -0.43 1.94 TROWEPICE TRW 109.99 3.66 Taivansemi Taikelwosdynaerum TIMI 4.131 0.07 Tagestrup TPA 43.44 1.42 Targetectures TGF 14.30 0.60 Tackelsosdynaerum 1.42 Target 0.36 Takedapharm TAK 14.31 0.07 Targalesources TREP 8.51 1.42 Target TGT 14.940 2.87 1.42</td> <td>VulcanMatis VMC 240.13 0.13 WX YZ V WEC Energy WEC 78.37 0.82 WEX WEX 210.35 1.79 WPC 56.85 0.53 1.79 WPC 56.85 0.53 1.99 WPP WPP 49.19 -0.21 Wabtee WB137.07 0.39 WalarentSoots WB4 2.63 0.39 WarnerRos A WB4 9.66 0.32 WarnerBros A WB4 9.66 0.32 WarnerBros A WB4 9.66 0.32 WarnerMusic WM138.26 0.60 Wateres WA120.20 2.62 WasteMgt WM138.26 0.60 Wateres WA120.20 2.62 WatseWater WT5218.00 2.26 WatseWater WT5218.00 2.26 WeblsFargo 0.30 WellsFargo WE 42.08 0.40 5.12 0.40 WellsFargo WE 42.08 0.40 0.42 0.40 0.42 0.40 0.42 0.40 0.42</td> | KoreaElecPwr FZP 7.76 0.08 Kradger KHC 36.36 0.39 Kroger KR 45.84 0.43 LKQ LKQ 49.17 1.23 LPL Financial LPLA 251.44 3.31 1.31 L3HarrisTech LHX 21.12 1.42 LabGropfAmerica LH 227.45 4.86 Lamaresaert- LRX 100.00 -3.58 Lamaresaert- LRX 101.14 0.31 LasVegasSands LVS 5.44.6 0.48 LatticeSemi LSC 71.00 1.26 Leard LAG 1.37.46 0.71 1.23 1.24 1.42 LegadBlotech LEGN LGAS 7.100 1.26 1.37.46 1.03 Learnar B LEN 137.76 1.08 1.48 1.48 1.48 Leanar A LEN 147.11 7.02 1.48 1.48 1.49.11 7.04 Learnar A LEN 157.91 4.89 4.20.01 1.11 1. | NationalGrid NGG 64.58 0.36 NatWest NWG 5.34 -0.08 NetApp NTTS 0.60 0.81 NetEase NTTS 10.06 0.81 NetFilix NTTS 10.07 1.43 Netfilix NTTS 10.07 1.43 Newroncrie NBL*130.43 -1.87 Newroncrie NBW 3.56 0.77 Newrocorp NWS 2.00 0.03 Newtrachergy NE 57.55 0.97 Newtrachergy NE 57.65 0.78 Newtrachergy NE 57.65 0.78 Nokia NOK 3.60 0.33 Nordikouther NE 12.03 0.88 Nordikouther NE 12.03 0.91 Nordikouther NE 10.03 0.50 Nordikouther NE
 10.03 0.50 Nordikouther NE 10.03 0.50 Northorgorut | RE Global RBA 68.14 -0.50 RELX REX 42.08 0.40 RPM RPM 10.53 1.72 RTX RTX 91.14 0.63 RalphLauren RT 117.03 2.15 Radintames RJF 117.03 2.15 ReadiRexond RN 152.67 -0.09 RegalRexond RN 152.42 2.28 RegencyCtrs REG 60.70 -0.62 RegenenPharm REM 94.06 -6.36 RegionsFini RF 18.46 0.40 Reinscare RelianceSteel RS 29.84 -1.14 RenaissanceRe RIM 22.22 0.30 Reptigen REM 22.62 0.30 Rendodillicsvccc RS 12.00 -1.49 RebublicSvccc RS 12.00 -1.91 RebublicSvccc RS 12.27 -1.25 Revirty NUT 10.33 -32 ReiordindiR | I AL Education TAL 14.36 0.77 TC Energy TRP 38.31 0.78 TD Synnex SNX 10.190 0.76 TD Synnex SNX 10.190 0.76 TE Connectivity TEL 143.29 -0.76 Telus TU 1.7.62 0.06 Ternium TX 3.7.95 0.44 TIM TIMI 1.8.37 0.15 TX TX 9.808 -0.67 TKO TKO 87.08 0.95 T-MobileUS TMUS 16.176 -0.43 1.94 TROWEPICE TRW 109.99 3.66 Taivansemi Taikelwosdynaerum TIMI 4.131 0.07 Tagestrup TPA 43.44 1.42 Targetectures TGF 14.30 0.60 Tackelsosdynaerum 1.42 Target 0.36 Takedapharm TAK 14.31 0.07 Targalesources TREP 8.51 1.42 Target TGT 14.940 2.87 1.42
 | VulcanMatis VMC 240.13 0.13 WX YZ V WEC Energy WEC 78.37 0.82 WEX WEX 210.35 1.79 WPC 56.85 0.53 1.79 WPC 56.85 0.53 1.99 WPP WPP 49.19 -0.21 Wabtee WB137.07 0.39 WalarentSoots WB4 2.63 0.39 WarnerRos A WB4 9.66 0.32 WarnerBros A WB4 9.66 0.32 WarnerBros A WB4 9.66 0.32 WarnerMusic WM138.26 0.60 Wateres WA120.20 2.62 WasteMgt WM138.26 0.60 Wateres WA120.20 2.62 WatseWater WT5218.00 2.26 WatseWater WT5218.00 2.26 WeblsFargo 0.30 WellsFargo WE 42.08 0.40 5.12 0.40 WellsFargo WE 42.08 0.40 0.42 0.40 0.42 0.40 0.42 0.40 0.42 |
| AlexandriaRiEst ARE 11:75 1.75 BankMontreal BMO 93.83 1.19 Cc AlexandriaRiEst ARE 11:795 1.75 BankMorteal BMO 93.83 1.19 Cc Alighater ALGN 30244 6.07 BankMorteal BMO 93.83 1.19 Cc Alighater ALGN 30244 6.07 BankMorv Mellon BK 55.62 0.40 I cc Alighater ALGN 30244 6.07 BankNovaScotia BMS 47.39 0.39 Ch Allartenergy LNT 48.46 0.27 BarrickGold GUD 14.73 0.06 Cr Allstate ALL 159.32 0.71 Bath&BodyWks BBW 44.74 0.02 Cr AllyFinancial ALLY 37.03 0.49 BectonDicknsn BDX 243.37 0.43 Cr Ch Alphabet C GOOG 148.73< -1.49
 | intraisEllirais EBR 8.84 0.05 icrevelTherap CERE 8.34 0.05 icrevelTherap CERE 8.36 0.22 hartercomms LTTR 29791 6.76 charteromms CHTR 29791 6.76 chenedenetrergy FIRS 30 0.09 heniereEnergy CHT 75.50 0.73 chenove CHY 7.55 0.13 chenove CHW 7.55 0.13 churchBlowers CHD 8.26 0.25 churchBlowers CHD 12.84 0.34 churchBlowers CHD 8.76 0.25 churchBlowers CHD 13.75 0.35 churchBlowers CHD 13.75 0.45 churchBlowers CHD
 | EQT EQT EQT 84.93 0.60 EagleMaterials EXP 24.03 3.15 EastWestBnc, EWB 71.63 2.22 Eastroup EGP 183.03 0.81 Eastmanchem EMN 83.82 1.48 Eatom ETN 274.05 3.91 eBay EBA' 43.49 1.64 Ecolab EC 2.02 0.26 Ecopetrol ELV 0.03 Edisonint EdwardsLife EW 87.12 2.11 ElancoAnimal EAN 16.77 0.20 Elastic ESTC127.68 2.71 ElbtSystems ElbtSystems EMS 3.48 0.66 Enconspatient ELV 5.02 -8.44 Endeavor EMNE 14.83 0.48 Endeavor EMNE 14.84 0.13 Endeavor ENTE 12.02 0.81 Endeavor ENTE 12.02 0.81 EndergyTransfer ET 1 | GoDaddy GDV 112.31 -0.61 GoldFields GFI 13.70 0.22 GoddmaSch2es S24.64 8.38 Grad 63.82 8.24 8.38 Grad GRAB 3.34 -0.09 Gradows GWW 947.21-11.80 Gradows GWG 94.70
 | KoreaElecPwr KEP 7.76 0.08 KraftHeinz KHC 36.36 0.39 Kroger KR 45.84 0.43 LKQ LKQ 49.17 1.23 LPL Financial ILPL Z51.44 3.31 L3HarrisTech LHX 211.26 1.42 LabGropAfmerica LH 227.45 4.86 0.39 LamResearch LRX 900.0 -3.58 LamarAdv LAMK 10.70 1.28 LasVsgasSands LVS 5.4.46 0.84 LastVesson LW 101.14 0.31 LasVsgasSands LVS 5.4.46 0.84 Lear LEA 1.74.6 1.03 Lear LEM 1.47.18 4.06 Lennar A LEN 157.91 4.89 Lennar A LEN 157.91 4.80 Lennar A LEN 1.47.72 4.06 Lennar A LEN 1.47.71 7.02 LibettyGiobal LETW 1.93 0.03 1.11 LibettyGiobal LET | NationalGrid NGG
 64.58 0.36 NatWest NWG 5.34 -0.08 NetApp NITES 0.06 0.81 NetEase NTES 10.08 1.43 Netflix NFTES 3.47 9.08 Netflix NFTES 3.43 1.87 NewforentalEduc EDU 9.03 2.88 NVTimes A NWT 44.29 0.39 Newmont NEM 33.56 0.77 NewScorp A NWS 2.03 0.84 NewScorp A NWS 2.04 0.39 Newtracter NKT 5.60 0.53 Nike NKE 10.71 2.68 Nokia NOK 3.62 0.31 Nordrikoutter NSE 2.53 0.61 Nordrikoutter NSE 2.47 1.33 Nordrikoutter NSE 2.47 1.33 Nordrikoutter NSE 2.47 1.35 North | RB (dobal RBA (68.14 - 0.50) RELX REX 42.08 0.40 RPM RPM (19.53) 1.72 RTX RTX 91.14 0.63 RalphLaurer RL 17.78 2.79 RaymondJames RJF 117.03 2.15 ReagiRexond RX 154.32 2.28 RegeneryCtrs REG 6.0.70 -0.62 RegineryCtrs REG 6.36 RegionsFini RF 1.846 0.46 ReinsGrp RG 1.63.41 1.47 1.41 Readiascance REG 7.14 Readiascance RE 7.125 Reverturintimescance RE 7.125 Recoficandiascance | I AL Education TAL 14.36 0.77 TC Energy TRP 38.31 0.78 TD Synnex SNX 10190 0.76 TE connectivity TEL 143.29 -0.76 Telus TU 17.62 0.06 Ternium TX 37.95 0.44 TIM TIMB 18.73 0.15 TJX TXX 90.80 -0.67 TKIN TIMB 18.73 0.15 TJX TJX 90.80 -0.67 TKO TXK 87.08 0.69 TKO TMK 84.30 0.95 T-MobileUS TMUS 161.76 -0.43 TROWePrice TRW10.199.9 3.66 TakedaPharm TAK 14.31 0.07 Tapestry TPF 43.44 1.44 TargaResources TRGP 8.51 1.42 Targate TGT 149.40 2.87 TechnipFMC FTI 19.20 0.06 Teckesoures TECK
 | I VulcanMatis VMC 240.13 0.13 WEX Y Z VEX WEC Energy WEC 78.37 0.82 WEX WEX 210.35 -1.79 W.PCarey WPC 56.85 -0.53 WPC wPC 97 49.19 -0.21 Wabtec WAB 13.07 0.39 Walmart WMT 170.03 1.02 WarnerMusci WM3 23.05 0.65 Wastecommetions WMT 188.26 -0.60 Waters WM3 20.20 -2.62 Watsco WO3 20.20 -2.62 Watsco WM3 20.20 -2.62 Watsco WM3 20.20 -2.62 Watsco WS 41.040 -5.12 Watsfargo WFC 48.26 0.74 WebsterFin WSS 47.48 0.74 WebsterGin WSS 47.48 0 |
| AlexandriaRiEst ARE 11:79 1.75 BankMontreal BMO 93.83 1.19 C. AlexandriaRiEst ARE 11:79 1.75 BankMortael BMO 93.83 1.19 C. Alighatech ALGN 302.44 0.77 BankMortael BMO 93.83 1.19 C. Alighatech ALGN 302.44 0.77 BankWorkowsCotta BMS 47.39 0.39 Ch Allegton ALLE 133.57 1.66 BarricKGold GLD 14.73 0.06 Cr Allstate ALL 159.32 0.71 Bath&BodyWks BBW 44.74 0.02 Cr Allyphianet ALL 159.32 0.71 Bath&BodyWks BBW 44.74 0.02 Cr Alphabet C GOOG 148.73 49 BelGene BCNE 146.57 0.41 Ch Alphabet C GOOG 147.53 47 BelRing BRB 59.83 0.45 Cr Altria MO 40.55 0.44 BelRing BRB 59.83 0.45 Cr Amtra MO 40.55 0.44 Berkley WRB 80.71 0.23 Cr Amtra MO 40.55 0.44 Berkley WRB 80.71 0.23 Cr Amtra MO 40.55 0.44 Berkley Systems BS7 1.40 <t< td=""><td>$\begin{tabular}{ c c c c c } \begin{tabular}{ c c c c } \end{tabular} \begin{tabular}{ c c c } \end{tabular} \begin{tabular}{ c c c } \end{tabular} \end{tabular} \begin{tabular}{ c c c } \end{tabular} \begin{tabular}{ c c c } \end{tabular} \begin{tabular}{ c c c } \end{tabular} \begin{tabular}{ c c c c } \end{tabular} \begin{tabular}{ c c c } \end{tabular} \begin{tabular}{ c c c c } \end{tabular} \begin{tabular}{ c c c c c } \end{tabular} \begin{tabular}{ c c c c c c c } \end{tabular} \begin{tabular}{ c c c c c c c c c c c c c c c c c c c$</td><td>EQT EQT EQT 34,93 6,60 FagleMaterials EXP 24,63 3,15 EastWestBnop EVP 74,63 2,22 EastGroup ECP 185,30 -8,18 Eastmanchem EVN 24,82 1,48 -8,48 Eastmanchem EVN 24,82 1,48 -8,18 Eastmanchem EVN 24,82 -8,49 -8,04 Eaton ETN 24,405 -3,91 eBay EAV 4,49 -0,03 Eclopetrol EC 12,80 0,20 Edisoninti EX 55,33 0,68 EdwardsLife EWN 31,12 2,11 4 ElancoAnimal ELAN 1,617 0,20 Elastystemsettes EST 24,09 -1,14 ElectoricArts EA 13,755 -3,66 Encorpasselatiette ENB 34,80 0,64 Endeavor END 24,83 0,84 Entergy ENB 4,40 1,88 Enter</td><td>GoDaddy GDV 112.31 -0.61 Goldreides GFI 3.70 0.22 GoddranSack S32.64 8.38 Grad GRAB 3.34 -0.09 Graca GRAB 3.34 -0.09 Graca GRAB 3.34 -0.91 Grach GRAB 2.92 -2.47 GopAeropottar FAR 2.99.25 -7.66 Guddewire GWE 1.97.78 -3.97 GopAeropottar FAR 1.90.6 3.44 HDFC Bank HDB 53.00 -0.75 HF Sinclair DINO 9.32 -0.20 HP PLO 2.80 0.27 HSEC HSE 3.83 -0.01 HUHOR HIN 8.16 0.31 Halloon HAL 8.23 -0.21 HATOGATHIN HIN 8.16 0.20 Halloon HEL 1.82.3 -0.21 Halloon HEL 1.82.7<td>KoreaElecPwr FZP 7.76 0.08 Kradger KHC 36.36 0.39 Kroger KR 45.84 0.43 LKQ LKQ 49.17 1.23 LPL Financial LPLA 251.44 3.31 1.31 L3HarrisTech LHX 21.12.6 1.42 LabGorpfAmerica LH 227.45 4.86 LamaResearch LCX 0.30 -5.88 Lamaresearch LCX 1.44 1.44 LabGorpfAmerica LH 227.45 4.86 Lamaresearch LCX 1.48 1.44 LasVegasSands LVS 4.46 0.44 LatticeSemi LSC 71.00 1.26 Learn LEA 137.46 1.01 LeendelStock LEN 14.71.8 4.06 Learnar B LEN 147.11 4.02 1.489 Leandrad LERD LEN 157.91 4.89 1.01 LibertyGlobal LERD 4 2.01 1.11</td><td>NationalGrid NGG 64,58 0.36 NatWest NWG 5.34 -0.08 NetApp NRTS 5.04 -0.08 NetEase NTTS 10.06 0.81 NetEsse NTS 10.08 1.43 NetFlix NRTS 10.03 1.87 Newrorine NRIX 150.43 -1.87 Newront NEW 32.56 0.77 NewrScorp A WNS2 2.07 0.03 NewrScorp A WNS2 0.03 NewrScorp A WNS2 7.55 0.97 Nextracker NKT 58.60 0.53 Nike NKT 58.60 0.53 0.03 Nort 2.68 0.03 Nike NKT 58.60 0.53 0.03 Nort 2.68 0.01 Nordracker NKT 58.60 0.53 0.03 Nort 5.26 0.03 NorthermTrust NKT 58.60 0.53 1.71 NorthermTrust 174.7 3.55 0.11 <td>RB Global RBA 68.14 -0.50 RELX RELX 42.08 -0.90 RPM RPM 109.53 1.72 RTX RTX 91.14 0.63 RalphLauren RL 17.80 2.79 RATX RTX 91.14 0.63 RalphLauren RL 17.80 2.79 RadymodJames RL 177.80 2.79 ReagencyCtrs REG 6.070 -0.62 RegencyCtrs REG 6.046 0.46 RegionsFinit FL8.40 0.46 RedinsGrp Red 16.84 1.47 1 1.48 RenaissanceR R26.24 0.30 Rentokillinit TO 2.70 ResdurantBrands QSR RSC 10.70 7.70 1.44 ReplicitSvcs 824 0.30 Rentokillinit RTO 2.57 0.14 ReplicitSvcs 7.27 1.25 Rewority RXT 10.33 0.35 Roberthalf R</td><td>I TAL Education TAL 14.36 0.77 TC Energy TRP 38.31 0.78 TD Synnex SNX 10190 0.76 TE Connectivity TEL 143.29 -0.76 Telus TU 17.62 0.06 Ternium TX 37.95 0.44 TIM TIMI 11.83 1.53 TX TJX 90.80 -0.67 TK0 TK0 87.08 0.69 TK0 TMUS 11.67 -0.43 TROWEPrice TRWI 105.99 3.66 Takedar/harm TSM 13.04 -2.65 Takedar/harm TSM 14.31 0.07 Tapaelsources TGP 149.40 2.87 TechnipFMC FTI 14.34 1.44 Targate TGT 149.40 2.87 Takedar/harm TK 1.42 1.920 0.06 Takedar/harm TEK 3.64 1.44 1.44 Targate</td></td></td></t<> <td>VulcanMatis VMC 240.13 0.13 WLX Y Z WEC Energy WEC 78.37 0.82 WEX WEX 210.35 1.79 WPC 76.85 0.53 1.79 WPC 76.85 0.53 1.79 WPC 76.85 0.33 0.21 Wabrensbots WB 22.63 0.39 Walarensbots WB 22.63 0.39 Walarensbots WB 22.63 0.30 WarnerHusic WMG 30.36 0.65 Wasteo WA 154.26 0.032 Waters WAT 230.20 -2.62 Watsco WS0 410.40 5.12 Watsco WG 128.42 -0.30 Watsco WG 22.62 -2.62 WebsterFin WB 47.48 0.74 Wetsco WS0 40.04 5.11 WescoIntl WCC 192.53 -3.01 Westerhigital WDC 57.32 0.50 Westerhigital WDC 57.32 0.50 Westerhigital WDC 57.32 0.50 <!--</td--></td>
 | $\begin{tabular}{ c c c c c } \begin{tabular}{ c c c c } \end{tabular} \begin{tabular}{ c c c } \end{tabular} \begin{tabular}{ c c c } \end{tabular} \end{tabular} \begin{tabular}{ c c c } \end{tabular} \begin{tabular}{ c c c } \end{tabular} \begin{tabular}{ c c c } \end{tabular} \begin{tabular}{ c c c c } \end{tabular} \begin{tabular}{ c c c } \end{tabular} \begin{tabular}{ c c c c } \end{tabular} \begin{tabular}{ c c c c c } \end{tabular} \begin{tabular}{ c c c c c c c } \end{tabular} \begin{tabular}{ c c c c c c c c c c c c c c c c c c c$ | EQT EQT EQT 34,93 6,60 FagleMaterials EXP 24,63 3,15 EastWestBnop EVP 74,63 2,22 EastGroup ECP 185,30 -8,18 Eastmanchem EVN
 24,82 1,48 -8,48 Eastmanchem EVN 24,82 1,48 -8,18 Eastmanchem EVN 24,82 -8,49 -8,04 Eaton ETN 24,405 -3,91 eBay EAV 4,49 -0,03 Eclopetrol EC 12,80 0,20 Edisoninti EX 55,33 0,68 EdwardsLife EWN 31,12 2,11 4 ElancoAnimal ELAN 1,617 0,20 Elastystemsettes EST 24,09 -1,14 ElectoricArts EA 13,755 -3,66 Encorpasselatiette ENB 34,80 0,64 Endeavor END 24,83 0,84 Entergy ENB 4,40 1,88 Enter | GoDaddy GDV 112.31 -0.61 Goldreides GFI 3.70 0.22 GoddranSack S32.64 8.38 Grad GRAB 3.34 -0.09 Graca GRAB 3.34 -0.09 Graca GRAB 3.34 -0.91 Grach GRAB 2.92 -2.47 GopAeropottar FAR 2.99.25 -7.66 Guddewire GWE 1.97.78 -3.97 GopAeropottar FAR 1.90.6 3.44 HDFC Bank HDB 53.00 -0.75 HF Sinclair DINO 9.32 -0.20 HP PLO 2.80 0.27 HSEC HSE 3.83 -0.01 HUHOR HIN 8.16 0.31 Halloon HAL 8.23 -0.21 HATOGATHIN HIN 8.16 0.20 Halloon HEL 1.82.3 -0.21 Halloon HEL 1.82.7 <td>KoreaElecPwr FZP 7.76 0.08 Kradger KHC 36.36 0.39 Kroger KR 45.84 0.43 LKQ LKQ 49.17 1.23 LPL Financial LPLA 251.44 3.31 1.31 L3HarrisTech LHX 21.12.6 1.42 LabGorpfAmerica LH 227.45 4.86 LamaResearch LCX 0.30 -5.88 Lamaresearch LCX 1.44 1.44 LabGorpfAmerica LH 227.45 4.86 Lamaresearch LCX 1.48 1.44 LasVegasSands LVS 4.46 0.44 LatticeSemi LSC 71.00 1.26 Learn LEA 137.46 1.01 LeendelStock LEN 14.71.8 4.06 Learnar B LEN 147.11 4.02 1.489 Leandrad LERD LEN 157.91 4.89 1.01 LibertyGlobal LERD 4 2.01 1.11</td> <td>NationalGrid NGG 64,58 0.36 NatWest NWG 5.34 -0.08 NetApp NRTS 5.04 -0.08 NetEase NTTS 10.06 0.81
NetEsse NTS 10.08 1.43 NetFlix NRTS 10.03 1.87 Newrorine NRIX 150.43 -1.87 Newront NEW 32.56 0.77 NewrScorp A WNS2 2.07 0.03 NewrScorp A WNS2 0.03 NewrScorp A WNS2 7.55 0.97 Nextracker NKT 58.60 0.53 Nike NKT 58.60 0.53 0.03 Nort 2.68 0.03 Nike NKT 58.60 0.53 0.03 Nort 2.68 0.01 Nordracker NKT 58.60 0.53 0.03 Nort 5.26 0.03 NorthermTrust NKT 58.60 0.53 1.71 NorthermTrust 174.7 3.55 0.11 <td>RB Global RBA 68.14 -0.50 RELX RELX 42.08 -0.90 RPM RPM 109.53 1.72 RTX RTX 91.14 0.63 RalphLauren RL 17.80 2.79 RATX RTX 91.14 0.63 RalphLauren RL 17.80 2.79 RadymodJames RL 177.80 2.79 ReagencyCtrs REG 6.070 -0.62 RegencyCtrs REG 6.046 0.46 RegionsFinit FL8.40 0.46 RedinsGrp Red 16.84 1.47 1 1.48 RenaissanceR R26.24 0.30 Rentokillinit TO 2.70 ResdurantBrands QSR RSC 10.70 7.70 1.44 ReplicitSvcs 824 0.30 Rentokillinit RTO 2.57 0.14 ReplicitSvcs 7.27 1.25 Rewority RXT 10.33 0.35 Roberthalf R</td><td>I TAL Education TAL 14.36 0.77 TC Energy TRP 38.31 0.78 TD Synnex SNX 10190 0.76 TE Connectivity TEL 143.29 -0.76 Telus TU 17.62 0.06 Ternium TX 37.95 0.44 TIM TIMI 11.83 1.53 TX TJX 90.80 -0.67 TK0 TK0 87.08 0.69 TK0 TMUS 11.67 -0.43 TROWEPrice TRWI 105.99 3.66 Takedar/harm TSM 13.04 -2.65 Takedar/harm TSM 14.31 0.07 Tapaelsources TGP 149.40 2.87 TechnipFMC FTI 14.34 1.44 Targate TGT 149.40 2.87 Takedar/harm TK 1.42 1.920 0.06 Takedar/harm TEK 3.64 1.44 1.44 Targate</td></td> | KoreaElecPwr FZP 7.76 0.08 Kradger KHC 36.36 0.39 Kroger KR 45.84 0.43 LKQ LKQ 49.17 1.23 LPL Financial LPLA 251.44 3.31 1.31 L3HarrisTech LHX 21.12.6 1.42 LabGorpfAmerica LH 227.45 4.86 LamaResearch LCX 0.30 -5.88 Lamaresearch LCX 1.44 1.44 LabGorpfAmerica LH 227.45 4.86 Lamaresearch LCX 1.48 1.44 LasVegasSands LVS 4.46 0.44 LatticeSemi LSC 71.00 1.26 Learn LEA 137.46 1.01 LeendelStock LEN 14.71.8 4.06 Learnar B LEN 147.11 4.02 1.489 Leandrad LERD LEN 157.91 4.89 1.01 LibertyGlobal LERD 4 2.01 1.11 | NationalGrid NGG 64,58 0.36
NatWest NWG 5.34 -0.08 NetApp NRTS 5.04 -0.08 NetEase NTTS 10.06 0.81 NetEsse NTS 10.08 1.43 NetFlix NRTS 10.03 1.87 Newrorine NRIX 150.43 -1.87 Newront NEW 32.56 0.77 NewrScorp A WNS2 2.07 0.03 NewrScorp A WNS2 0.03 NewrScorp A WNS2 7.55 0.97 Nextracker NKT 58.60 0.53 Nike NKT 58.60 0.53 0.03 Nort 2.68 0.03 Nike NKT 58.60 0.53 0.03 Nort 2.68 0.01 Nordracker NKT 58.60 0.53 0.03 Nort 5.26 0.03 NorthermTrust NKT 58.60 0.53 1.71 NorthermTrust 174.7 3.55 0.11 <td>RB Global RBA 68.14 -0.50 RELX RELX 42.08 -0.90 RPM RPM 109.53 1.72 RTX RTX 91.14 0.63 RalphLauren RL 17.80 2.79 RATX RTX 91.14 0.63 RalphLauren RL 17.80 2.79 RadymodJames RL 177.80 2.79 ReagencyCtrs REG 6.070 -0.62 RegencyCtrs REG 6.046 0.46 RegionsFinit FL8.40 0.46 RedinsGrp Red 16.84 1.47 1 1.48 RenaissanceR R26.24 0.30 Rentokillinit TO 2.70 ResdurantBrands QSR RSC 10.70 7.70 1.44 ReplicitSvcs 824 0.30 Rentokillinit RTO 2.57 0.14 ReplicitSvcs 7.27 1.25 Rewority RXT 10.33 0.35 Roberthalf R</td> <td>I TAL Education TAL 14.36 0.77 TC Energy TRP 38.31 0.78 TD Synnex SNX 10190 0.76 TE Connectivity TEL 143.29 -0.76 Telus TU 17.62 0.06 Ternium TX 37.95 0.44 TIM TIMI 11.83 1.53 TX TJX 90.80 -0.67 TK0 TK0 87.08 0.69 TK0 TMUS 11.67 -0.43 TROWEPrice TRWI 105.99 3.66 Takedar/harm TSM 13.04 -2.65 Takedar/harm TSM 14.31 0.07 Tapaelsources TGP 149.40 2.87 TechnipFMC FTI 14.34 1.44 Targate TGT 149.40 2.87 Takedar/harm TK 1.42 1.920 0.06 Takedar/harm TEK 3.64 1.44 1.44 Targate</td> | RB Global RBA 68.14 -0.50 RELX RELX 42.08 -0.90 RPM RPM 109.53 1.72 RTX RTX 91.14 0.63 RalphLauren RL 17.80 2.79 RATX RTX 91.14 0.63 RalphLauren RL 17.80 2.79 RadymodJames RL 177.80 2.79 ReagencyCtrs REG 6.070 -0.62 RegencyCtrs REG 6.046 0.46 RegionsFinit FL8.40 0.46 RedinsGrp Red 16.84 1.47 1 1.48 RenaissanceR R26.24 0.30 Rentokillinit TO 2.70 ResdurantBrands QSR RSC 10.70 7.70 1.44 ReplicitSvcs 824 0.30 Rentokillinit RTO 2.57 0.14 ReplicitSvcs 7.27 1.25 Rewority RXT 10.33 0.35 Roberthalf R | I TAL Education TAL 14.36 0.77 TC Energy TRP 38.31 0.78 TD Synnex SNX 10190 0.76 TE Connectivity TEL 143.29 -0.76 Telus TU 17.62 0.06 Ternium TX 37.95 0.44 TIM TIMI 11.83 1.53 TX TJX 90.80 -0.67 TK0 TK0 87.08 0.69 TK0 TMUS 11.67 -0.43 TROWEPrice TRWI 105.99 3.66 Takedar/harm TSM 13.04 -2.65 Takedar/harm TSM 14.31 0.07 Tapaelsources TGP 149.40 2.87 TechnipFMC FTI 14.34 1.44 Targate TGT 149.40 2.87 Takedar/harm TK 1.42 1.920 0.06 Takedar/harm TEK 3.64 1.44 1.44 Targate
 | VulcanMatis VMC 240.13 0.13 WLX Y Z WEC Energy WEC 78.37 0.82 WEX WEX 210.35 1.79 WPC 76.85 0.53 1.79 WPC 76.85 0.53 1.79 WPC 76.85 0.33 0.21 Wabrensbots WB 22.63 0.39 Walarensbots WB 22.63 0.39 Walarensbots WB 22.63 0.30 WarnerHusic WMG 30.36 0.65 Wasteo WA 154.26 0.032 Waters WAT 230.20 -2.62 Watsco WS0 410.40 5.12 Watsco WG 128.42 -0.30 Watsco WG 22.62 -2.62 WebsterFin WB 47.48 0.74 Wetsco WS0 40.04 5.11 WescoIntl WCC 192.53 -3.01 Westerhigital WDC 57.32 0.50 Westerhigital WDC 57.32 0.50 Westerhigital WDC 57.32 0.50 </td |
| AlexandriaRIEst ARE 11.79 1.75 BankWontreal BMO 93.83 1.19 C AlexandriaRIEst ARE 11.79 1.75 BankWorkW Mellon BK 55.62 0.40 1 c AlighaTech ALGN 324.4 0.71 BankWorkScotia BMS 47.39 0.39 Ch AllantEnergy LNT 48.46 0.73 BankWorkScotia BMS 47.39 0.39 Ch Allastate ALLE 133.57 1.66 BarricKGold GOL 14.73 0.06 Cr Allstate ALL 153.32 -0.71 Bath&Bod/Wks BBW 44.74 0.02 Cr Allyhabet A GOG 14.73 40 BarricKoold GOL 74.37 0.40 Cr Alphabet C GOG 14.73 40 BelGene BGNE 146.57 -0.41 Ch AltariEng ALTR 90.02 2.24 Bertkley Systems BS7 1.43 0.45 Cr Amcor AMC 91.8 0.02 1 Berkley WRB 80.71 0.45 Cr Amcor AMC 91.8 0.02 1 Berkley WRB 80.71 0.65 Ch Amcor AMC 9
 | $\begin{tabular}{ c c c c c c } \begin{tabular}{ c c c c } \hline Rer & River & Ri$ | EQT EQT EQT 34,93 6,60 i EagleMaterials EXP 246,37 3,15 i EagleMaterials EXP 246,37 3,15 i EattWestBorp EWBC 7,16,3 2,22 EastGroup ECP 186,30 3,15 Eastmanchem EMN 33,22 1,48 Eastmanchem ENN 33,42 1,48 Easton ETN 24,45 3,90 eBay EBAY 43,44 1,00 0,33 Edisonint EC 12,89 0,20 2,21 EdiancoAnimal ELAN ELAT 2,21 2,11 1,13 2,21 Elastic ETC 127,68 7,71 2,21 1,14 1,17 2,00 Elastic ELAN ELAN 1,14 1,17 2,01 1,14 Elastic EAT
1,24,9 1,14 1,40 1,14 Elastic EAT 1,40 1,14 1,40 1,14 Endersti EL T,24 | GDaddy GDV 112.31 -0.41 GoldFields GFI 3.70 0.22 GoldFields GFI 3.70 0.22 Granger GRAB 3.34 -0.09 Graco GGG 8.34 -0.02 Grainger GWW 947.21-11.80 Grab/14 -0.22 GraphergortSur ASR 299.25 -7.66 Guidewire GWE 11.778 22 GopAeropatrux ASR 299.25 -7.66 Guidewire GWE 11.778 0.22 HCA Heatthcare 110.10 3.34 HDEC Bank HDB 3.50.0 -0.75 HSE MSE MSE 3.30 -0.71 HSEC Bank HDB 3.60 0.27 HSEC MSE HSE 3.60 0.27 HSEC MSE HSE 3.60 0.21 Haltiontron HA 8.30 0.20 Haltiontron HA 8.32 0.30 Haltiontron HA 3.25 0.20 <td>KoreaElecPwr KEP 7.76 0.08 KraftHeinz KHC 36.36 0.39 Kroger KR 45.84 0.43 LKQ LKQ 49.17 1.23 LPL Financial LPLA 251.44 3.31 1.31 L3HarrisTech LHX 211.26 1.42 LabGorpá/merica LH 227.45 4.86 Lamaresaera HCX 200.00 -3.58 Lamaresaera LRCX 200.00 -3.58 Lamaresaera LRCX 200.00 -3.26 Lardreseara LRCX 200.00 -3.26 Learar LA 1.74 LegardBlotch LEGN 60.48 -0.49 Ledolos L005 1.48 Lennar B LEN 147.18 4.06 Lennar B LEN 147.14 4.89 Lennar B LEN 147.91 4.89 Lennar B LEN 147.14 4.06 Lennar B LEN 47.024 1.08 LabetyBroadbandt LBRD 62.10 1.10 LibetyBroadbandt LBRD 46.1.19 1.02 LibetyBroadbandt LBRD 46.1.19 1.02</td> <td>NationalGrid NGG 64,58 0.36 NatWest NWG 5.34 -0.06 NetApp NRVE 5.03 -0.08 NetAps NTTS 100.05 1.43 NetFlix NTTS 100.05 1.43 NetRix NTTS 100.05 1.43 NetRix NTTS 100.07 1.87 Newrocrine NBIX 100.07 0.03 Newrocrop A NWS 2.00 0.03 Newrocrop A NWS 2.00 0.03 Nextracker NKT 58.60 0.53 Nike NKT 58.60 0.53 Nike NKT 58.60 0.53 Nike NKT 58.60 0.53 Nordisource NI 2.56 0.38
Nordisource NI 2.53 0.50 Nordisource NI 2.53 0.51 Nordisource NU 3.88 0.01 Nordisource</td> <td>RE Global RBA 68.14 -0.50 RELX REX 42.08 -0.40 RPM RPM 42.08 -0.40 RPM RTX 91.14 0.63 RalphLauren RTX 91.14 0.63 RalphLauren RL 177.80 2.79 Radindames RJF 11.703 2.15 ReaglRexond RX 154.22 2.28 RegalRexond RX 154.22 2.28 RegaleRexond RX 154.22 2.28 RegaleRexond RX 154.22 2.28 RegonsFini RF 18.46 0.46 ReinsGrp RGA 163.44 1.47 RehaisanceSteel RS 298.47 -1.14 RenaissanceRe RNE 22.62 0.30 RetundtStost QSR 78.27 1.49 RestauratBrank QSR 78.27 1.25 Revvity RUF 1.33 0.35 RobertHaff RH 1.34 0.32 Riobinhood ROD</td> <td>I AL Education TAL 14.36 0.77 TC Energy TRP 38.31 0.78 TD Synnex SNX 10190 0.76 TE Connectivity TR 38.31 0.78 TE Connectivity TU 17.62 0.06 Telus TU 17.62 0.66 Ternium TX 37.95 0.44 TIM TIMB 18.33 1.54 TIM TIMB 18.38 1.54 TIX TIX 80.68 0.67 TKO TK08 7.08 0.95 T-MobileUS TMUS 16.176 0.43 TROWEPICE TROW 10.92 0.36 Taiwansemi Taiwansemi TSM 14.43 1.07 Tagakesourcestrew TRO 43.41 1.44 Targakesourcestrew TSK 14.20 2.87 Targakesourcestrew TEK 32.73 0.99 ErchangtAff TST 14.09 2.87 Targakesour</td> <td>VulcanMatis VMC 240.13 0.13 W X Y Z WEC Energy WEC 78.37 0.82 WEX WEX 210.35 1.79 W.P.Carey WPC 49.19 -0.21 Wabreensbox WAP 49.19 -0.21 Wabreensbox WAB 137.07 0.39 Walgreensboxts WAB 2.63 0.39 Walgreensboxts WAB 2.63 0.39 Walgreensboxts WME 3.63 0.65 Warner/Nucsi: CWIB 3.63 0.65 Warner/Nucsi: CWIB 3.63 0.65 Water 50 WAT 320.20 -2.62 Watsco WA5 20.20 -2.62 Watsco WAT 218.00 -2.26 Watsco WS5 70.11 Westerbir WES 57 -11 Westerbird WCT 192.53 -1.30 Westerbird -2.20 0.86 Weltower WEL 87.55 0.11 Westerbird WCS 120.50 -3.31 Westerbird WES 20.50 1.82 -5.01 -3.31 Westerbird WCS 120.50 <t< td=""></t<></td> | KoreaElecPwr KEP 7.76 0.08 KraftHeinz KHC 36.36 0.39 Kroger KR 45.84 0.43 LKQ LKQ 49.17 1.23 LPL Financial LPLA 251.44 3.31 1.31 L3HarrisTech LHX 211.26 1.42 LabGorpá/merica LH 227.45 4.86 Lamaresaera HCX 200.00 -3.58 Lamaresaera LRCX 200.00 -3.58 Lamaresaera LRCX 200.00 -3.26 Lardreseara LRCX 200.00 -3.26 Learar LA 1.74 LegardBlotch LEGN 60.48 -0.49 Ledolos L005 1.48 Lennar B LEN 147.18 4.06 Lennar B LEN 147.14 4.89 Lennar B LEN 147.91 4.89 Lennar B LEN 147.14 4.06 Lennar B LEN 47.024 1.08 LabetyBroadbandt LBRD 62.10 1.10 LibetyBroadbandt LBRD 46.1.19 1.02 LibetyBroadbandt LBRD 46.1.19 1.02 | NationalGrid NGG 64,58 0.36 NatWest NWG 5.34 -0.06 NetApp NRVE 5.03 -0.08 NetAps NTTS 100.05 1.43 NetFlix NTTS 100.05 1.43 NetRix NTTS 100.05 1.43 NetRix NTTS 100.07 1.87 Newrocrine NBIX 100.07 0.03 Newrocrop A NWS 2.00 0.03 Newrocrop A NWS 2.00 0.03 Nextracker NKT 58.60 0.53 Nike NKT 58.60 0.53 Nike NKT 58.60
0.53 Nike NKT 58.60 0.53 Nordisource NI 2.56 0.38 Nordisource NI 2.53 0.50 Nordisource NI 2.53 0.51 Nordisource NU 3.88 0.01 Nordisource | RE Global RBA 68.14 -0.50 RELX REX 42.08 -0.40 RPM RPM 42.08 -0.40 RPM RTX 91.14 0.63 RalphLauren RTX 91.14 0.63 RalphLauren RL 177.80 2.79 Radindames RJF 11.703 2.15 ReaglRexond RX 154.22 2.28 RegalRexond RX 154.22 2.28 RegaleRexond RX 154.22 2.28 RegaleRexond RX 154.22 2.28 RegonsFini RF 18.46 0.46 ReinsGrp RGA 163.44 1.47 RehaisanceSteel RS 298.47 -1.14 RenaissanceRe RNE 22.62 0.30 RetundtStost QSR 78.27 1.49 RestauratBrank QSR 78.27 1.25 Revvity RUF 1.33 0.35 RobertHaff RH 1.34 0.32 Riobinhood ROD | I AL Education TAL 14.36 0.77 TC Energy TRP 38.31 0.78 TD Synnex SNX 10190 0.76 TE Connectivity TR 38.31 0.78 TE Connectivity TU 17.62 0.06 Telus TU 17.62 0.66 Ternium TX 37.95 0.44 TIM TIMB 18.33 1.54 TIM TIMB 18.38 1.54 TIX TIX 80.68 0.67 TKO TK08 7.08 0.95 T-MobileUS TMUS 16.176 0.43 TROWEPICE TROW 10.92 0.36 Taiwansemi Taiwansemi TSM 14.43 1.07 Tagakesourcestrew TRO 43.41 1.44 Targakesourcestrew TSK 14.20 2.87 Targakesourcestrew TEK 32.73 0.99 ErchangtAff TST 14.09 2.87 Targakesour
 | VulcanMatis VMC 240.13 0.13 W X Y Z WEC Energy WEC 78.37 0.82 WEX WEX 210.35 1.79 W.P.Carey WPC 49.19 -0.21 Wabreensbox WAP 49.19 -0.21 Wabreensbox WAB 137.07 0.39 Walgreensboxts WAB 2.63 0.39 Walgreensboxts WAB 2.63 0.39 Walgreensboxts WME 3.63 0.65 Warner/Nucsi: CWIB 3.63 0.65 Warner/Nucsi: CWIB 3.63 0.65 Water 50 WAT 320.20 -2.62 Watsco WA5 20.20 -2.62 Watsco WAT 218.00 -2.26 Watsco WS5 70.11 Westerbir WES 57 -11 Westerbird WCT 192.53 -1.30 Westerbird -2.20 0.86 Weltower WEL 87.55 0.11 Westerbird WCS 120.50 -3.31 Westerbird WES 20.50 1.82 -5.01 -3.31 Westerbird WCS 120.50 <t< td=""></t<> |
| AlexandriaRiEst ARE 11:79 1.75 BankMontreal BMO 93.83 1.19 C.C. AlexandriaRiEst ARE 11:79 1.75 BankMorteal BMO 93.83 1.19 C.C. Alighatech ALGN 302.44 0.77 BankMorteal BMO 93.83 1.19 C.C. Alighatech ALGN 302.44 0.77 BankWY Mellon BK 55.62 0.40 I.C. Alighatech ALGN 302.44 0.77 Barcickost BNS 47.39 0.39 Ch Allastate ALGN 302.44 0.77 Barcickost BNS 47.39 0.39 Ch Allastate ALGN 302.44 0.78 Barcickost BNS 47.39 0.39 Ch Allastate ALL 159.32 0.71 Bath&BodyWks BNS 47.39 0.30 CH Allyhabet C GOOG 148.73 -1.49 BelGene BONE 146.57 0.41 Ch Alphabet C GOOG 148.73 -1.49 BelGene BONE 146.57 0.41 Ch Barkely Systems BS7 1.43 0.23 Ch Attria MO 40.55 0.44 Berkley WRB 80.71 0.23 Ch Amcor Amcor ABF 2.60 CL BerkHathwy B BKA 570702-190.00 Ch A
 | PartraisEllFas: EBR 8.84 0.05 CarevelTherap CER 43.10 0.22 CarevelTherap CER 25.78 3.56 harterComms CHT 27.97 6.76 harterComms CHT 28.93 1.08 harterComms CHT 28.93 1.08 harterComms CHT 28.93 1.08 heneredenergrup LMG 15.83 0.90 heneredenergrup CHF 7.75 0.73 hewy UWY 17.53 0.13 hewy UWY 17.53 0.13 hurch60/wgH CHD 8.89 9.00 hurch60/wgH CHD 8.89 0.10 hurch60/wgH CHD 8.89 0.13 hurch60/wgH CHD 8.89 0.13 hurch60/wgH CHD 8.89 0.14 ligna CI 337.25 0.16 hurch60/wgH CHD 2.24 1.72
 | EQT EQT S493 6.60 FagleMaterials EXP 246.37 3.15 EastlwetBhop EWBC 71.63 2.22 EastGroup EGP 185.30 -8.81 EastmactBhop EWBC 71.63 2.22 EastGroup EGP 185.30 -8.81 EastmactBhom B182 1.48 Eaton ETN 274.05 -3.91 eBay EBAY 43.49 1.06 Ecopabe EC 20.29 0.26 Ecopatoria EC 12.98 0.82 EdwardsLiffe EW 87.12 2.11 Elastic ESTC 127.68 -7.11 ElbitSystems EST 127.64 -7.11 Elastic EST 127.64 -7.13 0.48 1.48 Enordigae EMB 34.80 0.64 1.40 1.40 EndersonElec EMB 34.80 0.64 1.40 1.40 EndersonElec EMB 34.80 0.64 1.40 1.40 Endersonelec EMB 34.80 0.51 | GDDady GDDY 112.31 -0.61 GoldFields GFI 13.70 0.22 GoldFields GFI 13.70 0.22 GoldFields GFI 13.70 0.22 Grang GRAB 33.4 -0.00 Grainger GGG BKI -0.02 GraphicPkg GPK 57.24 0.47 GraphicPkg GPK 157.87 -3.97 GopAeropotTux XSR<299.25
 | KoreaElecPwr KEP 7.76 0.08 KraftHeinz KHC 36.36 0.39 Kroger KR 45.84 0.43 LKQ LKQ 49.17 1.23 LPL Financial LPLA 251.44 3.31 1.42 LabGrapfAmerica LH 221.45 4.86 LamResearch LRCY 2008.0 -3.58 LamarAdv LAMR 107.20 1.28 LasVegasSands LVS 54.46 0.84 LasVegasSands LVS 54.46 0.84 LasVegasSands LVS 54.46 0.84 Learen LEGN 137.46 1.01 LegendBlotech LEGN 147.47 1.28 Learen LERM 147.6 1.03 Lennar A LEN 157.91 4.89 Lennar A LEN 157.91 4.89 Lennar A LEN 147.71 1.49 Lennar A LEN 147.71 1.20 LibertyBroadband LBTV 1.915 0.06 LibertyGlobal LBTV 1.915 0.06 LibertyGromOne A FWOM 61.19
 | NationalGrid NGG 64.58 0.36 NatWest NWG 5.34 -0.08 NetApp NITS 0.60 0.81 NetAps NITS 10.00 1.43 NetFilx NTES 10.00 1.43 Netfilx NFLX 57.85 3.47 Netfilx NFLX 57.85 3.47 Netfilx NFLX 57.85 3.47 Netfilx NFLX 57.85 3.47 Netfiltx NFLX 57.85 3.47 Netfiltx NFLX 57.85 0.77 NewsCorp AWS 2.00 0.33 Netfilt 0.43 Newmont NEWS 2.00 0.03 NextEraEnergy NEE 57.55 0.97 Newtcare NUK 10.74 2.68 0.13 Nordiko NOK 2.64 0.13 NordikSouther NNC AL2 0.38 1.01 Nordikother NNC 2.62 0.38 Nordiks NOK 10.07 | RB (obal RBA (68.14 - 0.50) RELX REX 42.08 -0.40 RPM RPM (95.3) 1.72 RTX RTX 91.14 -0.63 RalphLaurer RL 17.78 2.79 RaymondJames RJ 117.03 2.15 ReagiRexond RX 154.32 2.28 RegeneryCtrs REG (0.70) 0.62 RegenPharm REGN 947.06 -6.36 RegeneryCtrs REG (0.70) 0.62 RegionsFini RF 1.846 0.47 Reinacster RS 28.71 -1.14 RenaissanceR RNZ 25.24 0.30 Rentokillnit RTO 25.70 0.42 Resbued RMD 132.52 -1.11 RestauantBrands QSR 78.27 1.25 RevfordindBaset PS 2.43 -0.32 Robinhood RUN 12.03 -0.32 Robinhood 0.82 Robinhood HBL 31.04 0.45 RobertHalf RH 11.96 0.82 Robinhood HBL 32.74 -0.66 RoketCos -1.71 RoketCos | I AL Education TAL 14.36 0.77 TC Energy TRP 38.31 0.78 TD Synnex SNX 10.190 0.76 TD Synnex SNX 10.190 0.76 TE Connectivity TEL 143.29 -0.76 Telus TU 1.7.62 0.06 Ternium TX 37.95 0.44 TFI Intl TFI 143.84 1.54 TIM TIMB 18.37 0.15 TKO TKO 87.08 0.95 T-MobileUS TMUS 16.176 -0.43 1.04 TROWEPrice TKOM 199.99 3.66 TalwanSemi TSM 130.46 -2.55 Takedapharm TAK 1.43 1.04 -2.67 1.32 0.35 Takedapharm TAK 1.43 1.43 1.42 Tagestry
 1.36 0.16 TechnipFMC FTU TS2.27 0.30 TechnipFMC 1.42 0.25 TechnipFMC 1.42 0.25 TechnipFMC 1.42 0.25 TechnipFMC 1.4 | VulcanMatis VMC 240.13 0.13 WLX YZ V WEC Energy WEC 78.37 0.82 WEX WEX 210.35 1.79 WPA WPC 49.19 -0.21 WD4ber WPP 49.19 -0.21 Wabrestost WBA 22.63 0.39 WalrerenStost WBA 22.63 0.39 WalrerenStost WBA 22.63 0.39 WalrerenStost WBA 22.63 0.39 WarnerMusic WMG 36.36 0.65 Wastedmask CMMG 40.51 2.26 Watsco WAT 320.20 -2.62 Watsco WS 410.40 -51.2 Watstos WS 47.48 0.74 Westsco WS 50 0.11 WescoIntl WCC 192.53 -1.30 WestPamSus WK 44.64 0.41 9.20 Wester/Bild WDC 57.32 0.50 WesterMidstm WES 28.50 0.11 WescoIntl WCC 192.53 -1.30 WesterMidstm WES 28.55 0.50 1.82 Westanbligtal WDC 57.32 0.50 Wes |
| AlexandriaRIEst ARE 11.79 1.75 BankMontreal BMO 93.83 1.19 C. AlexandriaRIEst ARE 11.79 1.75 BankMort Mellon BK 55.62 0.40 1 cc AlighaTech ALGN 302.44 0.70 BankWY Mellon BK 55.62 0.40 1 cc Allighatech ALGN 302.44 0.70 BankWorksoctotia BNS 47.39 0.39 Ch Allegion ALLE 133.57 1.66 BarricKGold GOLD 14.73 0.06 Cr Allstate ALL 153.32 -0.71 Bath&DodyWixs BBW 44.74 0.02 Cr Allyhabet A GOGG 148.73 49 BelGene BGNE 146.57 -0.41 Ch Alphabet C GOGG 147.53 47 BelfRing BRB 59.83 0.45 Cr Altaria MO 40.55 0.44 BelfRing BRB 59.83 0.45 Cr Attria MO 40.55 0.44 BelfRing BRB 59.83 0.45 Cr Attria MO 40.55 0.44 BerKlethtwy A BRK 59702-19%.00 Ch
 | $\begin{tabular}{ c c c c c } \begin{tabular}{ c c c c c } \end{tabular} \begin{tabular}{ c c c c } \end{tabular} \begin{tabular}{ c c c c } \end{tabular} \end{tabular} \end{tabular} \begin{tabular}{ c c c c } \end{tabular} \end{tabular} \end{tabular} \begin{tabular}{ c c c c } \end{tabular} \end{tabular} \end{tabular} \end{tabular} \end{tabular} \begin{tabular}{ c c c c } \end{tabular} t$ | EQT EQT S4,93 6,60 i EagleMaterials EXP 246,37 3,15 i EagleMaterials EXP 246,37 3,15 i EastWestBino, EWE 7,16,3 2,22 EastGroup ECP 182,30 -0,81 Eastmanchem EMN 33,82 1,48 Eatom ECP 182,40 1,60 Econe ELAV 43,49 1,60 Ecopetrol EC 12,80 0,20 Edisoninti ELX 16,17 0,03 Edisoninti ELX 16,17
 0,20 Elastic EST 21,01 -1,01 Elancocharina ELM 16,17 0,20 Elastic EST 21,01 -1,14 1,01 Elastic EST 21,01 -1,14 1,01 1,02 Elastic EST 21,01 -1,14 1,01 1,02 1,02 Elastic EST 21,01 1,14 1,02 1,02 <t< td=""><td>GODAdy GDV 112.31 -0.41 GoldFields GFI 3.70 0.22 Godad GRAB 3.70 0.22 Graco GRAB 3.34 -0.09 Graco GRAB 3.34 -0.09 Graco GGW GRAV -1.180 Graphager GWW 947.21-11.80 Graphager GopAeropathy ASR 2.99.25 -7.66 Guidewire GWE 1.97.78 -2.97 GopAeropathy ASR 2.99.25 -7.66 Guidewire GWE GWE 3.30 -0.75 HF Stondar DINO 53.00 -0.75 HSE MASD 53.00 -0.76 HAMCHARINA HDB 3.60 0.20 HWorld HTT 23.00 0.41 Haleon HLN 8.18 0.02 Haltow HLN 8.12 0.31 Haltow HLN 8.13 0.20 Haltow</td><td>KoreaElecPwr KEP 7.76 0.08 KraftHeinz KHC 36.36 0.39 Kroger KR 45.84 0.43 LKQ LKQ 49.17 1.23 LPL Financial ILPL 251.44 3.31 2.34 LaBrarisTech LHX 211.26 1.42 LabGopafAmerica LH 227.47 4.86 LamResearch LEX 21.26 1.42 LabKopafAmerica LH 227.47 4.86 LamResearch LEX 27.47 4.86 Lawrossams LEX 1.42 0.31 LasvegasSands LVS 5.4.46 0.84 LatticeSerni LSCC 71.00 1.26 Lear LEA 13.74 2.71 LegendBiotech LEGN 6.0.48 -0.49 Lear LEN 14.71.18 4.06 Lear LEN 157.91 .89 Lennar A LEN 157.91 .89 Lennar A</td><td>NationalGrid NGG 64,58 0.36 NatWest NWG 5.34 -0.06 NetApp NRMS 5.04 -0.08 NetAps NTTS 10.06 0.81 NetAps NTTS 10.06 0.81 NetFlix NTTS 10.03 1.87 Neurocrine NBIX 130.03 1.87 Newmont NEW 32.56 0.77 NewsCorp B NWS2 2.07 0.03 Newtracker NKT 58.60 0.53 Nike NKX 58.60 0.53 Nike NKX 58.60 0.53 Noka NCK 32.68 0.01 Nordracer NKT 58.60 0.53 Noka NCK 32.60 0.03 Nordracer NKT 58.60 0.51 Nordracer NK 54.50 0.01 Nordracer NK 54.50 0.01 Nordracer NK 54</td><td>RB Global RBA 68.14 -0.50 RELX RELX 42.08 -0.40 RPM RPM 109.53 1.72 RTX RTX 91.14 0.63 RalphLauren REJ 1.728 2.79 RTX RTX 91.14 0.63 RalphLauren RL 1.780 2.79 Radamames RJT 11.703 2.15 ReaginRexinor dRX 152.42 2.28 RegencyCtrs REG 60.70 -0.62 RegensPharm REM 94.06 -0.46 RegionSFinil RF 18.46 0.46 Reainssorie RM 2.22.4 ReadistanceSteel RS 208.47 -1.14 RelanceSteel RS 2.02.4 .030 Renbilstockscs RSG 10.700 1.70 1.72 Res RepublicXscs RSG GIZ.01 -1.49 Restauranteando QSR 7.82 -1.21 Revitity RUN 16.33 -3.35 RobertHalf RH 8.19 0.35</td><td>I AL Education TAL 14.36 0.77 TC Energy TRP 38.31 0.78 TD Synnex SNX 10190 0.76 TE Connectivity TR 38.31 0.78 TE Connectivity TU 17.62 0.06 Telus TU 17.62 0.66 Ternium TX 37.95 0.44 TIM TIMB 18.33 1.54 TIX TX 17.95 0.44 TIM TIMB 18.37 0.15 TKO TK0 87.08 0.67 TRKO TK0 TK0 0.70 0.44 TROWEPICE TKW 10.49 3.66 Takwashwashemi TSM 14.04 0.7 7 TakedaPharm TSM 14.41 1.07 TagaResources 1.42 TagaResources 1.42 TagaResources 1.42 TagaResources 1.42 TagaResources 1.42 1.42 TagaResources 1.42 1.42 TagaResou</td><td>I VulcanMatis VMC 240.13 0.13 WEX Y Z VEX WEX WEX 1.03 WEX WEX 2.035 WP WEX 1.035 WPC F08.9 7.09 WDAtec WAB 1.037.0 0.39 Wahree WAB 1.07.0 0.102 Wahree WAB 1.07.0 0.102 WarnerBrosA WBD 9.06 0.32 WarnerMusic WMB 2.63 0.65 WasteMBD 9.06 0.32 WarnerMusic WMB 3.043 0.65 WAST 20.02 2.62 Watsco WM 188.26 0.00 Waters WAT 320.20 2.62 WAST 20.20 2.62 Watsco WS0 2.62 Watsco WS0 40.04 5.12 VAB 2.26 Watsco 9.00 Watsco WS0 40.04 5.12 VAB 2.26 Watsco 9.00 Watsco WS0 40.04 5.12 VAB 2.26 Watsco 9.00</td></t<> | GODAdy GDV 112.31 -0.41 GoldFields GFI 3.70 0.22 Godad GRAB 3.70 0.22 Graco GRAB 3.34 -0.09 Graco GRAB 3.34 -0.09 Graco GGW GRAV -1.180 Graphager GWW 947.21-11.80 Graphager GopAeropathy ASR 2.99.25 -7.66 Guidewire GWE 1.97.78 -2.97 GopAeropathy ASR 2.99.25 -7.66 Guidewire GWE GWE 3.30 -0.75 HF Stondar DINO 53.00 -0.75 HSE MASD 53.00 -0.76 HAMCHARINA HDB 3.60 0.20 HWorld HTT 23.00 0.41 Haleon HLN 8.18 0.02 Haltow HLN 8.12 0.31 Haltow HLN 8.13 0.20 Haltow
 | KoreaElecPwr KEP 7.76 0.08 KraftHeinz KHC 36.36 0.39 Kroger KR 45.84 0.43 LKQ LKQ 49.17 1.23 LPL Financial ILPL 251.44 3.31 2.34 LaBrarisTech LHX 211.26 1.42 LabGopafAmerica LH 227.47 4.86 LamResearch LEX 21.26 1.42 LabKopafAmerica LH 227.47 4.86 LamResearch LEX 27.47 4.86 Lawrossams LEX 1.42 0.31 LasvegasSands LVS 5.4.46 0.84 LatticeSerni LSCC 71.00 1.26 Lear LEA 13.74 2.71 LegendBiotech LEGN 6.0.48 -0.49 Lear LEN 14.71.18 4.06 Lear LEN 157.91 .89 Lennar A LEN 157.91 .89 Lennar A | NationalGrid NGG 64,58 0.36 NatWest NWG 5.34 -0.06 NetApp NRMS 5.04 -0.08 NetAps NTTS 10.06 0.81 NetAps NTTS 10.06 0.81 NetFlix NTTS 10.03 1.87 Neurocrine NBIX 130.03 1.87 Newmont NEW 32.56
 0.77 NewsCorp B NWS2 2.07 0.03 Newtracker NKT 58.60 0.53 Nike NKX 58.60 0.53 Nike NKX 58.60 0.53 Noka NCK 32.68 0.01 Nordracer NKT 58.60 0.53 Noka NCK 32.60 0.03 Nordracer NKT 58.60 0.51 Nordracer NK 54.50 0.01 Nordracer NK 54.50 0.01 Nordracer NK 54 | RB Global RBA 68.14 -0.50 RELX RELX 42.08 -0.40 RPM RPM 109.53 1.72 RTX RTX 91.14 0.63 RalphLauren REJ 1.728 2.79 RTX RTX 91.14 0.63 RalphLauren RL 1.780 2.79 Radamames RJT 11.703 2.15 ReaginRexinor dRX 152.42 2.28 RegencyCtrs REG 60.70 -0.62 RegensPharm REM 94.06 -0.46 RegionSFinil RF 18.46 0.46 Reainssorie RM 2.22.4 ReadistanceSteel RS 208.47 -1.14 RelanceSteel RS 2.02.4 .030 Renbilstockscs RSG 10.700 1.70 1.72 Res RepublicXscs RSG GIZ.01 -1.49 Restauranteando QSR 7.82 -1.21 Revitity RUN 16.33 -3.35 RobertHalf RH 8.19 0.35 | I AL Education TAL 14.36 0.77 TC Energy TRP 38.31 0.78 TD Synnex SNX 10190 0.76 TE Connectivity TR 38.31 0.78 TE Connectivity TU 17.62 0.06 Telus TU 17.62 0.66 Ternium TX 37.95 0.44 TIM TIMB 18.33 1.54 TIX TX 17.95 0.44 TIM TIMB 18.37 0.15 TKO TK0 87.08 0.67 TRKO TK0 TK0 0.70 0.44 TROWEPICE TKW 10.49 3.66 Takwashwashemi TSM 14.04 0.7 7 TakedaPharm TSM 14.41 1.07 TagaResources 1.42 TagaResources 1.42 TagaResources 1.42 TagaResources 1.42 TagaResources 1.42 1.42 TagaResources 1.42 1.42 TagaResou
 | I VulcanMatis VMC 240.13 0.13 WEX Y Z VEX WEX WEX 1.03 WEX WEX 2.035 WP WEX 1.035 WPC F08.9 7.09 WDAtec WAB 1.037.0 0.39 Wahree WAB 1.07.0 0.102 Wahree WAB 1.07.0 0.102 WarnerBrosA WBD 9.06 0.32 WarnerMusic WMB 2.63 0.65 WasteMBD 9.06 0.32 WarnerMusic WMB 3.043 0.65 WAST 20.02 2.62 Watsco WM 188.26 0.00 Waters WAT 320.20 2.62 WAST 20.20 2.62 Watsco WS0 2.62 Watsco WS0 40.04 5.12 VAB 2.26 Watsco 9.00 Watsco WS0 40.04 5.12 VAB 2.26 Watsco 9.00 Watsco WS0 40.04 5.12 VAB 2.26 Watsco 9.00 |
| AlexandriaRIEst ARE 11.79 1.75 BankMontreal BMO 93.83 1.19 C AlexandriaRIEst ARE 11.79 1.75 BankWY Mellon BK 55.62 0.40 1 c AlighartEnd LGN 3244 0.17 BankWY Mellon BK 55.62 0.40 1 c AllighartEnd LGN 3244 0.07 BankWY Mellon BK 57.32 0 6 AllighartEnd LGN 3244 0.07 BarkWorksoctub BNS 47.39 0.39 Ch Allistate ALIS 325.7 1.66 Barclays BCS 7.32 0 Allistate ALIS 325.7 1.66 Barclays BCS 7.39 0.39 Ch Allistate ALI 1.93.2 0.71 BarkBrokovscout BNS 47.39 0.30 Ch Ch Allyheinancial ALLY 37.03 0.49 BarkBrokovscout BNS 47.39 0.38 Ch BarkBrokovscout BNS 47.39 0.32 Ch Alphabet C GO0G 148.73 49 BerkBrokovscout BNS 47.39 0.38 0.45 Ch Attria Attria MO 0.55 Dect
 | $\begin{tabular}{ c } \hline CHT is EIR & is.44 0.05 \\ crevelTherap CER & is.40 0.25 \\ crevelTherap CER & is.40 0.25 \\ crevelTherap CER & is.40 0.25 \\ is.40 cm Strevel CH & is.40 0.25 \\ crevelTherap CH & is.40 0.25 \\ c$ | EQT EQT S4,93 0.60 EagleMaterials EXP 246.37 3.15 EastWestBorp EWE 71.63 2.22 EastGroup ECP 185.30 -0.81 Eastmanchem EMN 38.23 1.48 Eastmanchem EMN 38.23 1.48 Eastmanchem EMN 38.24 1.48 Eastmanchem EMN 38.24 1.40 I colab ECL 20.29 0.26 Ecopetrol EC 1.27.49 2.11 Ediacochimal ELAN 43.49 1.06 EdwardsLiffe EW 87.12 2.11 Elatoc EC 1.17.90 0.31 EdwardsLiffe EW 87.12 0.10 Elatoc EC
1.10.70 0.70 Elatoc EC 1.10 0.10 Elatoc ENT 1.40.81 0.10 Enderide ENT 1.40 0.10 Enderide ENT <td>GODAddy GDV 112.31 -0.41 GoldFields GFI 3.70 0.22 GoldFields GFI 3.70 0.22 Grado GRAB 3.32 0.09 Graco GRAB 3.34 -0.02 Grainger GWW 947.21-11.80 Grab 6.82 -0.22 Grachords GSW 947.21-11.80 Grab -1.92 -1.97 GopAeropottSur ASR 299.25 -7.66 Guidewire GWE 11.77 0.22 HOP ASR GWP.2 25.00 -0.75 HS INIO 5.300 -0.75 HS Chark HDB 5.300 -0.75 HS INIO 9.32 -0.20 HCA HILDE HDB 5.300 -0.75 HS INIO 9.32 -0.20 HDE HAR HDB 5.300 -0.75 HS INIO 9.32 -0.20 HACA HILDE HDB 5.300 -0.75 HS INIO 0.31 HAI HAISO 3.20</td> <td>KoreaElecPwr FZP 7.76 0.08 Kragtr KHC 36.36 0.39 Kroger KR 45.84 0.43 LKQ LKQ 49.17 1.23 LPL Financial LPLA 251.44 3.31 1.31 L3HarrisTech LHX 211.26 1.42 LabGrapfAmerica LH 227.45 4.86 LamResearch LRCX 908.00 -3.58 Lamarkov LAMR 107.20 1.28 Lambeveston LWX 101.14 0.31 1.24 LawegasSands LVS 5.44.6 0.84 LatticeSemi LSCC 71.00 1.26 Leara LA 1.37.46 0.71 1.23 1.24 1.24 0.31 LegardBlotch EGN LSCC 71.00 1.26 1.37 1.24 1.44 0.44 1.24 0.47 1.24 1.46 1.24 1.47 1.84 0.47 1.24 1.46 1.24 1.47 1.48 1.24 1.47 0.42 1.24 1.47</td> <td>NationalGrid NGG 64,58 0.36 NatWest NWG 5.34 -0.08 NetApp NITES 0.06 0.81 NetAps NTES 0.06 0.81 NetEsce NTES 0.081 1.043 NetFilts NTES 0.081 1.043 Newtorcrine NBIX 10.043 1.87 Newtorcorp NWS 2.077 NewsCorp A NWS 2.070 Newtorcorp NWS 2.050 0.03 Newtorcorp A NWS 2.060 Nextracker NXT 58.60 0.53 Nike 0.07 Nextracker NXT 58.60 0.53 Nike 0.05 Nokia NOK 3.62 0.03 Nordisource NI 2.68 NordioSoutherm NSC 2.532 0.91 Nordisource 1.01 NordioSoutherm NSC 2.033 0.10 1.01 1.01 NordioSoutherm NSC 2.050 NO 1.01<</td> <td>RB Global RBA 68.14 -0.50 RELX REX 42.08 -0.40 RPM RPM 109:53 1.72 RTX RTX 91.14 0.63 RalphLauren RT 17.80 2.79 RATX RTX 91.14 0.63 RalphLauren RL 177.80 2.79 ReaglRexond RRX 152.67 -0.09 RegalRexond RX 152.22 2.28 RegencyCtr:s REG 60.70 -0.62 RegensPharm REM 94.06 -0.42 RegionsFin RF 18.46 0.46 ReinsGrp Rd 18.41 1.47 RelanceSteel RS 20.47 -1.14 RenaissanceRe RNE 22.24 0.30 RepublicSvc:s RSG 172.00 -1.49 RestauratBands QSR 78.72 2.71 RestauratBands QSR -0.32 -0.32 Robrithdiftealty REX 2.24 -0.32 -0.32 -0.32 Robrithdiftealty<!--</td--><td>I AL Education TAL 14.36 0.77 TC Energy TRP 38.31 0.78 TD Synnex SIX 10.90 0.76 TD Synnex SIX 10.90 0.76 TE Connectivity TU 17.62 0.06 Ternium TX 37.95 0.44 TFI Intl 17.84 1.54 1.54 TIM TIMB 1.87.3 0.15 TX TX 98.08 -0.67 TKO TKO 17.08 0.95 T-MobileUS TIMUS 16.176 -0.43 TROWEPICE TRW 109.99 3.66 Takadapharm TAK 1.43 1.07 Tagakesources TRGP 8.51 1.42 Targeter TGT 14.30 0.07 Tagakesources TEF 3.80 0.16 TechnipACC TTN 3.02 0.66 Takedapharm TAK 1.43 0.07 Tagakesources 1.42 Targakesources TEF 3.20</td><td>I VulcanMatis VMC 240.13 0.13 WEX YEX 2 WEC Energy WEC 78.37 0.82 WEX WEX 210.35 1.70 WPP WPP 49.19 -0.21 Wabtee WBA 137.07 0.33 Walrensbots WBA 26.30 0.39 Walrensbots WBA 26.63 0.39 WarnerHousic WMB 29.60 0.32 WarnerBrosA WBD 9.96 0.32 WarnerBrosA WBD 9.96 0.32 WarnerHousic WM 36.36 0.65 Wastemgt WM 118.82 0.33 Waster WM 138.42 0.32 Wastewart WM 138.42 0.60 Watster WT 32.0.0 2.26 Watstewart WT 32.0.0 2.26 WestbartFin WBS 47.48 0.33 WestbarmWx WEL 87.55 0.11 WestorIntWx WEL 28.50 0.18 WestbarmWx WEL 28.50 0.02 WestbarmSyscy WT 40.66 <</td></td> | GODAddy GDV 112.31 -0.41 GoldFields GFI 3.70 0.22 GoldFields GFI 3.70 0.22 Grado GRAB 3.32 0.09 Graco GRAB 3.34 -0.02 Grainger GWW 947.21-11.80 Grab 6.82 -0.22 Grachords GSW 947.21-11.80 Grab -1.92 -1.97 GopAeropottSur ASR 299.25 -7.66 Guidewire GWE 11.77 0.22 HOP ASR GWP.2 25.00 -0.75 HS INIO 5.300 -0.75 HS Chark HDB 5.300 -0.75 HS INIO 9.32 -0.20 HCA HILDE HDB 5.300 -0.75 HS INIO 9.32 -0.20 HDE HAR HDB 5.300 -0.75 HS INIO 9.32 -0.20 HACA HILDE HDB 5.300 -0.75 HS INIO 0.31 HAI HAISO 3.20
 | KoreaElecPwr FZP 7.76 0.08 Kragtr KHC 36.36 0.39 Kroger KR 45.84 0.43 LKQ LKQ 49.17 1.23 LPL Financial LPLA 251.44 3.31 1.31 L3HarrisTech LHX 211.26 1.42 LabGrapfAmerica LH 227.45 4.86 LamResearch LRCX 908.00 -3.58 Lamarkov LAMR 107.20 1.28 Lambeveston LWX 101.14 0.31 1.24 LawegasSands LVS 5.44.6 0.84 LatticeSemi LSCC 71.00 1.26 Leara LA 1.37.46 0.71 1.23 1.24 1.24 0.31 LegardBlotch EGN LSCC 71.00 1.26 1.37 1.24 1.44 0.44 1.24 0.47 1.24 1.46 1.24 1.47 1.84 0.47 1.24 1.46 1.24 1.47 1.48 1.24 1.47 0.42 1.24 1.47 | NationalGrid NGG 64,58 0.36 NatWest NWG 5.34 -0.08 NetApp NITES 0.06 0.81 NetAps NTES 0.06 0.81 NetEsce NTES 0.081 1.043 NetFilts NTES 0.081 1.043 Newtorcrine NBIX 10.043 1.87 Newtorcorp NWS 2.077 NewsCorp A NWS 2.070 Newtorcorp NWS 2.050 0.03 Newtorcorp A NWS 2.060 Nextracker NXT 58.60 0.53 Nike
0.07 Nextracker NXT 58.60 0.53 Nike 0.05 Nokia NOK 3.62 0.03 Nordisource NI 2.68 NordioSoutherm NSC 2.532 0.91 Nordisource 1.01 NordioSoutherm NSC 2.033 0.10 1.01 1.01 NordioSoutherm NSC 2.050 NO 1.01< | RB Global RBA 68.14 -0.50 RELX REX 42.08 -0.40 RPM RPM 109:53 1.72 RTX RTX 91.14 0.63 RalphLauren RT 17.80 2.79 RATX RTX 91.14 0.63 RalphLauren RL 177.80 2.79 ReaglRexond RRX 152.67 -0.09 RegalRexond RX 152.22 2.28 RegencyCtr:s REG 60.70 -0.62 RegensPharm REM 94.06 -0.42 RegionsFin RF 18.46 0.46 ReinsGrp Rd 18.41 1.47 RelanceSteel RS 20.47 -1.14 RenaissanceRe RNE 22.24 0.30 RepublicSvc:s RSG 172.00 -1.49 RestauratBands QSR 78.72 2.71 RestauratBands QSR -0.32 -0.32 Robrithdiftealty REX 2.24 -0.32 -0.32 -0.32 Robrithdiftealty </td <td>I AL Education TAL 14.36 0.77 TC Energy TRP 38.31 0.78 TD Synnex SIX 10.90 0.76 TD Synnex SIX 10.90 0.76 TE Connectivity TU 17.62 0.06 Ternium TX 37.95 0.44 TFI Intl 17.84 1.54 1.54 TIM TIMB 1.87.3 0.15 TX TX 98.08 -0.67 TKO TKO 17.08 0.95 T-MobileUS TIMUS 16.176 -0.43 TROWEPICE TRW 109.99 3.66 Takadapharm TAK 1.43 1.07 Tagakesources TRGP 8.51 1.42 Targeter TGT 14.30 0.07 Tagakesources TEF 3.80 0.16 TechnipACC TTN 3.02 0.66 Takedapharm TAK 1.43 0.07 Tagakesources 1.42 Targakesources TEF 3.20</td> <td>I VulcanMatis VMC 240.13 0.13 WEX YEX 2 WEC Energy WEC 78.37 0.82 WEX WEX 210.35 1.70 WPP WPP 49.19 -0.21 Wabtee WBA 137.07 0.33 Walrensbots WBA 26.30 0.39 Walrensbots WBA 26.63 0.39 WarnerHousic WMB 29.60 0.32 WarnerBrosA WBD 9.96 0.32 WarnerBrosA WBD 9.96 0.32 WarnerHousic WM 36.36 0.65 Wastemgt WM 118.82 0.33 Waster WM 138.42 0.32 Wastewart WM 138.42 0.60 Watster WT 32.0.0 2.26 Watstewart WT 32.0.0 2.26 WestbartFin WBS 47.48 0.33 WestbarmWx WEL 87.55 0.11 WestorIntWx WEL 28.50 0.18 WestbarmWx WEL 28.50 0.02 WestbarmSyscy WT 40.66 <</td> | I AL Education TAL 14.36 0.77 TC Energy TRP 38.31 0.78 TD Synnex SIX 10.90 0.76 TD Synnex SIX 10.90 0.76 TE Connectivity TU 17.62 0.06 Ternium TX 37.95 0.44 TFI Intl 17.84 1.54 1.54 TIM TIMB 1.87.3 0.15 TX TX 98.08 -0.67 TKO TKO 17.08 0.95 T-MobileUS TIMUS 16.176 -0.43 TROWEPICE TRW 109.99 3.66 Takadapharm TAK 1.43 1.07 Tagakesources TRGP 8.51 1.42 Targeter TGT 14.30 0.07 Tagakesources TEF 3.80 0.16 TechnipACC TTN 3.02 0.66 Takedapharm TAK 1.43 0.07 Tagakesources 1.42 Targakesources TEF 3.20
 | I VulcanMatis VMC 240.13 0.13 WEX YEX 2 WEC Energy WEC 78.37 0.82 WEX WEX 210.35 1.70 WPP WPP 49.19 -0.21 Wabtee WBA 137.07 0.33 Walrensbots WBA 26.30 0.39 Walrensbots WBA 26.63 0.39 WarnerHousic WMB 29.60 0.32 WarnerBrosA WBD 9.96 0.32 WarnerBrosA WBD 9.96 0.32 WarnerHousic WM 36.36 0.65 Wastemgt WM 118.82 0.33 Waster WM 138.42 0.32 Wastewart WM 138.42 0.60 Watster WT 32.0.0 2.26 Watstewart WT 32.0.0 2.26 WestbartFin WBS 47.48 0.33 WestbarmWx WEL 87.55 0.11 WestorIntWx WEL 28.50 0.18 WestbarmWx WEL 28.50 0.02 WestbarmSyscy WT 40.66 < |
| AlexandriaRIEst ARE 11/195 1.75 BankMontreal BMO 97.83 1.19 C Alibaba BABA 73.14 1.12 BankWy Mellon BK 55.62 0.40 1 C AlignTech ALGN 324.4 0.07 BankWy Mellon BK 55.62 0.40 1 C AlignTech ALGN 324.4 0.07 BankWyaScotta BNS 47.39 0.39 Ch Allistate ALGN 324.4 0.07 Barclays BCS 7.32
 | PartnaisElliras EBR 8.84 0.05 CarevelTherap CER 43.10 0.22 CarevelTherap CER 43.00 3.56 harterComms CHT 27.91 6.76 henekenerProc VC 51.15 1.51 hearestenery LMG 158.38 0.40 heaver CHK 77.56 0.73 heaver CHK 77.56 0.73 heaver CHK 77.56 0.73 hurthBowger CHM 12.24 1.80 hurthBowger CHM 12.24 1.80 hurthBowger CHM 12.24 1.34 lena CI 37.25 lenam CIEN 56.80 0.42 lenam CIEN 57.50 0.57 lanchaborts CLF 17.86 0.02 lenaharborts CLF 17.80
 | EQT EQT S4,93 0.60 iagleMaterials EXP 246.37 3.15 iagtomatic EXP 246.37 3.15 iagtomatic EXP 246.37 3.15 iagtomatic EXP 24.48 3.22 iagtomatic EXP 24.44 1.00 iagtomatic EXP 17.47 2.11 iagtomatic EXP 27.64 -7.1 ibitSystems EST 127.64 -7.15 iagtomatic EXP 24.08 -7.14 iagtomatic EXP 27.67 0.48 iagtomatic EXP 24.04 1.48 iagtomatic EXP 24.04 1.48 iagtomatic EXP 25.77 0.44 iagtomatic EXP 24.04 1.48 iagtomatic EXP 24.01 0 | GDDaddy GDDF 12.31 -0.41 GoldFields GFI 13.70 0.22 GoldFields GFI 13.70 0.22 Grado GRAB 33.43 -0.00 Grainger GRW 947.21 11.80 GraphicPkg GPK 57.24 0.47 GraphicPkg GPK 75.74 7.67 GopAeroportSur ASR 299.25 7.66 Guidewire GWE117.78 0.22 HP HDS 33.00 -0.75 HSEC HSEC 33.83 -0.00 HSE HSE 33.83 -0.01 HATORTFINI HSID 53.00 -0.75 HSEC HSEC 38.30 -0.01 HABID HSID 53.00 -0.75 HATORTFINI HSID 53.00 -0.75 HABID HSID 53.00 -0.75 HAMID HSID 53.00 -0.75 HAMID HAL 34.57 0.01
 | KoreaElecPwr KEP 7.76 0.08 KraftHeinz KHC 36.36 0.39 Kroger KR 45.84 0.43 LKQ LKQ 49.17 1.23 LPL Financial LPLA 251.44 3.31 1.42 LabGrapfAmerica LH 221.45 4.86 LamcResearch LRCX 2008.0 -3.58 Lamarcharch LRCX 2008.0 -3.58 Lamarcharch LRCX 2008.0 -3.58 LasVegasSands LVS 5.4.6 0.48 LasVegasSands LVS 5.4.6 0.84 LasVegasSands LVS 5.4.6 0.84 LasVegasSands LVS 5.4.6 0.84 LasVegasSands LVS 5.4.6 0.84 Lear LEA 1.71 1.84 Lear LEM 137.46 1.03 1.84 Lear LEM 137.47 0.24 1.84 Lear LEM 157.91 4.89 1.11 Lear LEM 147.0 1.11 1.02 LAUC L 1.11 1.117.0 1.
 | NationalGrid NGG 64.58 0.36 NatWest NWG 5.34 -0.08 NetApp NITS 0.60 0.81 NetAps NITS 10.05 1.43 NetFilx NITS 10.05 1.43 NetFilx NITS 10.05 1.43 NetFilx NITS 0.03 1.83 Newmont NITS 0.07 Newsocorp NWS 0.03 Newmont NEM 3.56 0.77 Newsocorp NWS 0.03 Newtractersy NE 57.55 0.97 Nextracter NKE 107.18 Nike NKE 107.18 2.68 0.13 Nord 2.60 Nordia NOK 3.62 0.31 Nordia NOK 3.62 0.31 Nordia NOK 3.62 0.31 1.13 Nordia 0.14 3.85 0.11 Nordias NOK 2.63 1.13 1.44 3.45 <t< td=""><td>RB Global RBA 68.14 -0.50 RELX REX 42.08 -0.40 RPM RPM 10.953 1.72 RTX RTX 91.14 0.63 RalphLauren RI 1.720 2.73 RatiphLauren II.70 2.15 RadiphLauren 2.79 ReadRexnord RX 154.2 2.28 RegencyCtrs EG 6.07 -0.06 RegalRexnord RX 154.2 2.28 RegencyCtrs EG 6.07 -0.62 Regenspin RF RGM 4.04.4 .47 -0.63 Resenspin RF 1.84 -0.47 Realonspin RF RGM 1.03 -0.35 -0.46 Reinspin RF 1.84 -0.47 Realossin RF RGM RGM 1.02 -0.10 Repulsed RGM 1.03 -0.35 Rebriddifikealty REX RC34 -0.22 RC 1.25 RokretCos RC4 -0.20 RC4 RC4 RC4 1.25 -1.17</td><td>I AL Education TAL 14.36 0.77 TC Energy TRP 38.31 0.78 TD Synnex SNX 10.190 0.76 TD Synnex SNX 10.190 0.76 TE Connectivity TEL 143.29 -0.76 Telus TU 1.762 0.06 Ternium TU 3.795 0.44 TFI Intl 143.84 1.54 TIM TIMB 18.37 0.15 TIX TX V8.08 0.67 TKO TKO 80.80 0.67 TKOWEPrice TMUS 16.176 -0.43 1.04 TROVEPrice TAWANSEMITIVO 155.27 0.36 Taikenosfunzer TWO 155.27 0.36 Takedapharm TAK 14.431 0.07 Tagestry TGT 14.44 1.42 Targate TGT TGT 14.40 2.73 0.66 Teledonicatars TEK 2.52.7 0.69 Fricksoon ExetonicpWC 1.42 Targate TGT</td><td>I Vulcan/Matis VMC 240.13 0.13 WEX Y Z VEX WEC Energy WEC 78.37 0.82 WEC Energy WEC 78.37 0.82 WEX WEX 210.33 1.79 WPC 56.85 0.79 WPP WP6 56.85 0.37 WPP WP6 56.85 0.39 Wahres WMT 170.03 1.02 WarnerBrosk WBD 99.6 0.32 WarnerMusic WM 188.26 0.60 WarnerBrosk WBD 99.6 0.32 WarnerMusic WM 188.26 0.60 WarnerBrosk WBD 199.6 0.32 WarnerMusic WM 188.26 0.60 WarnerBrosk WED 199.6 0.32 WarnerBrosk WD 194.63 0.33 WasteMartw WM 188.26 0.60 Watsor WC 142.02 2.62 Watsor WC 149.20 2.42 Watsor WC 142.02 2.62 Watsor WC 149.20 9.62 0.86 0.11 Westorer WC 143.55 0.11 WellsFargo WFC 48.92 0.86 WellsFargo WFC 48.92 0.86 0.13 1.82 WestorMidistrew WF 45.55</td></t<> | RB Global RBA 68.14 -0.50 RELX REX 42.08 -0.40 RPM RPM 10.953 1.72 RTX RTX 91.14 0.63 RalphLauren RI 1.720 2.73 RatiphLauren II.70 2.15 RadiphLauren 2.79 ReadRexnord RX 154.2 2.28 RegencyCtrs EG 6.07 -0.06 RegalRexnord RX 154.2 2.28 RegencyCtrs EG 6.07 -0.62 Regenspin RF RGM 4.04.4 .47 -0.63 Resenspin RF 1.84 -0.47 Realonspin RF RGM 1.03 -0.35 -0.46 Reinspin RF 1.84 -0.47 Realossin RF RGM RGM 1.02 -0.10 Repulsed RGM 1.03 -0.35 Rebriddifikealty REX RC34 -0.22 RC 1.25 RokretCos RC4 -0.20 RC4 RC4 RC4 1.25 -1.17 | I AL Education TAL 14.36 0.77 TC Energy TRP 38.31 0.78 TD Synnex SNX 10.190 0.76 TD Synnex SNX 10.190 0.76 TE Connectivity TEL 143.29 -0.76 Telus TU 1.762 0.06 Ternium TU 3.795 0.44 TFI Intl 143.84 1.54 TIM TIMB 18.37 0.15 TIX TX V8.08 0.67 TKO TKO 80.80 0.67 TKOWEPrice TMUS 16.176 -0.43 1.04 TROVEPrice TAWANSEMITIVO 155.27 0.36 Taikenosfunzer TWO 155.27 0.36 Takedapharm TAK 14.431 0.07 Tagestry TGT 14.44 1.42 Targate TGT TGT 14.40 2.73 0.66 Teledonicatars TEK 2.52.7 0.69 Fricksoon ExetonicpWC 1.42 Targate TGT
 | I Vulcan/Matis VMC 240.13 0.13 WEX Y Z VEX WEC Energy WEC 78.37 0.82 WEC Energy WEC 78.37 0.82 WEX WEX 210.33 1.79 WPC 56.85 0.79 WPP WP6 56.85 0.37 WPP WP6 56.85 0.39 Wahres WMT 170.03 1.02 WarnerBrosk WBD 99.6 0.32 WarnerMusic WM 188.26 0.60 WarnerBrosk WBD 99.6 0.32 WarnerMusic WM 188.26 0.60 WarnerBrosk WBD 199.6 0.32 WarnerMusic WM 188.26 0.60 WarnerBrosk WED 199.6 0.32 WarnerBrosk WD 194.63 0.33 WasteMartw WM 188.26 0.60 Watsor WC 142.02 2.62 Watsor WC 149.20 2.42 Watsor WC 142.02 2.62 Watsor WC 149.20 9.62 0.86 0.11 Westorer WC 143.55 0.11 WellsFargo WFC 48.92 0.86 WellsFargo WFC 48.92 0.86 0.13 1.82 WestorMidistrew WF 45.55 |
| AlexandriaRIEst ARE 11.79 1.75 BankMontreal BMO 93.83 1.19 C AlexandriaRIEst ARE 11.79 1.75 BankMortal BMC 95.83 1.19 C AlighaTech ALGN 302.44 0.70 BankWY Mellon BK 55.62 0.40 I c Allighatech ALGN 302.44 0.70 BankWorksoctoti BMS 47.39 0.39 Ch Allegion ALLE 133.57 1.66 BarrickGold GLD 14.73 0.06 C Allstate ALL 159.32 0.71 Bath&BodyWks BBW 44.74 0.02 CF Allyhabet A GO0G1 147.53 1.49 BelGene BCNE 146.57 0.41 CA Alphabet C GO0G 148.73 49 BelGene BCNE 146.57 0.41 CA Altaria MO 40.55 0.44 Harazon.com AMR 172.34 21 Berkley WRB 80.71 0.23 CC Attria MO 40.55 0.44 I Berkley WRB 80.71 0.23 CC CH Berkley WRB 80.71 0.23 CC Amero ABEV 2.60 0.2 I BerkHathwy BRKB 59702-198.00 Ch Berkley WRB 80.71 0.43 C C Berkley WRB 80.71 0.23 <td>PartnaisEllirais EBR 8.44 0.05 CarevelTherap CER 43.00 0.22 CarevelTherap CER 25.78 3.56 harterComms CHTR 29791 6.76 charterComms CHTR 29791 6.76 chenerechergruch CHT 28905 0.05 henierechergruch CHT 28905 0.05 chenierechergruch CHT 30.03 0.13 chevon CHX 15.20 1.04 chevon CHX 15.20 1.04 churchbilowist CHD 9.28 0.25 churchbilowist CHD 12.24 1.34 chard CLB 15.20 1.04 chard CLB 12.24 1.24 chard CLB 12.24 1.24 <t< td=""><td>EQT EQT EQT 8.493 0.60 EagleMaterials EXP 24.63 3.15 EastWestBnc, EXP 24.63 3.15 EastWestBnc, EXP 24.63 3.15 Eastmanchem EMN 3.82 1.48 Eastmanchem EMN 3.82 1.48 Eatom ECP 1.93 0.81 Eatom ELAV 3.44 1.06 Ecopetrol EC 12.80 0.20 Edisoninti ELX 1.01 0.03 Edisoninti ELX 1.017 0.20 Elastic ESTC 1.20.29 -1.14 ElancoAnimal ELAN 1.017 0.20 Elastystems ENIT 3.43.81 1.08 1.03 1.02 Elastystems ENIT 3.43.91 0.40 1.14 ElacronAnimal ELAN 1.017 0.20 Elastystems FILS ESTC 24.02 -8.44 0.18 1.08 Enderatori ESTC 24.02 -8.44 0.18 1.04</td><td>GoDaddy GDD1112.31 -0.61 GoldranSack SI2.43 -0.91 Granager GRAB 3.34 -0.92 Graco GRAB 3.34 -0.92 Graco GRAB 3.34 -0.92 Graco GRAB 3.34 -0.92 Graco GRAB 2.92.25 -0.64 GopAeropotTur ASR 2.99.25 -0.65 Guddewire GWE 1.97.78 -2.92 GACA GWE 2.99.22 -0.02 HCA Healthcard 110.10 3.84 -0.02 HOR INO 9.02 -0.20 HVCH HIN 8.16 0.01 HABCO HIN 8.16 0.02 HUMOrd HT 3.20 0.21 Halloon HA 8.15 0.02 HUMORD HA 8.25 -0.20 Halloon HA 1.32 0.21 Halloon HA 1.42 0.21 </td></t<><td>KoreaElecPwr KEP 7.6 0.08 KraftHeinz KHC 36.36 0.39 Kroger KR 45.84 0.43 LKQ LKQ 49.17 1.23 LPL Financial ILPL 251.44 3.31 L3HarrisTech LHX 211.26 1.42 LabGopafAmerica LH 227.45 4.86 0.39 LamResearch LRX 900.0 -3.58 LamarAdv LAMR 107.00 1.26 LasVegasSands LVS 54.46 0.84 0.49 LasVegasSands LVS 54.46 1.03 1.43 LasVegasSands LVS 54.46 1.03 1.46 Lear LEA 137.47 1.10 Learne K LENB 14.7.18 4.06 Lennar A LEN 1.03 1.03 Lennar A LEN 1.04 -7.02 LibettyGlobal LETW 1.9.10 -7.02 LibettyGlobal LETW 1.9.10 -0.24 LibettyGlobal LETW 1.03 1.01 <td>NationalGrid NGG 64,58 0.36 NatWest NWG 5.34 -0.08 NetApp NITES 0.06 0.81 NetEsse NTES 1.08 -1.43 NetFlix NTES 1.08 -1.43 NetRix NTES 1.08 -1.43 NewforentalEduc EDU 0.03 2.88 Newmont NEM 33.56 0.77 NewsCorp B NWS2 2.07 0.03 Newtracter NUS 2.06 0.33 Nextracter NUS 5.75 0.97 Nextracter NUS 5.63 0.38 Nokia NOK 3.62 0.03 Nordizon NUS 1.01 2.68 0.01 Nordizon NUS 1.01 2.60 0.31 Nordizon NUS 2.03 0.01 0.01 Nordizon NUS 1.013 2.03 0.01 Northoro NUS 1.013</td><td>RB (obal RBA (68.4) 0.50 RELX REX 42.08 0.40 RPM RPM (19.53) 1.72 RTX RTX 91.14 0.63 RalphLaurer RL 17.73 2.15 RadiptLaurer RL 17.73 2.15 ReagiRexond RX 154.32 2.28 RegeneryCtrs REG 6.0.70 0.62 RegionsFini RF 1.846 0.40 RegionsFini RF 1.846 0.40 Reinoscip RGA 168.44 1.47 1.41 RealassanceRe RNZ 25.27 0.10 Repligen Repligen RGEN 205.70 0.70 RepublicSvcs RSG 17.00 0.14 Repligen RMD 182.57.20 0.70 RepublicSvcs 7.22 1.25 RevordindBeaty REX 7.23.4 0.32 1.32 1.32 Robinhood RUN 18.23 0.32 1.32 Robinhood RUX 18.43 0.42 1.42 Robin</td><td>I AL Education TAL 14.36 0.77 TC Energy TRP 38.31 0.78 TD Synnex SNX 10190 0.76 TE Connectivity TEL 143.29 -0.76 Telus TU 1.76.2 0.06 Ternium TX 37.95 0.44 TFI Intt 143.28 1.54 TIM TIMB 143.43 1.54 TIM TIMB 163.06 0.87 TX XX 98.06 0.67 TKO TKO 87.08 0.95 T-MobileUS TMUS 161.76 -0.43 1.44 TROWEPrice TKO 87.08 0.95 Takenderharm TAK 14.34 0.07 TROWEPrice TROWEPrice 149.40 2.87 Takenderharm TAK 14.43 0.01 Tackensources TGE 15.04 0.20 Takederharm TAK 14.43 0.01 Tackensources TGE 14.94 2.87 TecharipKUC FTI 19.20</td><td>I VuicanMatis VMC 240.13 0.13 W X Y Z IVICanMatis VMC 240.13 0.13 WEC Energy WEC 78.37 0.82 WEX WEX 210.35 1.79 WPC 49.19 -0.21 Wattee WAP 49.19 -0.21 Watterstox WB 22.63 0.39 Watterstox WB 22.63 Watterstox WB 22.63 0.30 Watterstox WMT 30.20 Waterstox WM 188.26 -0.60 WAT 30.20 Waterstow WT 212.00 2.26 WebsterFin WB 47.48 -7.43 Watstos WS 0410.40 5.12 VattsWatter WT 221.00 2.26 WebsterFin WB 57.50 0.11 Wesclonttl WCC 192.53 -3.01 WesterMigtal WDC 57.32 0.50 WesterMigtal WDC 57.32 0.50 WesterMigtal WDC 57.32 0.50 WesterMigtal WDC 55.00 1.41<</td></td></td>
 | PartnaisEllirais EBR 8.44 0.05 CarevelTherap CER 43.00 0.22 CarevelTherap CER 25.78 3.56 harterComms CHTR 29791 6.76 charterComms CHTR 29791 6.76 chenerechergruch CHT 28905 0.05 henierechergruch CHT 28905 0.05 chenierechergruch CHT 30.03 0.13 chevon CHX 15.20 1.04 chevon CHX 15.20 1.04 churchbilowist CHD 9.28 0.25 churchbilowist CHD 12.24 1.34 chard CLB 15.20 1.04 chard CLB 12.24 1.24 chard CLB 12.24 1.24 <t< td=""><td>EQT EQT EQT 8.493 0.60 EagleMaterials EXP 24.63 3.15 EastWestBnc, EXP 24.63 3.15 EastWestBnc, EXP 24.63 3.15 Eastmanchem EMN 3.82 1.48 Eastmanchem EMN 3.82 1.48 Eatom ECP 1.93 0.81 Eatom ELAV 3.44 1.06 Ecopetrol EC 12.80 0.20 Edisoninti ELX 1.01 0.03 Edisoninti ELX 1.017 0.20 Elastic ESTC 1.20.29 -1.14 ElancoAnimal ELAN 1.017 0.20 Elastystems ENIT 3.43.81 1.08 1.03 1.02 Elastystems ENIT 3.43.91 0.40 1.14 ElacronAnimal ELAN 1.017 0.20 Elastystems FILS ESTC 24.02 -8.44 0.18 1.08 Enderatori ESTC 24.02 -8.44 0.18 1.04</td><td>GoDaddy GDD1112.31 -0.61 GoldranSack SI2.43 -0.91 Granager GRAB 3.34 -0.92 Graco GRAB 3.34 -0.92 Graco GRAB 3.34 -0.92 Graco GRAB 3.34 -0.92 Graco GRAB 2.92.25 -0.64 GopAeropotTur ASR 2.99.25 -0.65 Guddewire GWE 1.97.78 -2.92 GACA GWE 2.99.22 -0.02 HCA Healthcard 110.10 3.84 -0.02 HOR INO 9.02 -0.20 HVCH HIN 8.16 0.01 HABCO HIN 8.16 0.02 HUMOrd HT 3.20 0.21 Halloon HA 8.15 0.02 HUMORD HA 8.25 -0.20 Halloon HA 1.32 0.21 Halloon HA 1.42 0.21 </td></t<> <td>KoreaElecPwr KEP 7.6 0.08 KraftHeinz KHC 36.36 0.39 Kroger KR 45.84 0.43 LKQ LKQ 49.17 1.23 LPL Financial ILPL 251.44 3.31 L3HarrisTech LHX 211.26 1.42 LabGopafAmerica LH 227.45 4.86 0.39 LamResearch LRX 900.0 -3.58 LamarAdv LAMR 107.00 1.26 LasVegasSands LVS 54.46 0.84 0.49 LasVegasSands LVS 54.46 1.03 1.43 LasVegasSands LVS 54.46 1.03 1.46 Lear LEA 137.47 1.10 Learne K LENB 14.7.18 4.06 Lennar A LEN 1.03 1.03 Lennar A LEN 1.04 -7.02 LibettyGlobal LETW 1.9.10 -7.02 LibettyGlobal LETW 1.9.10 -0.24 LibettyGlobal LETW 1.03 1.01 <td>NationalGrid NGG 64,58 0.36 NatWest NWG 5.34 -0.08 NetApp NITES 0.06 0.81 NetEsse NTES 1.08 -1.43 NetFlix NTES 1.08 -1.43 NetRix NTES 1.08 -1.43 NewforentalEduc EDU 0.03 2.88 Newmont NEM 33.56 0.77 NewsCorp B NWS2 2.07 0.03 Newtracter NUS 2.06 0.33 Nextracter NUS 5.75 0.97 Nextracter NUS 5.63 0.38 Nokia NOK 3.62 0.03 Nordizon NUS 1.01 2.68 0.01 Nordizon NUS 1.01 2.60 0.31 Nordizon NUS 2.03 0.01 0.01 Nordizon NUS 1.013 2.03 0.01 Northoro NUS 1.013</td><td>RB (obal RBA (68.4) 0.50 RELX REX 42.08 0.40 RPM RPM (19.53) 1.72 RTX RTX 91.14 0.63 RalphLaurer RL 17.73 2.15 RadiptLaurer RL 17.73 2.15 ReagiRexond RX 154.32 2.28 RegeneryCtrs REG 6.0.70 0.62 RegionsFini RF 1.846 0.40 RegionsFini RF 1.846 0.40 Reinoscip RGA 168.44 1.47 1.41 RealassanceRe RNZ 25.27 0.10 Repligen Repligen RGEN 205.70 0.70 RepublicSvcs RSG 17.00 0.14 Repligen RMD 182.57.20 0.70 RepublicSvcs 7.22 1.25 RevordindBeaty REX 7.23.4 0.32 1.32 1.32 Robinhood RUN 18.23 0.32 1.32 Robinhood RUX 18.43 0.42 1.42 Robin</td><td>I AL Education TAL 14.36 0.77 TC Energy TRP 38.31 0.78 TD Synnex SNX 10190 0.76 TE Connectivity TEL 143.29 -0.76 Telus TU 1.76.2 0.06 Ternium TX 37.95 0.44 TFI Intt 143.28 1.54 TIM TIMB 143.43 1.54 TIM TIMB 163.06 0.87 TX XX 98.06 0.67 TKO TKO 87.08 0.95 T-MobileUS TMUS 161.76 -0.43 1.44 TROWEPrice TKO 87.08 0.95 Takenderharm TAK 14.34 0.07 TROWEPrice TROWEPrice 149.40 2.87 Takenderharm TAK 14.43 0.01 Tackensources TGE 15.04 0.20 Takederharm TAK 14.43 0.01 Tackensources TGE 14.94 2.87 TecharipKUC FTI 19.20</td><td>I VuicanMatis VMC 240.13 0.13 W X Y Z IVICanMatis VMC 240.13 0.13 WEC Energy WEC 78.37 0.82 WEX WEX 210.35 1.79 WPC 49.19 -0.21 Wattee WAP 49.19 -0.21 Watterstox WB 22.63 0.39 Watterstox WB 22.63 Watterstox WB 22.63 0.30 Watterstox WMT 30.20 Waterstox WM 188.26 -0.60 WAT 30.20 Waterstow WT 212.00 2.26 WebsterFin WB 47.48 -7.43 Watstos WS 0410.40 5.12 VattsWatter WT 221.00 2.26 WebsterFin WB 57.50 0.11 Wesclonttl WCC 192.53 -3.01 WesterMigtal WDC 57.32 0.50 WesterMigtal WDC 57.32 0.50 WesterMigtal WDC 57.32 0.50 WesterMigtal WDC 55.00 1.41<</td></td>
 | EQT EQT EQT 8.493 0.60 EagleMaterials EXP 24.63 3.15 EastWestBnc, EXP 24.63 3.15 EastWestBnc, EXP 24.63 3.15 Eastmanchem EMN 3.82 1.48 Eastmanchem EMN 3.82 1.48 Eatom ECP 1.93 0.81 Eatom ELAV 3.44 1.06 Ecopetrol EC 12.80 0.20 Edisoninti ELX 1.01 0.03 Edisoninti ELX 1.017 0.20 Elastic ESTC 1.20.29 -1.14 ElancoAnimal ELAN 1.017 0.20 Elastystems ENIT 3.43.81 1.08 1.03 1.02 Elastystems ENIT 3.43.91 0.40 1.14 ElacronAnimal ELAN 1.017 0.20 Elastystems FILS ESTC 24.02 -8.44 0.18 1.08 Enderatori ESTC 24.02 -8.44 0.18 1.04 | GoDaddy GDD1112.31 -0.61 GoldranSack SI2.43 -0.91 Granager GRAB 3.34 -0.92 Graco GRAB 3.34 -0.92 Graco GRAB 3.34 -0.92 Graco GRAB 3.34 -0.92 Graco GRAB 2.92.25 -0.64 GopAeropotTur ASR 2.99.25 -0.65 Guddewire GWE 1.97.78 -2.92 GACA GWE 2.99.22 -0.02 HCA Healthcard 110.10 3.84 -0.02 HOR INO 9.02 -0.20 HVCH HIN 8.16 0.01 HABCO HIN 8.16 0.02 HUMOrd HT 3.20 0.21 Halloon HA 8.15 0.02 HUMORD HA 8.25 -0.20 Halloon HA 1.32 0.21 Halloon HA 1.42 0.21
 | KoreaElecPwr KEP 7.6 0.08 KraftHeinz KHC 36.36 0.39 Kroger KR 45.84 0.43 LKQ LKQ 49.17 1.23 LPL Financial ILPL 251.44 3.31 L3HarrisTech LHX 211.26 1.42 LabGopafAmerica LH 227.45 4.86 0.39 LamResearch LRX 900.0 -3.58 LamarAdv LAMR 107.00 1.26 LasVegasSands LVS 54.46 0.84 0.49 LasVegasSands LVS 54.46 1.03 1.43 LasVegasSands LVS 54.46 1.03 1.46 Lear LEA 137.47 1.10 Learne K LENB 14.7.18 4.06 Lennar A LEN 1.03 1.03 Lennar A LEN 1.04 -7.02 LibettyGlobal LETW 1.9.10 -7.02 LibettyGlobal LETW 1.9.10 -0.24 LibettyGlobal LETW 1.03 1.01 <td>NationalGrid NGG 64,58 0.36 NatWest NWG 5.34 -0.08 NetApp NITES 0.06 0.81 NetEsse NTES 1.08 -1.43 NetFlix NTES 1.08 -1.43 NetRix NTES 1.08 -1.43 NewforentalEduc EDU 0.03 2.88 Newmont NEM 33.56 0.77 NewsCorp B NWS2 2.07 0.03 Newtracter NUS 2.06 0.33 Nextracter NUS 5.75 0.97 Nextracter NUS 5.63 0.38 Nokia NOK 3.62 0.03 Nordizon NUS 1.01 2.68 0.01 Nordizon NUS 1.01 2.60 0.31 Nordizon NUS 2.03 0.01 0.01 Nordizon NUS 1.013 2.03 0.01 Northoro NUS 1.013</td> <td>RB (obal RBA (68.4) 0.50 RELX REX 42.08 0.40 RPM RPM (19.53) 1.72 RTX RTX 91.14 0.63 RalphLaurer RL 17.73 2.15 RadiptLaurer RL 17.73 2.15 ReagiRexond RX 154.32 2.28 RegeneryCtrs REG 6.0.70 0.62 RegionsFini RF 1.846 0.40 RegionsFini RF 1.846 0.40 Reinoscip RGA 168.44 1.47 1.41 RealassanceRe RNZ 25.27 0.10 Repligen Repligen RGEN 205.70 0.70 RepublicSvcs RSG 17.00 0.14 Repligen RMD 182.57.20 0.70 RepublicSvcs 7.22 1.25 RevordindBeaty REX 7.23.4 0.32 1.32 1.32 Robinhood RUN 18.23 0.32 1.32 Robinhood RUX 18.43 0.42 1.42 Robin</td> <td>I AL Education TAL 14.36 0.77 TC Energy TRP 38.31 0.78 TD Synnex SNX 10190 0.76 TE Connectivity TEL 143.29 -0.76 Telus TU 1.76.2 0.06 Ternium TX 37.95 0.44 TFI Intt 143.28 1.54 TIM TIMB 143.43 1.54 TIM TIMB 163.06 0.87 TX XX 98.06 0.67 TKO TKO 87.08 0.95 T-MobileUS TMUS 161.76 -0.43 1.44 TROWEPrice TKO 87.08 0.95 Takenderharm TAK 14.34 0.07 TROWEPrice TROWEPrice 149.40 2.87 Takenderharm TAK 14.43 0.01 Tackensources TGE 15.04 0.20 Takederharm TAK 14.43 0.01 Tackensources TGE 14.94 2.87 TecharipKUC FTI 19.20</td> <td>I VuicanMatis VMC 240.13 0.13 W X Y Z IVICanMatis VMC 240.13 0.13 WEC Energy WEC 78.37 0.82 WEX WEX 210.35 1.79 WPC 49.19 -0.21 Wattee WAP 49.19 -0.21 Watterstox WB 22.63 0.39 Watterstox WB 22.63 Watterstox WB 22.63 0.30 Watterstox WMT 30.20 Waterstox WM 188.26 -0.60 WAT 30.20 Waterstow WT 212.00 2.26 WebsterFin WB 47.48 -7.43 Watstos WS 0410.40 5.12 VattsWatter WT 221.00 2.26 WebsterFin WB 57.50 0.11 Wesclonttl WCC 192.53 -3.01 WesterMigtal WDC 57.32 0.50 WesterMigtal WDC 57.32 0.50 WesterMigtal WDC 57.32 0.50 WesterMigtal
WDC 55.00 1.41<</td> | NationalGrid NGG 64,58 0.36 NatWest NWG 5.34 -0.08 NetApp NITES 0.06 0.81 NetEsse NTES 1.08 -1.43 NetFlix NTES 1.08 -1.43 NetRix NTES 1.08 -1.43 NewforentalEduc EDU 0.03 2.88 Newmont NEM 33.56 0.77 NewsCorp B NWS2 2.07 0.03 Newtracter NUS 2.06 0.33 Nextracter NUS 5.75 0.97 Nextracter NUS 5.63 0.38 Nokia NOK 3.62 0.03 Nordizon NUS 1.01 2.68 0.01 Nordizon NUS 1.01 2.60 0.31 Nordizon NUS 2.03 0.01 0.01 Nordizon NUS 1.013 2.03 0.01 Northoro NUS 1.013 | RB (obal RBA (68.4) 0.50 RELX REX 42.08 0.40 RPM RPM (19.53) 1.72 RTX RTX 91.14 0.63 RalphLaurer RL 17.73 2.15 RadiptLaurer RL 17.73 2.15 ReagiRexond RX 154.32 2.28 RegeneryCtrs REG 6.0.70 0.62 RegionsFini RF 1.846 0.40 RegionsFini RF 1.846 0.40 Reinoscip RGA 168.44 1.47 1.41 RealassanceRe RNZ 25.27 0.10 Repligen Repligen RGEN 205.70 0.70 RepublicSvcs RSG 17.00 0.14 Repligen RMD 182.57.20 0.70 RepublicSvcs 7.22 1.25 RevordindBeaty REX 7.23.4 0.32 1.32 1.32 Robinhood RUN 18.23 0.32 1.32 Robinhood RUX 18.43 0.42 1.42 Robin | I AL Education TAL 14.36 0.77 TC Energy TRP 38.31 0.78 TD Synnex SNX 10190 0.76 TE Connectivity TEL 143.29 -0.76 Telus TU 1.76.2 0.06 Ternium TX 37.95 0.44 TFI Intt 143.28 1.54 TIM TIMB 143.43 1.54 TIM TIMB 163.06 0.87 TX XX 98.06 0.67 TKO TKO 87.08 0.95 T-MobileUS TMUS 161.76 -0.43 1.44 TROWEPrice TKO 87.08 0.95 Takenderharm TAK 14.34 0.07 TROWEPrice TROWEPrice 149.40 2.87 Takenderharm TAK 14.43 0.01 Tackensources TGE 15.04 0.20 Takederharm TAK 14.43 0.01 Tackensources TGE 14.94 2.87 TecharipKUC FTI 19.20
 | I VuicanMatis VMC 240.13 0.13 W X Y Z IVICanMatis VMC 240.13 0.13 WEC Energy WEC 78.37 0.82 WEX WEX 210.35 1.79 WPC 49.19 -0.21 Wattee WAP 49.19 -0.21 Watterstox WB 22.63 0.39 Watterstox WB 22.63 Watterstox WB 22.63 0.30 Watterstox WMT 30.20 Waterstox WM 188.26 -0.60 WAT 30.20 Waterstow WT 212.00 2.26 WebsterFin WB 47.48 -7.43 Watstos WS 0410.40 5.12 VattsWatter WT 221.00 2.26 WebsterFin WB 57.50 0.11 Wesclonttl WCC 192.53 -3.01 WesterMigtal WDC 57.32 0.50 WesterMigtal WDC 57.32 0.50 WesterMigtal WDC 57.32 0.50 WesterMigtal WDC 55.00 1.41< |
| AlexandriaRIEst ARE 11.79 1.75 BankWontreal BMO 93.83 1.19 C AlexandriaRIEst ARE 11.79 1.75 BankWortX Mellon BK 55.62 0.40 1 c AlighaTech ALGN 324.4 0.71 BankWr Mellon BK 55.62 0.40 1 c AllghaTech ALGN 324.4 0.73 BankWax3cotia BNS 47.39 0.39 Ch Allghate ALGN 324.4 ALGN 324.4 0.73 0.49 BarrickGold GOL 14.73 0.06 C Allyhabet C GOG 148.73 49 BatkBdod/Wks BBW 44.74 0.02 CF Baxterinti BAX 40.31 0.76 Ch Alphabet C GOG 148.73 49 BellRing BRB 59.83 0.45 Ch Ch BartkelySystems BS7 1.43 C-4 Altarieng ALTR 90.02 2.24 Berkley WRB 80.71 0.25 C Berkley WRB 80.71 0.25 C Ch Amerca MARC 9.18 0.02 1 Berkley WRB 80.77 0.43 C C Berkley WRB 80.71 0.25 C C C <td< td=""><td>$\begin{tabular}{ c } end{tabular} end{t$</td><td>EQT EQT S4,93 0.60 i EagleMaterials EXP 246.37 3.15 i EagleMaterials EXP 246.37 3.15 EastWestBorp EWE 71.63 2.22 EastGroup ECP 185.30 -0.81 Eastmanchem EWN 31.82 1.88 2.48 Eatom ECP 185.30 -0.81 Eatom EEN 34.49 1.06 Ecopabrol EC 11.90 0.03 Edisoninti ELX 16.17 -0.20 Edistor EST 12.11 -0.20 Elastic EST 12.10 -0.20 Elastic EST 12.15 -0.40 Elearceteleatth ELX 50.54 -0.81 Elearceteleatth ENS 34.80 0.60 Elearceteleatth ENS 34.80 0.81 Enterging ENTE 14.00 0.15 Endearcet ENTE 34.00 0.81 1.81 Enterging ENTE 1.</td><td>GODAddy GDDY 112.31 -0.41 GoldFields GFI 3.70 0.22 Godad GRAB 3.70 0.22 Granager GRAB 3.34 -0.09 Graco GGG 8.34 -0.09 Graco GGG S.14 -0.02 Grach GRAB 2.72 -0.74 GopAeropAtrank XP 2.92.7 -7.66 Guddewire GWE XPAC 1.59.78 -3.97 GopAeropatrak CAS 2.90.15 3.84 -0.09 HCA Healthcare 1.01.05 3.84 -0.07 HSE 3.60 -7.75 HAC Healthcare 1.01.05 3.83 -0.02 HWORD HMD 3.60 -7.75 HSEC HSEC ASB.05 0.20 HWARD HAL -0.01 Halton HLI BASD 0.20 HH -0.02 -1.14 Halton HLI HASD 3.0.20 -0.11 -0.02</td><td>KoreaElecPwr KEP 7.6 0.08 KraftHeinz KHC 36.36 0.39 Kroger KR 45.84 0.43 LKQ LKQ 49.17 1.23 LPL Financial ILPL Z51.44 3.31 L3HarrisTech LHX 211.26 1.42 LabGopafAmerica LH 227.45 4.86 0.39 LamResearch LRX 90.00 -3.58 LamarAdv LAMR 107.20 1.28 LabWogston LW 10.11 0.31 LasVegasSands LVS 54.46 0.84 LatticeSermi LSCC 71.00 1.26 1.03 1.24 2.04 0.84 Lear LEA 137.46 7.11 LegendBiotech LEGN 1.03 1.03 Lennar A LEN LIDT-7.02 L48 1.03 1.24 Lear LEA 1.37 1.10 1.03 Lear LABN 1.04 7.02 1.28 Lear LEA 1.374 1.9.15 0.60 LenoxinkL</td><td>NationalGrid NGG 64,58 0.36 NatWest NWG 5.34 -0.06 NetApp NRMS 5.03 -0.07 NetAps NTTS 10.06 0.81 NetEsce NTTS 10.08 1.43 Netflix NRMS 2.08 -3.43 Netflix NRMS 2.09 2.08 Newrocrine NBIX 10.03 -1.87 Newrocraf NWS 2.07 Newrocraf NWS 2.07 Newrocraf NWS 2.07 0.03 Newrocraf NWS 2.07 Newrocraf NWS 2.07 0.03 Newrocraf 0.03 Newrocraf 0.01 Newrocraf NWS 2.07 0.03 Nordraf 0.01 1.07 0.01 Nordror NSE 1.07 0.01 1.07 0.01 1.07 0.01 1.07 0.01 1.07 0.01 1.07 0.01 1.07 0.01 0.02 0.01</td><td>RB Global RBA 68.14 -0.50 RELX RELX 42.08 -0.40 RPM RPM 42.08 -0.40 RPM RTX 91.14 0.63 RalphLauren RL 177.80 2.79 RATX RTX 91.14 0.63 RalphLauren RL 177.80 2.79 RegalRexnord RX 152.67 -0.09 RegalRexnord RX 152.22 2.28 RegencyCtrs REG 60.70 -0.62 Regensprint RF 18.45 0.46 ReinsGrp RGA 18.44 1.47 ReanassanceRe RNE 22.24 0.30 RepublicSvc 850 71.20 1.44 Repligen RGEN 205.70 0.70 RepublicSvc RS7 1.72 Repligen RGEN 205.70 0.70 RepublicSvc RS7 1.27 RestareatBands QSR 78.77 1.27 RestareatBands QSR 78.71 1.24 RobertHalf RIM</td><td>I AL Education TAL 14.36 0.77 TC Energy TRP 38.31 0.78 TD Synnex SNX 10190 0.76 TE Connectivity TR 38.31 0.78 TE Connectivity TU 17.62 0.06 Telus TU 17.62 0.66 Ternium TX 37.95 0.44 TIM TIMB 18.33 1.54 TIX TX 18.08 0.67 TKO TK0 87.08 0.67 TKO TK0 TK0 87.08 0.87 TROWEPICE TRW 10.29 3.66 Taiwansemi TSM 14.04 0.87 TakedaPharm TSM 14.04 1.42 1.07 TakedaPharm TSM 14.04 2.87 TagaResourcest REC STA 1.02 0.60 TechnipPMC FTI 19.20 0.60 TagaResourcest REC STA 0.01 TechnipPMC FTI 19.20 0.60</td><td>I VuicanMatis VMC 240.13 0.13 W X Y Z Image: Comparing the second seco</td></td<> | $\begin{tabular}{ c } end{tabular} end{t$ | EQT EQT S4,93 0.60 i EagleMaterials EXP 246.37 3.15 i EagleMaterials EXP 246.37 3.15 EastWestBorp EWE 71.63 2.22 EastGroup ECP 185.30 -0.81 Eastmanchem EWN 31.82 1.88 2.48 Eatom ECP 185.30 -0.81 Eatom EEN 34.49 1.06 Ecopabrol EC 11.90 0.03 Edisoninti ELX 16.17 -0.20 Edistor EST 12.11 -0.20 Elastic EST 12.10 -0.20 Elastic EST 12.15 -0.40 Elearceteleatth ELX 50.54 -0.81 Elearceteleatth ENS 34.80 0.60 Elearceteleatth ENS 34.80 0.81 Enterging ENTE 14.00 0.15 Endearcet ENTE 34.00 0.81 1.81 Enterging ENTE 1. | GODAddy GDDY 112.31 -0.41 GoldFields GFI 3.70 0.22 Godad GRAB 3.70 0.22 Granager GRAB 3.34 -0.09 Graco GGG 8.34 -0.09 Graco GGG S.14 -0.02 Grach GRAB 2.72 -0.74 GopAeropAtrank XP 2.92.7 -7.66 Guddewire GWE XPAC 1.59.78 -3.97 GopAeropatrak CAS 2.90.15 3.84 -0.09 HCA Healthcare 1.01.05 3.84 -0.07 HSE 3.60 -7.75 HAC Healthcare 1.01.05 3.83 -0.02 HWORD HMD 3.60 -7.75 HSEC HSEC ASB.05 0.20 HWARD HAL -0.01 Halton HLI BASD 0.20 HH -0.02 -1.14 Halton HLI HASD 3.0.20 -0.11 -0.02 | KoreaElecPwr KEP 7.6 0.08 KraftHeinz KHC 36.36 0.39 Kroger KR 45.84 0.43 LKQ LKQ 49.17 1.23 LPL Financial ILPL Z51.44 3.31 L3HarrisTech LHX 211.26 1.42 LabGopafAmerica LH 227.45 4.86 0.39 LamResearch LRX 90.00 -3.58 LamarAdv LAMR 107.20 1.28 LabWogston LW 10.11 0.31 LasVegasSands LVS 54.46 0.84 LatticeSermi LSCC 71.00 1.26 1.03 1.24 2.04 0.84 Lear LEA 137.46 7.11 LegendBiotech LEGN 1.03 1.03 Lennar A LEN LIDT-7.02 L48 1.03 1.24 Lear LEA 1.37 1.10 1.03 Lear LABN 1.04 7.02 1.28 Lear LEA 1.374 1.9.15 0.60 LenoxinkL | NationalGrid NGG 64,58 0.36 NatWest NWG 5.34 -0.06 NetApp NRMS 5.03 -0.07 NetAps NTTS 10.06 0.81 NetEsce NTTS 10.08 1.43 Netflix NRMS 2.08 -3.43 Netflix NRMS 2.09 2.08 Newrocrine NBIX 10.03 -1.87 Newrocraf NWS 2.07 Newrocraf NWS 2.07 Newrocraf NWS 2.07 0.03 Newrocraf NWS 2.07 Newrocraf NWS 2.07 0.03 Newrocraf 0.03 Newrocraf 0.01 Newrocraf NWS 2.07 0.03 Nordraf 0.01 1.07 0.01 Nordror NSE 1.07 0.01 1.07 0.01 1.07 0.01 1.07 0.01 1.07 0.01 1.07 0.01 1.07 0.01 0.02 0.01 | RB Global RBA 68.14 -0.50 RELX RELX 42.08 -0.40 RPM RPM 42.08 -0.40 RPM RTX 91.14 0.63 RalphLauren RL 177.80 2.79 RATX RTX 91.14 0.63 RalphLauren RL 177.80 2.79 RegalRexnord RX 152.67 -0.09 RegalRexnord RX 152.22 2.28 RegencyCtrs REG 60.70 -0.62 Regensprint RF 18.45 0.46 ReinsGrp RGA 18.44 1.47 ReanassanceRe RNE 22.24 0.30 RepublicSvc 850 71.20 1.44 Repligen RGEN 205.70 0.70 RepublicSvc RS7 1.72 Repligen RGEN 205.70 0.70 RepublicSvc RS7 1.27 RestareatBands QSR 78.77 1.27 RestareatBands QSR 78.71 1.24 RobertHalf RIM | I AL Education TAL 14.36 0.77 TC Energy TRP 38.31 0.78 TD Synnex SNX 10190 0.76 TE Connectivity TR 38.31 0.78 TE Connectivity TU 17.62 0.06 Telus TU 17.62 0.66 Ternium TX 37.95 0.44 TIM TIMB 18.33 1.54 TIX TX 18.08 0.67 TKO TK0 87.08 0.67 TKO TK0 TK0 87.08 0.87 TROWEPICE TRW 10.29 3.66 Taiwansemi TSM 14.04 0.87 TakedaPharm TSM 14.04 1.42 1.07 TakedaPharm TSM 14.04 2.87 TagaResourcest REC STA 1.02 0.60 TechnipPMC FTI 19.20 0.60 TagaResourcest REC STA 0.01 TechnipPMC FTI 19.20 0.60 | I VuicanMatis VMC 240.13 0.13 W X Y Z Image: Comparing the second seco |
| AlexandriaRIEst ARE 117.95 1.75 BankWontreal BMO 93.83 1.19 C Alibaba BABA 73.14 1.12 BankWortX Mellon BK 55.62 0.40 1 C AlignTech ALGN 326.44 6.07 BankWortX Mellon BK 55.62 0.40 1 C AlignTech ALGN 326.4 6.07 BankWortX Mellon BK 57.30 0.39 Ch Allistate ALGN 326.4 6.07 BarktovaScotia BMS 47.39 0.39 Ch Allistate ALL 153.22 -7.1 BarktovaScotia BMS 47.39 0.39 Ch AllyriamPham LNY 169.32 -0.71 BarktovaScotia BMS 47.39 0.30 Ch Alphabet C GO0G 148.73 -1.49 Barkterintt BAX 40.31 0.26 Ch AltairEngg LTR 90.02 2.24 BertleySystems BSY 51.49 -1.34 Cf Attria MO 40.55 0.40 BertleySystems BSY 51.49 -1.24 Ch Amerco AMCR 9.18 0.02 EetBuy BBY 75.20 0.20 Ch Amerco Amerco </td <td>PartnaisElliras EBR 8.44 0.05 CarevelTherap CERE 43.10 0.22 CarevelTherap CERE 43.10 0.22 CarevelTherap CERE 43.00 3.56 harterComms CHT 297.8 3.56 harterComms CHT 297.8 3.66 harterComms CHT 297.8 3.66 harterComms CHT 297.8 3.64 heneredereftrex CVF 51.15 1.15 heareetenergy CHK 7.756 0.73 herwy CHW 12.33 0.33 horboy CHW 17.53 0.31 0.80 hurch&Dwight CHD 88.46 0.80 0.80 hurchBlowght CHD 12.41 1.34 1.34 lenea CL 337.25 0.52 1.22 linchatFillCINF110.051 1.64 1.32 0.20 linchatGintCINF110.051 1.64 1.78.6 0.02 linchatGintCINF110.051 1.64 1.78.6 0.02 linchatGintCINF110.051 1.64<td>EQT EQT EQT 34,93 0,60 EagleMaterials EXP 246,37 3,15 EastWestBorp EVRC 71,63 2,22 EastGroup ECP 18,30 -0,81 EastmactBorp EVRC 71,63 2,22 FastGroup ECP 18,30 -0,81 EastmactBorne ENN 33,82 1,48 EastmactBorne 64,94 1,00 0,32 Edoand ECN 22,04 0,24 Ecolab Copentol EC 12,94 0,40 Edoandonalita ELN EST 27,64 -7,11 ElbtSystems EST 27,64 -7,11 Elastic EST 27,64 -7,11 ElbtSystems EST 27,64 -7,11 Elastic EST 27,64 -7,37 -6,41 Enders/Fasterita -7,12 -1,14 Enders/Fasterita 1,40 0,35 Enders/Fasterita ENT 27,64 -7,37 0,44 Enders/Fasterita 1,40 1,43 1,44</td><td>GoDady GDDY 112.31 -0.41 GoldFields GF 31.70 0.22 GoldFields GF 31.70 0.22 Grado GRAB 33.24 -0.00 Grainger GRG 8.34 -0.02 Grainger GWW 947.21 -11.80 GraphicPkg GPK 57.82 -7.66 Guidewire GWE 17.78 -2.92 GobaroportSur ASR 29.92 -7.66 Guidewire HDE 35.00 -0.75 HFS Inclair HDN 93.20 -0.20 HSE HSE 38.83 -0.20 HSE HSE 48.83 -0.20 HAWorld HLN 8.15 0.31 Halliburton HLN 8.15 0.21 HartordFini<hg< td=""> Y1.02 -2.17 Hess Hershey PEAL Y2.73 1.01 Halliburton HLN 8.25 -0.21</hg<></td><td>KoreaElecPwr KEP 7.6 0.08 KraftHeinz KHC 36.36 0.39 Kroger KR 45.84 0.43 LXQ LKQ 49.17 1.23 LPL Financial LPLA 251.44 3.31 1.44 LabGrapfAmerica LH 221.44 3.31 LamResearch LRCX 900.0 -3.58 LamarAdv LAMR 107.20 1.28 Lawbeston LWX 101.14 0.31 LasVegasSands LVS 5.4.46 0.84 LavitceSemi LSCC 71.00 1.26 Lear LEA 137.46 2.71 LegendBlotech LEGN 60.48 0.49 Leidos LOS 114.56 1.04 Lennar A LEN 147.18 4.06 Lennar A LEN 147.18 4.06 LibertyBroadband LBTYA 19.15 0.06 LibertyBroadband LBTYA 19.15 0.06 LibertyBroadband LBTYA 19.20 0.38 LibertyBroadband LBTYA 19.20 0.28 LibertyGroadband LBTYA 1.03<td>NationalGrid NGG 64.58 0.36 NatWest NWG 5.34 -0.08 NetApp NITES 5.34 -0.08 NetEsce NTES 1.08 -1.43 NetFilix NTES 1.08 -1.43 NetFilix NTES 1.08 -1.43 NewforentalEduc EDU 0.37 2.88 NVTimes A NVT 4.29 0.39 Newmont NEWS 2.07 NewsCorp B NWS 2.07 NewsCorp AWS2 0.03 NextEraEnergy NEE 5.755 0.97 Nextracker NKE 107.18 2.68 Nokia NOK 3.62 0.38 Nokia NOK KKE 10.18 2.68 0.11 1.0750 NSE 2.01 NorthermTrust NES 2.01 NorthermTrust NES 1.10 NorthermTrust NES 0.01 NorthermTrust NES 0.01 0.01 0.02 0.01 NorthermTrust NES <t< td=""><td>RB (obal RBA (68.14 -0.50 RELX REX 42.08 -0.40 RPM RPM (95.53) 1.72 RTX RTX 91.14 0.63 RPM RPM (95.53) 1.72 RTX RTX 91.14 0.63 RalphLaurer RL 1.730 2.15 ReadRexond RN 154.32 2.28 RegeneryCtr: REG 6.0.70 -0.62 RegeneryCtr: REG 6.0.70 -0.62 RegeneryCtr: REG 6.0.70 -0.62 RegeneryCtr: REG 6.70 -0.62 RegeneryCtr: REG 6.0.70 -0.62 RegeneryCtr: REG 7.14 RenisScr -0.40 RelinersCtreel RS 2.92.47 -1.14 Renaissance REX 2.0.70 Repligen RGEN 205.70 0.70 RepublicSvc: RSG 17.20 1.25 RevtridtRatsdrog GS RAC 1.210 0.55 RokottMatht 1.72</td><td>I AL Education TAL 14.36 0.77 TC Energy TRP 38.31 0.78 TD Synnex SNX 10.190 0.76 TE Connectivity TEL 143.29 -0.76 Telus TU 17.62 0.06 Ternium TX 37.95 0.44 TFI Int TIX 37.95 0.44 TFI Int TK 37.95 0.44 TIM TIM 18.37 0.15 TKO TKO 86.06.7 70.08 0.95 T-MobileUS TMUS 16.176 0.43 1.04 -25 TROWEPrice TKOM 150.49 3.66 TaivanSemi TSM 130.46 -255 TakedApharm TAK 14.431 0.07 Tagestry 0.36 TakedApharm TAK 1.443 1.44 TargaResources TER 3.24 1.44 Tagestry 0.99 0.25 TakedApharm TAK 1.42 TargaResources TEV 3.01 TechnipKMC 0.20 16 </td></t<><td>I VulcanMatis VMC 240.13 0.13 WEX Y Z VEX WEC Energy WEC 78.37 0.82 WEX WEX 20135 1.79 W.PCarey WPC 56.85 0.53 WAPC WAB 13.07 0.39 Wather WAB 13.07 0.39 Wathere WAB 13.02 0.30 Waters WM 18.26 0.60 Waters WAT 320.02 -2.62 Waters WAT 148.02 0.26 Waters WAT 320.02 -2.62 Waters WH 140.04 5.12 Waters WH 140.04 5.21 Waters WH 143.92 0.30</td></td></td></td>
 | PartnaisElliras EBR 8.44 0.05 CarevelTherap CERE 43.10 0.22 CarevelTherap CERE 43.10 0.22 CarevelTherap CERE 43.00 3.56 harterComms CHT 297.8 3.56 harterComms CHT 297.8 3.66 harterComms CHT 297.8 3.66 harterComms CHT 297.8 3.64 heneredereftrex CVF 51.15 1.15 heareetenergy CHK 7.756 0.73 herwy CHW 12.33 0.33 horboy CHW 17.53 0.31 0.80 hurch&Dwight CHD 88.46 0.80 0.80 hurchBlowght CHD 12.41 1.34 1.34 lenea CL 337.25 0.52 1.22 linchatFillCINF110.051 1.64 1.32 0.20 linchatGintCINF110.051 1.64 1.78.6 0.02 linchatGintCINF110.051 1.64 1.78.6 0.02 linchatGintCINF110.051 1.64 <td>EQT EQT EQT 34,93 0,60 EagleMaterials EXP 246,37 3,15 EastWestBorp EVRC 71,63 2,22 EastGroup ECP 18,30 -0,81 EastmactBorp EVRC 71,63 2,22 FastGroup ECP 18,30 -0,81 EastmactBorne ENN 33,82 1,48 EastmactBorne 64,94 1,00 0,32 Edoand ECN 22,04 0,24 Ecolab Copentol EC 12,94 0,40 Edoandonalita ELN EST 27,64 -7,11 ElbtSystems EST 27,64 -7,11 Elastic EST 27,64 -7,11 ElbtSystems EST 27,64 -7,11 Elastic EST 27,64 -7,37 -6,41 Enders/Fasterita -7,12 -1,14 Enders/Fasterita 1,40 0,35 Enders/Fasterita ENT 27,64 -7,37 0,44 Enders/Fasterita 1,40 1,43 1,44</td> <td>GoDady GDDY 112.31 -0.41 GoldFields GF 31.70 0.22 GoldFields GF 31.70 0.22 Grado GRAB 33.24 -0.00 Grainger GRG 8.34 -0.02 Grainger GWW 947.21 -11.80 GraphicPkg GPK 57.82 -7.66 Guidewire GWE 17.78 -2.92 GobaroportSur ASR 29.92 -7.66 Guidewire HDE 35.00 -0.75 HFS Inclair HDN 93.20 -0.20 HSE HSE 38.83 -0.20 HSE HSE 48.83 -0.20 HAWorld HLN 8.15 0.31 Halliburton HLN 8.15 0.21 HartordFini<hg< td=""> Y1.02 -2.17 Hess Hershey PEAL Y2.73 1.01 Halliburton HLN 8.25 -0.21</hg<></td> <td>KoreaElecPwr KEP 7.6 0.08 KraftHeinz KHC 36.36 0.39 Kroger KR 45.84 0.43 LXQ LKQ 49.17 1.23 LPL Financial LPLA 251.44 3.31 1.44 LabGrapfAmerica LH 221.44 3.31 LamResearch LRCX 900.0 -3.58 LamarAdv LAMR 107.20 1.28 Lawbeston LWX 101.14 0.31 LasVegasSands LVS 5.4.46 0.84 LavitceSemi LSCC 71.00 1.26 Lear LEA 137.46 2.71 LegendBlotech LEGN 60.48 0.49 Leidos LOS 114.56 1.04 Lennar A LEN 147.18 4.06 Lennar A LEN 147.18 4.06 LibertyBroadband LBTYA 19.15 0.06 LibertyBroadband LBTYA 19.15 0.06 LibertyBroadband LBTYA 19.20 0.38 LibertyBroadband LBTYA 19.20 0.28 LibertyGroadband LBTYA 1.03<td>NationalGrid NGG 64.58 0.36 NatWest NWG 5.34 -0.08 NetApp NITES 5.34 -0.08 NetEsce NTES 1.08 -1.43 NetFilix NTES 1.08 -1.43 NetFilix NTES 1.08 -1.43 NewforentalEduc EDU 0.37 2.88 NVTimes A NVT 4.29 0.39 Newmont NEWS 2.07 NewsCorp B NWS 2.07 NewsCorp AWS2 0.03 NextEraEnergy NEE 5.755 0.97 Nextracker NKE 107.18 2.68 Nokia NOK 3.62 0.38 Nokia NOK KKE 10.18 2.68 0.11 1.0750 NSE 2.01 NorthermTrust NES 2.01 NorthermTrust NES 1.10 NorthermTrust NES 0.01 NorthermTrust NES 0.01 0.01 0.02 0.01 NorthermTrust NES <t< td=""><td>RB (obal RBA (68.14 -0.50 RELX REX 42.08 -0.40 RPM RPM (95.53) 1.72 RTX RTX 91.14 0.63 RPM RPM (95.53) 1.72 RTX RTX 91.14 0.63 RalphLaurer RL 1.730 2.15 ReadRexond RN 154.32 2.28 RegeneryCtr: REG 6.0.70 -0.62 RegeneryCtr: REG 6.0.70 -0.62 RegeneryCtr: REG 6.0.70 -0.62 RegeneryCtr: REG 6.70 -0.62 RegeneryCtr: REG 6.0.70 -0.62 RegeneryCtr: REG 7.14 RenisScr -0.40 RelinersCtreel RS 2.92.47 -1.14 Renaissance REX 2.0.70 Repligen RGEN 205.70 0.70 RepublicSvc: RSG 17.20 1.25 RevtridtRatsdrog GS RAC 1.210 0.55 RokottMatht 1.72</td><td>I AL Education TAL 14.36 0.77 TC Energy TRP 38.31 0.78 TD Synnex SNX 10.190 0.76 TE Connectivity TEL 143.29 -0.76 Telus TU 17.62 0.06 Ternium TX 37.95 0.44 TFI Int TIX 37.95 0.44 TFI Int TK 37.95 0.44 TIM TIM 18.37 0.15 TKO TKO 86.06.7 70.08 0.95 T-MobileUS TMUS 16.176 0.43 1.04 -25 TROWEPrice TKOM 150.49 3.66 TaivanSemi TSM 130.46 -255 TakedApharm TAK 14.431 0.07 Tagestry 0.36 TakedApharm TAK 1.443 1.44 TargaResources TER 3.24 1.44 Tagestry 0.99 0.25 TakedApharm TAK 1.42 TargaResources TEV 3.01 TechnipKMC 0.20 16 </td></t<><td>I VulcanMatis VMC 240.13 0.13 WEX Y Z VEX WEC Energy WEC 78.37 0.82 WEX WEX 20135 1.79 W.PCarey WPC 56.85 0.53 WAPC WAB 13.07 0.39 Wather WAB 13.07 0.39 Wathere WAB 13.02 0.30
Waters WM 18.26 0.60 Waters WAT 320.02 -2.62 Waters WAT 148.02 0.26 Waters WAT 320.02 -2.62 Waters WH 140.04 5.12 Waters WH 140.04 5.21 Waters WH 143.92 0.30</td></td></td> | EQT EQT EQT 34,93 0,60 EagleMaterials EXP 246,37 3,15 EastWestBorp EVRC 71,63 2,22 EastGroup ECP 18,30 -0,81 EastmactBorp EVRC 71,63 2,22 FastGroup ECP 18,30 -0,81 EastmactBorne ENN 33,82 1,48 EastmactBorne 64,94 1,00 0,32 Edoand ECN 22,04 0,24 Ecolab Copentol EC 12,94 0,40 Edoandonalita ELN EST 27,64 -7,11 ElbtSystems EST 27,64 -7,11 Elastic EST 27,64 -7,11 ElbtSystems EST 27,64 -7,11 Elastic EST 27,64 -7,37 -6,41 Enders/Fasterita -7,12 -1,14 Enders/Fasterita 1,40 0,35 Enders/Fasterita ENT 27,64 -7,37 0,44 Enders/Fasterita 1,40 1,43 1,44 | GoDady GDDY 112.31 -0.41 GoldFields GF 31.70 0.22 GoldFields GF 31.70 0.22 Grado GRAB 33.24 -0.00 Grainger GRG 8.34 -0.02 Grainger GWW 947.21 -11.80 GraphicPkg GPK 57.82 -7.66 Guidewire GWE 17.78 -2.92 GobaroportSur ASR 29.92 -7.66 Guidewire HDE 35.00 -0.75 HFS Inclair HDN 93.20 -0.20 HSE HSE 38.83 -0.20 HSE HSE 48.83 -0.20 HAWorld HLN 8.15 0.31 Halliburton HLN 8.15 0.21 HartordFini <hg< td=""> Y1.02 -2.17 Hess Hershey PEAL Y2.73 1.01 Halliburton HLN 8.25 -0.21</hg<>
 | KoreaElecPwr KEP 7.6 0.08 KraftHeinz KHC 36.36 0.39 Kroger KR 45.84 0.43 LXQ LKQ 49.17 1.23 LPL Financial LPLA 251.44 3.31 1.44 LabGrapfAmerica LH 221.44 3.31 LamResearch LRCX 900.0 -3.58 LamarAdv LAMR 107.20 1.28 Lawbeston LWX 101.14 0.31 LasVegasSands LVS 5.4.46 0.84 LavitceSemi LSCC 71.00 1.26 Lear LEA 137.46 2.71 LegendBlotech LEGN 60.48 0.49 Leidos LOS 114.56 1.04 Lennar A LEN 147.18 4.06 Lennar A LEN 147.18 4.06 LibertyBroadband LBTYA 19.15 0.06 LibertyBroadband LBTYA 19.15 0.06 LibertyBroadband LBTYA 19.20 0.38 LibertyBroadband LBTYA 19.20 0.28 LibertyGroadband LBTYA 1.03 <td>NationalGrid NGG 64.58 0.36 NatWest NWG 5.34 -0.08 NetApp NITES 5.34 -0.08 NetEsce NTES 1.08 -1.43 NetFilix NTES 1.08 -1.43 NetFilix NTES 1.08 -1.43 NewforentalEduc EDU 0.37 2.88 NVTimes A NVT 4.29 0.39 Newmont NEWS 2.07 NewsCorp B NWS 2.07 NewsCorp AWS2 0.03 NextEraEnergy NEE 5.755 0.97 Nextracker NKE 107.18 2.68 Nokia NOK 3.62 0.38 Nokia NOK KKE 10.18 2.68 0.11 1.0750 NSE 2.01 NorthermTrust NES 2.01 NorthermTrust NES 1.10 NorthermTrust NES 0.01 NorthermTrust NES 0.01 0.01 0.02 0.01 NorthermTrust NES <t< td=""><td>RB (obal RBA (68.14 -0.50 RELX REX 42.08 -0.40 RPM RPM (95.53) 1.72 RTX RTX 91.14 0.63 RPM RPM (95.53) 1.72 RTX RTX 91.14 0.63 RalphLaurer RL 1.730 2.15 ReadRexond RN 154.32 2.28 RegeneryCtr: REG 6.0.70 -0.62 RegeneryCtr: REG 6.0.70 -0.62 RegeneryCtr: REG 6.0.70 -0.62 RegeneryCtr: REG 6.70 -0.62 RegeneryCtr: REG 6.0.70 -0.62 RegeneryCtr: REG 7.14 RenisScr -0.40 RelinersCtreel RS 2.92.47 -1.14 Renaissance REX 2.0.70 Repligen RGEN 205.70 0.70 RepublicSvc: RSG 17.20 1.25 RevtridtRatsdrog GS RAC 1.210 0.55 RokottMatht 1.72</td><td>I AL Education TAL 14.36 0.77 TC Energy TRP 38.31 0.78 TD Synnex SNX 10.190 0.76 TE Connectivity TEL 143.29 -0.76 Telus TU 17.62 0.06 Ternium TX 37.95 0.44 TFI Int TIX 37.95 0.44 TFI Int TK 37.95 0.44 TIM TIM 18.37 0.15 TKO TKO 86.06.7 70.08 0.95 T-MobileUS TMUS 16.176 0.43 1.04 -25 TROWEPrice TKOM 150.49 3.66 TaivanSemi TSM 130.46 -255 TakedApharm TAK 14.431 0.07 Tagestry 0.36 TakedApharm TAK 1.443 1.44 TargaResources TER 3.24 1.44 Tagestry 0.99 0.25 TakedApharm TAK 1.42 TargaResources TEV 3.01 TechnipKMC 0.20 16 </td></t<><td>I VulcanMatis VMC 240.13 0.13 WEX Y Z VEX WEC Energy WEC 78.37 0.82 WEX WEX 20135 1.79 W.PCarey WPC 56.85 0.53 WAPC WAB 13.07 0.39 Wather WAB 13.07 0.39 Wathere WAB 13.02 0.30 Waters WM 18.26 0.60 Waters WAT 320.02 -2.62 Waters WAT 148.02 0.26 Waters
 WAT 320.02 -2.62 Waters WH 140.04 5.12 Waters WH 140.04 5.21 Waters WH 143.92 0.30</td></td> | NationalGrid NGG 64.58 0.36 NatWest NWG 5.34 -0.08 NetApp NITES 5.34 -0.08 NetEsce NTES 1.08 -1.43 NetFilix NTES 1.08 -1.43 NetFilix NTES 1.08 -1.43 NewforentalEduc EDU 0.37 2.88 NVTimes A NVT 4.29 0.39 Newmont NEWS 2.07 NewsCorp B NWS 2.07 NewsCorp AWS2 0.03 NextEraEnergy NEE 5.755 0.97 Nextracker NKE 107.18 2.68 Nokia NOK 3.62 0.38 Nokia NOK KKE 10.18 2.68 0.11 1.0750 NSE 2.01 NorthermTrust NES 2.01 NorthermTrust NES 1.10 NorthermTrust NES 0.01 NorthermTrust NES 0.01 0.01 0.02 0.01 NorthermTrust NES <t< td=""><td>RB (obal RBA (68.14 -0.50 RELX REX 42.08 -0.40 RPM RPM (95.53) 1.72 RTX RTX 91.14 0.63 RPM RPM (95.53) 1.72 RTX RTX 91.14 0.63 RalphLaurer RL 1.730 2.15 ReadRexond RN 154.32 2.28 RegeneryCtr: REG 6.0.70 -0.62 RegeneryCtr: REG 6.0.70 -0.62 RegeneryCtr: REG 6.0.70 -0.62 RegeneryCtr: REG 6.70 -0.62 RegeneryCtr: REG 6.0.70 -0.62 RegeneryCtr: REG 7.14 RenisScr -0.40 RelinersCtreel RS 2.92.47 -1.14 Renaissance REX 2.0.70 Repligen RGEN 205.70 0.70 RepublicSvc: RSG 17.20 1.25 RevtridtRatsdrog GS RAC 1.210 0.55 RokottMatht 1.72</td><td>I AL Education TAL 14.36 0.77 TC Energy TRP 38.31 0.78 TD Synnex SNX 10.190 0.76 TE Connectivity TEL 143.29 -0.76 Telus TU 17.62 0.06 Ternium TX 37.95 0.44 TFI Int TIX 37.95 0.44 TFI Int TK 37.95 0.44 TIM TIM 18.37 0.15 TKO TKO 86.06.7 70.08 0.95 T-MobileUS TMUS 16.176 0.43 1.04 -25 TROWEPrice TKOM 150.49 3.66 TaivanSemi TSM 130.46 -255 TakedApharm TAK 14.431 0.07 Tagestry 0.36 TakedApharm TAK 1.443 1.44 TargaResources TER 3.24 1.44 Tagestry 0.99 0.25 TakedApharm TAK 1.42 TargaResources TEV 3.01 TechnipKMC 0.20 16 </td></t<> <td>I VulcanMatis VMC 240.13 0.13 WEX Y Z VEX WEC Energy WEC 78.37 0.82 WEX WEX 20135 1.79 W.PCarey WPC 56.85 0.53 WAPC WAB 13.07 0.39 Wather WAB 13.07 0.39 Wathere WAB 13.02 0.30 Waters WM 18.26 0.60 Waters WAT 320.02 -2.62 Waters WAT 148.02 0.26 Waters WAT 320.02 -2.62 Waters WH 140.04 5.12 Waters WH 140.04 5.21 Waters WH 143.92 0.30</td> | RB (obal RBA (68.14 -0.50 RELX REX 42.08 -0.40 RPM RPM (95.53) 1.72 RTX RTX 91.14 0.63 RPM RPM (95.53) 1.72 RTX RTX 91.14 0.63 RalphLaurer RL 1.730 2.15 ReadRexond RN 154.32 2.28 RegeneryCtr: REG 6.0.70 -0.62 RegeneryCtr: REG 6.0.70 -0.62 RegeneryCtr: REG 6.0.70 -0.62 RegeneryCtr: REG 6.70 -0.62 RegeneryCtr: REG 6.0.70 -0.62 RegeneryCtr: REG 7.14 RenisScr -0.40 RelinersCtreel RS 2.92.47 -1.14 Renaissance REX 2.0.70 Repligen RGEN 205.70 0.70 RepublicSvc: RSG 17.20 1.25 RevtridtRatsdrog GS RAC 1.210 0.55 RokottMatht 1.72 | I AL Education TAL 14.36 0.77 TC Energy TRP 38.31 0.78 TD Synnex SNX 10.190 0.76 TE Connectivity TEL 143.29 -0.76 Telus TU 17.62 0.06 Ternium TX 37.95 0.44 TFI Int TIX 37.95 0.44 TFI Int TK 37.95 0.44 TIM TIM 18.37 0.15 TKO TKO 86.06.7 70.08 0.95 T-MobileUS TMUS 16.176 0.43 1.04 -25 TROWEPrice TKOM 150.49 3.66 TaivanSemi TSM 130.46 -255 TakedApharm TAK 14.431 0.07 Tagestry 0.36 TakedApharm TAK 1.443 1.44 TargaResources TER 3.24 1.44 Tagestry 0.99 0.25 TakedApharm TAK 1.42 TargaResources TEV 3.01 TechnipKMC 0.20 16
 | I VulcanMatis VMC 240.13 0.13 WEX Y Z VEX WEC Energy WEC 78.37 0.82 WEX WEX 20135 1.79 W.PCarey WPC 56.85 0.53 WAPC WAB 13.07 0.39 Wather WAB 13.07 0.39 Wathere WAB 13.02 0.30 Waters WM 18.26 0.60 Waters WAT 320.02 -2.62 Waters WAT 148.02 0.26 Waters WAT 320.02 -2.62 Waters WH 140.04 5.12 Waters WH 140.04 5.21 Waters WH 143.92 0.30 |
| AlexandriaRiEst ARE 11.79 1.75 BankWontreal BMO 93.83 1.19 C AlignaTch ALGN 302.44 0.71 BankW Mellon BK 55.62 0.40 I c AlignaTch ALGN 302.44 0.72 BankW Mellon BK 55.62 0.40 I c Allegion ALLE 133.57 1.66 BarricKGold GOLD 14.73 0.06 CT Allstate ALL 153.22 -0.71 BatkBdodyWixs BBW 44.74 0.02 CT Allyhabet A GOGG 148.73 49 BarricKoold GOLD 14.73 0.06 CT Alphabet C GOGG 148.73 49 BelGene BCE 146.57 -0.41 Ch Altaria MO 40.55 0.44 BelRing BRB 59.83 0.45 CT Attaria MO 40.55 0.44 BerKley VRB 80.71 0.23 CT Amazon.com AMR 172.34 -2.11 BerKley WRB 80.71 0.23 C C Amror ARE 6.02 BerKlethwy A BRK 59702-19%.00 C BerKlethwy B BRK 3710-0.65 C Barkkot 59702-19%.00 C <td>PartnaisEllias EBR8.440.05CarevelTherap CER43.00.22CarevelTherap CER43.00.22CarevelTherap CER3.563.56harterCommsCHT 29797.66ChackPointCHT 29717.76ChackPointCHT 29707.76CheckPointCHT 29707.75CheckPointCHT 29707.75Inheremeraptrex7.560.05henieremeraptrex7.560.73henieremeraptrex7.560.13herondCHX15.05herondCHX15.05herondCHX15.05hundhowydit CHD8.020.16hundhowydit CHD12.241-1.34Icina CIEN5.830.16incinantalTintFII<10.53</td> 0.16incinantalTintFII<10.53
 | PartnaisEllias EBR8.440.05CarevelTherap CER43.00.22CarevelTherap CER43.00.22CarevelTherap CER3.563.56harterCommsCHT 29797.66ChackPointCHT 29717.76ChackPointCHT 29707.76CheckPointCHT 29707.75CheckPointCHT 29707.75Inheremeraptrex7.560.05henieremeraptrex7.560.73henieremeraptrex7.560.13herondCHX15.05herondCHX15.05herondCHX15.05hundhowydit CHD8.020.16hundhowydit CHD12.241-1.34Icina CIEN5.830.16incinantalTintFII<10.53
 | EQT EQT EQT 8.493 0.60 i EagleMatterials EXP 24.63 3.15 i EagleMatterials EXP 24.63 3.15 EastWestBorp, EVP 7.16.3 2.22 EastGroup ECP 18.30 81 Eastmanchem EMN 3.82 1.48 Eatom ECP 18.30 81 Eatom EEN 3.44 1.06 Ecopetrol EC 12.94 0.03 Edisoninti ELX 16.17 0.03 Edisoninti ELX 16.17 0.20 Elastic EST 2.11 1.14 Elaconcharts EA 13.75 -3.06 ElevarceHeatth EU 50.21 0.40 1.48 Entorgione ENN 3.48 0.60 Endeavor EDR 2.43 1.88 Endeavor EDR 2.43 1.88 Endeavor EDR 2.43 0.18 Endeavor EDR | GODAdy GDV 112.31 -0.41 GoldFields GFI 3.70 0.22 Godad GRAB 3.70 0.22 Graco GRAB 3.34 -0.90 Graco GRAB 3.34 -0.90 Graco GRAB 3.74 -0.91 Graco GRAB 2.72 -1.80 GrapherportSur ASR 299.25 -7.66 Guderwire GWE 1.57.78 -2.92 Grach GRAB GWB 3.30 -0.75 HCA Healthcard 110.10 3.44 -0.92 HCA Healthcard 110.10 3.44 -0.92 HACA Healthcard 110.10 3.44 -0.92 HACA Healthcard 110.10 3.43 -0.02 HACA Healthcard HDB 3.00 -7.5 HACA Healthcard HDB 3.02 0.20 HACA Healthcard HDB 3.02 0.20 Haleon HAL 4.83 -0.20 H
 | KoreaElecPwr KEP 7.76 0.08 KraftHeinz KHC 36.36 0.39 Kroger KR 45.84 0.43 LXQ LKQ 49.17 1.23 LPL Financial LPLA 251.44 3.31 1.24 LabGopafameria LH 221.26 1.42 LabKorpafameria LH 221.26 1.42 LabKorpafameria LH 221.27 4.86 LamResearch LRCX 900.0 3.58 Lamaroku LAMR 107.20 1.28 LasVegasSands LVS 5.4.46 0.34 Lavicessemi LSCC 71.00 1.26 Lear LEA 1.27 1.84 LegardBitech LEGN 60.48 0.49 1.21605 1.03 Lenara A LEN 117.11 4.03 1.21 Lenara A LEN 117.11 4.02 1.11 LiAuto Leindos LOS 70 1.09 LiAuto Leindos LOS 70 1.09 LiAuto LI 3.04 0.111 LiAuto
 | NationalGrid NGG 64,58 0.36 NatWest NWG 5.34 -0.06 NetApp NITES 0.06 0.81 NetAps NITES 0.06 0.81 NetAps NITES 0.081 1.43 NetFlix NITES 0.081 1.43 Netrorine NISI 130.43 -1.87 Newrocrine NIWI 42.90 0.39 Newront NEM 33.56 0.77 NewrScorp NIWS 2.00 0.03 Newtracker NIXT 58.60 0.53 Nextracker NIXT 58.60 0.53 Noka NOK 32.62 0.01 Nordron NIXT 58.60 0.53 Noka NOK 32.60 0.03 Nordron NIXT 58.60 0.50 Nordrom NIXT 58.60 0.51 Nordrom NIXT 58.60 0.10 Nordrom NIXT | RB (obal RBA (68.4) -0.50 RELX REX 42.08 -0.40 RPM RPM (19.53) 1.72 RTX RTX 91.14 0.63 RalphLaurer RL 17.73 2.15 RadphLaurer RL 17.73 2.15 ReagiRexond RX 154.32 2.28 RegeneryCtrs REG 6.0.70 -0.62 RegionsFini RF 1.84 0.40 RegionsFini RF 1.84 0.40 ReinacsCencer RES 29.87 -1.14 RenaissanceRe RNZ 2.70 0.14 Repligen RGEN 205.70 0.70 RepublicSvcs RSG 1.25 RevtordindBasty RKM 1.82.5 -1.11 RestauratBrands QSR 78.27 1.25 RevtordindBasty RKM 1.82.5 -0.12 RevtordindBasty RKM 1.82.5 -1.12 RestauratBrands QSR 78.27 1.25 RevtordindBasty | I AL Education TAL 14.36 0.77 TC Energy TRP 38.31 0.78 TD Synnex SNX 10190 0.76 TE Connectivity TEL 143.29 -0.76 Telus TU 17.62 0.06 Ternium TX 37.95 0.44 TFI Intl 143.24 1.54 TIM TIMB 13.83 1.54 TIM TIMB 16.76 0.43 TAK TKO RA0.80 0.95 T-MobileUS TIMUS 16.176 0.43 1.44 TIM TKM 80 0.67 TRO 45.40 0.87 TRAVEPHICE TRNI 31.04.64 2.55 TakedPharm TAK 1.43.10 0.70 Tapestry TRP< 43.44
 | I VuicanMatis VMC 240.13 0.13
VMC 240.13 0.13
WEC Energy WEC 78.37 0.82
WEC Energy WEC 78.37 0.82
WEX WEX 210.35 1.79
WPC 56.85 0.53
WPP WP 49.19 0.21
I Wattec WAB 137.07 0.39
WalgreenStore SWB 22.63 0.39
WalgreenStore WEL 80.36 0.65
Water WMT 120.30 0.02
WarnerHusk VMG 136.36 0.65
Water WMT 136.36 0.62
Water WMT 136.26 0.60
Water WMT 154.38 -2.33
WasteMgt WMT 136.26 0.60
Water WMT 136.26 0.60
Water WMT 154.38 -2.33
WasteMgt WMT 136.26 0.60
Water WT 2120.0 2.26
WebsterFin WBS 47.48 0.74
WelsSargo WF 48.92 0.32
WestemMidstm WES 25.50 0.11
I Wescointl WCC 192.53 -1.30
WestPhaeuser WY 33.53 0.50
WesterMidstm WES 28.50 0.66
Williams WMB 34.55 0.56
Williams WMB 34.55 0.52
I Williams WMB 34.55 0.50
Williams WMB 34.55 0.50
Willia |
| AlexandriaRiEst ARE 11.79 1.75 BankWontreal BMO 93.83 1.19 C Alizababa BABA 73.14 1.12 BankWY Mellon BK 55.62 0.40 1 c AlignTech ALGN 320.44 6.07 BankWY Mellon BK 55.62 0.40 1 c AllgnTech ALGN 320.44 6.07 BankWax3cotia BNS 47.39 0.39 Ch Allstate ALGN 320.44 6.07 BankWax3cotia BNS 47.39 0.39 Ch Allstate ALGN 320.44 6.07 BankWax3cotia BNS 47.39 0.39 Ch Allstate ALL 159.32 01 BankWax3cotia BNS 47.39 0.39 Ch Allyhabet C GOOG 148.73 49 BartickGold GOLD 14.75 041 Ch Alphabet C GOOG 148.73 49 BellRing BRB 59.83 0.45 Ch AltariEng ALTR 90.02 2.24 Betthethwy B BRK 397.71 0.65 CH Amero AKE 97.02 9.02 1 Bio-RadLab A BIO 326.31 1.09 1.02 Amero
 | intraisElliras EBR 8.84 0.05 icrevelTherap CERE 43.00 0.22 icrevelTherap CERE 43.00 0.22 harterComms KTT 27.91 6.76 heneirecherPtrscom VX 1.52 0.15 heneirecherPtrscom VX 1.53 0.15 herword CHK 7.56 0.73 herword CHK 7.56 0.73 herword CHK 7.58 0.12 hundholwight CHD 9.241 1.34 0.43 icrevelocity CHB 1.52 0.01 icrevelocit
 | EQT EQT EQT 34,93 0.60 EagleMaterials EXP 246.37 3.15 EastWestBorp EWE 71.63 2.22 EastGroup ECP 126.30 3.15 EastmactRome EWN 33.23 1.88 EastmactRome EWN 33.24 1.88 EastmactRome EWN 33.24 1.80 EastmactRome EWN 33.24 1.80 Ecolab ECD 120.80 0.26 Ecopetrol EC 11.40 0.03 Edisoninti ELX 16.17 0.20 Elastic EATC 12.76 -7.70 Elastic EAT 14.07 0.40 Enbrogastemetter T3.75 0.64 1.08 Endergore END 1.42 0.84 Endergore END 2.61 0.84 Endergore END 2.65 0.40 Elastic EAT 1.00 0.10 Ender | GODAddy GDV 112.31 -0.41 GoldFields GFI 3.70 0.22 GoldFields GFI 3.70 0.22 Granager GRAB 3.34 -0.09 Gracio GRAB 3.34 -0.02 Gracio GRAB 3.34 -0.02 Gracio GRAB 7.77 -77 GopAeroportur ASR 299.25 -7.66 Guidewire GWE 17.77 0.22 HCA Heatthcare 10.10 5.300 -0.75 HSIC BINO 59.30 -0.75 HSE HSC 38.30 -0.75 HSIC HSIC 38.30 -0.75 HSIC HSIC 38.33 -0.00 HaltiDurton HA 8.15 0.31 HaltiDurton HA 38.33 -0.01 HaltiDurton HA 1.42 -0.31 HaltiDurton HA 1.42 -0.31 HaltiDurton HA
 | KoreaElecPwr KEP 7.6 0.08 KraftHeinz KHC 36.36 0.39 Kroger KR 45.84 0.43 LKQ LKQ 49.17 1.23 LPL Financial LPLA 251.44 3.31 2.44 3.31 L3HarrisTech LHX 211.26 1.42 LabKopafAmeria LH 227.47 4.86 LamResearch LRX 20.08 -3.58 LamarAdv LAMR 107.20 1.28 LasVegasSands LVS 5.4.46 0.84 LasVegasSands LVS 5.4.46 0.84 LasVegasSands LVS 5.4.46 0.84 Lear LEA 13.76 2.71 LegendBlotech LEGN 1.47.71 1.30 Lennar A LEN LEN 1.47.21 Lennar A LEN LEN 1.70.21 LiAuto LI 3.0.47 -0.24 LibertyBrobachad LBTYA 19.15 0.66 LiAuto LI 3.0
 | NationalGrid NGG 64,58 0.36 NatWest NWG 5.34 -0.06 NetApp NTTS 0.06 0.81 NetAps NTTS 10.06 0.81 NetEsce NTTS 10.06 0.81 NetFilx NTTS 10.03 1.87 Newrocrine NBIX 13.04 1.87 Newrocrine NBW 2.02 0.39 Newrocrine NWS 2.07 0.03 Newrocrop AWS2 7.07 0.03 Newrocrop AWS2 0.03 Newrocrop AWS2 7.07 0.03 Newrocrop AWS2 0.03 Newrocrop AWS2 7.07 1.03 2.68 0.03 Nokia NOK 3.62 0.01 1.00 Nordisouthem NSC 253.02 0.01 Nordisouthem NSC 253.02 0.01 Nordisouthem NSC 253.06 0.03 0.05 0.04 Nordisouthem NSC 263.02 0.01 Nordisouthem NSC 263.02 0.01 Nordisouthem NSC 263.02 | RB Global RBA 68.14 -0.50 RELX RELX 42.08 -0.40 RPM RPM 10.953 1.72 RTX RTX 91.14 0.63 RalphLauren RL 177.80 2.79 RatghLauren RL 177.80 2.79 ReaglRexond RR 152.67 -0.09 RegalRexond RR 152.42 2.28 RegencyCtrs REG 60.70 -0.62 Regenepharm REW 49.40 -6.34 Redinosfine RI 1.43 Renaissance -0.40 RehinaceSteel RS 29.47 -1.14 RehaceSteel RS 12.00 -1.49 RebublicSvcs RS 172.00 1.49 RebublicSvcs RS 172.00 1.49 RestauratBands QR 1.21 -0.40 RebublicSvcs RS 1.22 -0.21 Rebutdilfitt RTD 2.57 0.70 | I AL Education TAL 14.36 0.77 TC Energy TRP 38.31 0.78 TD Synnex SIX 10.90 0.76 TE Connectivity TU 17.62 0.06 Ternium TX 37.95 0.44 TFI Intl 17.82 0.75 1.43 1.54 TKM TU 17.62 0.06 1.77 1.78 1.78 0.78 TFI Intl 17.83 1.53 1.15 1.15 1.16 0.43 1.54 TKO TICO TKO TRO 0.80 0.67 TKO TICO TRO 0.80 0.67 1.42 0.80 TRAWERDER TRUE TMUE 1.52 0.36 1.34 1.44 1.42 0.77 TRAWERDER TRUE TSM 1.44 1.43 0.07 Tagestry TRP 4.3.44 1.44 1.42 Tagestry TRE 1.42 Tagestry TRE 1.42 Tagestry 1.42 <td>I VuicanMatis VMC 240.13 0.13
VMC 240.13 0.13
VMC 240.13 0.13
WEC Energy WEC 78.37 0.82
WEX WEX 210.35 - 1.53
WPP WP 49.19 -0.21
I Wabtec WAP 49.19 -0.21
I Wabtec WAP
49.19 -0.21
I Wabtec WAP 49.19 -0.21
I Wabtec WAP 49.10 -0.21
WarnerRosA WBD 9.96 0.32
WarnerRusk WMG 36.36 0.65
Water WMS 20.63 0.38
WarnerRusk WMG 36.36 0.65
Wates WAT 20.20 -2.62
Watsco WSO 410.40 -5.12
Watsco WSO 410.40 -5.12
Watsco WS 47.48 0.74
WellsFargo WFC 48.92 0.86
Welt wF WT 5218.00 2.26
WestpharmSvc U12.53 -1.30
WestpharmSvc U12.53 -1.30
WestpharmSvc U12.53 -1.30
WestpharmSvc U12.53 -0.11
I WescoIntI WFC 21.25 -0.11
I WescoIntI WFC 21.25 -0.11
I WestcoInt WFC 48.92 0.86
Welt av5 - 0.50
WestpharmSvc U12.53 -0.30
WestpharmSvc U12.53 -0.30
WestpharmSvc U12.53 -0.30
WestpharmSvc U12.53 -0.30
WestpharmSvc U12.53 -0.30
WestpharmSvc U12.53 -0.30
WilliamS WMB 24.55 0.06
WilliamS WMB 24.57 0.78
I WillisTowers WTW 27.20 0.34
WillisTowers WTW 27.20 0.33
Woodsidergy WDS 20.53 -0.07
Woodsidergy WDS 20.53 -0.07
Willis 20.57</td> | I VuicanMatis VMC 240.13 0.13
VMC 240.13 0.13
VMC 240.13 0.13
WEC Energy WEC 78.37 0.82
WEX WEX 210.35 - 1.53
WPP WP 49.19 -0.21
I Wabtec WAP 49.19 -0.21
I Wabtec WAP 49.19 -0.21
I Wabtec WAP 49.19 -0.21
I Wabtec WAP 49.10 -0.21
WarnerRosA WBD 9.96 0.32
WarnerRusk WMG 36.36 0.65
Water WMS 20.63 0.38
WarnerRusk WMG 36.36 0.65
Wates WAT 20.20 -2.62
Watsco WSO 410.40 -5.12
Watsco WSO 410.40 -5.12
Watsco WS 47.48 0.74
WellsFargo WFC 48.92 0.86
Welt wF WT 5218.00 2.26
WestpharmSvc U12.53 -1.30
WestpharmSvc U12.53 -1.30
WestpharmSvc U12.53 -1.30
WestpharmSvc U12.53 -0.11
I WescoIntI WFC 21.25 -0.11
I WescoIntI WFC 21.25 -0.11
I WestcoInt WFC 48.92 0.86
Welt av5 - 0.50
WestpharmSvc U12.53 -0.30
WestpharmSvc U12.53 -0.30
WestpharmSvc U12.53 -0.30
WestpharmSvc U12.53 -0.30
WestpharmSvc U12.53 -0.30
WestpharmSvc U12.53 -0.30
WilliamS WMB 24.55 0.06
WilliamS WMB 24.57 0.78
I WillisTowers WTW 27.20 0.34
WillisTowers WTW 27.20 0.33
Woodsidergy WDS 20.53 -0.07
Woodsidergy WDS 20.53 -0.07
Willis 20.57 |
| AlexandriaRiEst ARE 11/35 1.75 BankMontreal BMO 93.83 1.19 C AlexandriaRiEst ARE 11/35 1.75 BankVY Mellon BK 55.62 0.40 1.2 AlighaTech ALGN 302.4 0.73 BankVY Mellon BK 55.62 0.40 1.2 Allegton ALLE 133.57 1.66 D Barclays BCS 7.32 Allstate ALL 159.32 71 Bath&BodyWks BBW 44.74 0.02 CF Allystate ALL 159.32 71 Bath&BodyWks BBW 44.74 0.02 CF Allystate ALD 149.32 07 Bath&BodyWks BBW 44.74 0.02 CF Allystate ALD 149.32 07 Bath&BodyWks BBW 44.74 0.02 CF Allystate GOG 148.73 49 BetRefeast BAST 1.41 CH Altaiter MD 40.55 0.41 BetRefeast 1.62 CA Altaiter MD 40.55 0.41 BetRefeast 0.70 CA Amerca ABBV 2.60 0.02 BetRefeas
 | PartnaisEllira: EBR8.440.05CarevelTherap CER43.100.22CarevelTherap CER43.100.22CarevelTherap CER23.783.56harterComms CHTR 297.83.56harterComms CHTR 297.83.68henerederaftersVIG15.890.90henerederaftersVIG15.890.90henerederaftersVIG15.890.90henerederaftersVIG15.890.90henerederaftersVIG15.800.90henerederaftersVIG15.800.80henyCHY15.300.31henyCHY15.300.80hurch&DughtCH38.950.16hurch&DughtCH38.950.16hurch&DughtCH38.950.16hurch&DughtCH38.950.16hurch&DughtCH38.970.14lignaCI37.220.72litigroupC32.220.72litigroupC19.970.30lordara METIF.970.30lordara METIF.970.3
 | EQTEQTSA(93)6.60i EagleMateralsEVP24.633.15i EagleMateralsEVP24.633.15i EatWestBorpEVP71.632.22EastGroupECP126.30-8.11EatomEEN24.401.60EastmachtemENN33.221.18EatomEEN24.401.00EcolabEC12.980.26EcopatorioEC12.980.26EdwardsLiffeEW87.122.11ElancoAnimalELN16.722.01ElasticEENT12.78-7.11ElasticEST12.78-7.14ElasticEST12.78-7.14ElasticENT12.78-7.14ElasticENT12.78-7.14ElasticENT12.70-7.44EnconsastAlettC.730.44EnconsastAlettC.730.45EndergitsENT12.000.53EntergitsENT2.001.10EntergitsENT2.001.10EquitableEON2.031.10EquitableEON4.030.63EquitableEON3.000.32EquitableEON3.000.32EquitableEON3.000.32EquitableEON3.000.32EquitableEON3.000.32EquitableEON3.000.32Equita | GODAddy GDDY 112.31 -0.41 GoldFields GF 31.70 0.22 GoldFields GF 31.70 0.22 Grance GRAB 33.43 -0.00 Grainger GWW 947.21-11.80 Grapherse GWW 947.21-11.80 GraphergortLaw SR2 32.64 3.34 GopAeropottLaw SR2 9.925 -7.66 Guidewire GWE 117.78 0.22 -0.01 Graphice HDE 3.300 -0.75 HF Sinclair HDN 9.300 -0.75 HSE HSE 3.83 -0.00 HAW HSE 3.83 -0.01 HAWCH HLN 3.16 0.31 Hallorun HL 3.16 0.31 Halloru
 | KoreaElecPwr KEP 7.6 0.08 KraftHeinz KHC 36.36 0.39 Kroger KR 45.84 0.43 LKQ LKQ 49.17 1.23 LPL Financial LPLA 251.44 3.31 2.34 LaBrarisTech LHX 211.26 1.42 LabGopafameria LH 227.47 4.86 LamResearch LCX 200 -3.58 LamarAdv LAMR 107.20 1.28 Lavbogassands LVS 54.46 0.84 LatticeSerni LSCC 71.00 1.26 1.42 Lasvegassands LVS 54.46 0.84 LatticeSerni LSCC 71.00 1.26 1.42 Lear LEA 137.46 2.71 LegendBiotech LEGN 0.47 2.71 LegendBiotech LBGN 6.47 1.42 Lear LEN 1.47.18 4.06 Lear LEN 1.41 7.02 1.28 <
 | NationalGrid NGG 64,58 0.36 NatWest NWG 5.34 -0.06 NetApp NITES 10.06 0.81 NetTase NTES 10.05 1.43 NetTase NTES 10.05 1.43 Neteric NUT 9.06 0.81 Netrocrine NBLX 13.04 1.87 Newrocrine NBLX 13.04 1.87 Newrocrop A NWS 2.60 0.33 Newrocrop A NWS 2.60 Newrocrop A NWS 2.610 0.31 Newrocrop A NWS 2.66 0.33 Noka NOK 3.62 0.03 Nord 3.62 0.03 Nordisource NU 2.53 0.93 Nordison 0.62 0.03 Nordisourter NUS 2.63 0.35 0.50 Nordordis NU 9.88 0.01 0.05 0.61 Nordisourter NUS 10.05 0.50 0.50 Nordisourter | RB Global RBA 68.14 -0.50 RELX RELX 42.08 0.40 RPM RPM 10.953 1.72 RTX RTX 91.14 0.63 RalphLauren RL 17.20 2.75 RatghLauren R 117.03 2.15 Realtryincome 0 52.67 0.00 RegalRexnord RX 154.32 2.28 RegencyCtrs REG 60.70 -6.62 Regenepharm REM 27.87 -0.40 RelianceSteel RS 28.47 -1.14 RenaissanceRe RIX 27.67 0.40 Repligen RGEN 205.70 0.70 RepublicSvccs RSG 17.20 -1.21 RekotamBands SSR 7.20 1.41 RelianceSteel RR.27 -1.25 Reword RMD 10.25 -0.70 RepublicSvccs RSG 17.20 -1.21 Restauratibands SSR ROS -1.21 <t< td=""><td>I AL Education TAL 14.36 0.77 TC Energy TRP 38.31 0.78 TD Synnex SNX 10.90 0.76 TE Connectivity TEL 143.29 0.76 Tekure TU 1.762 0.66 Ternium TU 1.762 0.66 Ternium TW 3.795 0.44 TIM TIM 1.762 0.66 Ternium TW 8.08 0.67 TKO TKO 8.08 0.67 TKO TKO TKO 8.08 0.67 TROVEPTIC TSMI 10.40 2.65 TaiwanSemi TSMI 10.40 2.65 TakedApharm TAK 1.431 0.07 Tagestry TGT 1.442 1.42 Targate TGT TGT 1.404 2.87 1.42 Targatestry TGT 1.420 0.66 Teledonica TER 3.44 1.44 TargaResources TER 3.42 1.44 1.423 0.</td><td>I VuicanMatis VMC 240.13 0.13 WEX VMC 240.13 0.13 WEC Energy WEC 78.37 0.82 WEX WWE 210.35 0.73 WPCarey WPC 45.85 0.73 WPCarey WPC 49.19 0.21 Wabree WBA 13707 0.32 WarnerBoots WBA 26.63 0.33 WarnerBoots WBA 26.63 0.65 WarnerMusic WM 18.82 0.33 WarnerMusic WM 18.43 0.36 WasteMgt WM 18.43 0.36 Wastes WM 18.43 0.36 Watsetwart WM 18.43 0.36 Watsets WM 172.00 0.26 Watsetwart WT 23.00 2.26 Watsetwart WT 23.00 2.26 WestbartFin WS 47.48 0.31 WestbartMower WELL 87.55 0.11 WestbartMover WEL 87.55 0.18 WestbartMower WEL 87.55 0.018 Westbart</td></t<> | I AL Education TAL 14.36 0.77 TC Energy TRP 38.31 0.78 TD Synnex SNX 10.90 0.76 TE Connectivity TEL 143.29 0.76 Tekure TU 1.762 0.66 Ternium TU 1.762 0.66 Ternium TW 3.795 0.44 TIM TIM 1.762 0.66 Ternium TW 8.08 0.67 TKO TKO 8.08 0.67 TKO TKO TKO 8.08 0.67 TROVEPTIC TSMI 10.40 2.65 TaiwanSemi TSMI 10.40 2.65 TakedApharm TAK 1.431 0.07 Tagestry TGT 1.442 1.42 Targate TGT TGT 1.404 2.87 1.42 Targatestry TGT 1.420 0.66 Teledonica TER 3.44 1.44 TargaResources TER 3.42 1.44 1.423 0.
 | I VuicanMatis VMC 240.13 0.13 WEX VMC 240.13 0.13 WEC Energy WEC 78.37 0.82 WEX WWE 210.35 0.73 WPCarey WPC 45.85 0.73 WPCarey WPC 49.19 0.21 Wabree WBA 13707 0.32 WarnerBoots WBA 26.63 0.33 WarnerBoots WBA 26.63 0.65 WarnerMusic WM 18.82 0.33 WarnerMusic WM 18.43 0.36 WasteMgt WM 18.43 0.36 Wastes WM 18.43 0.36 Watsetwart WM 18.43 0.36 Watsets WM 172.00 0.26 Watsetwart WT 23.00 2.26 Watsetwart WT 23.00 2.26 WestbartFin WS 47.48 0.31 WestbartMower WELL 87.55 0.11 WestbartMover WEL 87.55 0.18 WestbartMower WEL 87.55 0.018 Westbart |
| AlexandriaRiEst ARE 11:79 1.75 BankWortzel BMO 93.83 1.19 C AlexandriaRiEst ARE 11:79 1.75 BankWortZendi BMS 47.30 0.39 Ch Aligharte. ALEN 302.44 6.07 BankWortZendi BMS 47.30 0.39 Ch Aligharte. ALEN 302.44 6.07 BankWortZendi BMS 47.30 0.39 Ch Allistate ALL 153.32 71 BatkBodyWks BEWI 44.74 0.02 CF Allypeinancial ALLY 37.03 0.49 BatterIntl BAX 40.31 0.76 Ch Alphabet C GOOG 148.73 49 BatterIntl BAX 40.31 0.26 Ch AltariEnga KLT 90.02 24 BertleySystems BSY 51.49 -1.34 Cf Attrair MO 40.55 0.44 BertleySystems BSY 51.49 -1.34 Cf Amacor AMCR 9.18 0.02 Eertley WRB 80.71 -0.65 Armor AMCR 9.18 0.08 BestBuy BBY 75.20 0.02 Ch Armera ALE 69.17 0.47 BioArinPharm BMR 81.81 -0.28 Ci Armor AMCR 9.128 0.43 0.55 <
 | PartnaisElliras EBR 8.84 0.05 CarevelTherap CER 8.34 0.05 CarevelTherap CER 8.36 0.22 AnateStoretabs CRL 25.78 3.56 CharterComms CHT 29.91 6.76 CherckPoint CHR 25.78 3.56 CherckPoint CHT 29.91 6.76 CheckPoint CHR 14.83 -1.48 CherckPoint CHE 58.90 9.00 InheinetenefterStruck 9.15 1.15 heavestere CHK 7.756 0.73 Chevron CW 12.03 0.13 Chevron CW 12.04 0.80 Chundbowght CH 38.95 0.16 ChurchBowght CH 38.95 0.16 ChurchBowght CH 38.95 0.22 ChurchBowght CH 37.92 0.22 ChurchBowght CH 13.93 0.32 ChurchBowght CH 12.9
 | EQT EQT EQT 34,93 0,60 EagleMaterials EXP 246,37 3,15 EastWestBorp EWE 71,63 2,22 EastGroup ECP 126,30 -8,18 EastmactBorp EWE 71,63 2,22 EastGroup ECP 126,30 -8,18 EastmactBorp EWE ECD 22,98 0,26 20,298 0,26 Ecopatorol EC 12,98 0,28 0,28 0,26 Ecopatorol EC 12,98 0,28 -7,18 0,30 EdisonIntit ELX 65,83 0,80 -7,18 -7,18 0,10 -7,18 Elastic ELAN EA 13,75 -3,06 -7,14 1,14 Elearce-Relatit 1,40 0,15 Endemachanit 1,14 Elearce-Relatit 1,08 0,80 1,64 Endergoris ENTE 2,40 1,84 Endemachanit 1,84 1,84 1,84 1,84 1,84 1,84 1,84 1,84 1, | GODAdy GDDY 112.31 -0.41 GoldFields GFI 37.00 0.22 GoldFields GFI 37.00 0.22 Grang GRAB 33.43 -0.00 Grainger GGG BKI -0.02 GraphicPkg GPK 57.24 0.47 GraphicPkg GPK 57.24 0.47 GopAeropotTux ASR 299.25 -7.66 Guidewire GWRE 117.78 0.22 -0.01 HPS CBAIN HDB 33.00 -0.75 HSE HSE 38.30 -0.07 HSBC HSE 33.00 -0.75 HSE HSE ASR 20.00 HT 13.00 0.12 -0.11 HSE HSE HSE 33.00 -0.75 -0.41 HAMON HSE ASR -0.00 -0.11 -0.30 -0.11 Halliburton HL 14.12 -0.30 -0.11 -0.31 -0.11
 | KoreaElecPwr KEP 7.76 0.08 Kroger KR 45.84 0.39 Kroger KR 45.84 0.39 Kroger KR 45.84 0.33 LKQ LKQ 49.17 1.23 LPL Financial LPLA 251.44 3.31 L3HarrisTech LHX 21.26 1.42 LabGopafameria LH 221.26 1.42 LabGopafameria LH 221.26 1.42 LarmResearch LRCX 900.0 -3.58 Lamarkatv LAMR 1.26 Larmer Lex 10.0 1.26 LatticeSemi LSCC 71.00 1.26 Larar LE 1.37.46 0.43 0.44 0.41 Ledos LOS 114.56 1.03 1.21 1.21 LegandBlotch LEGN 60.48 -0.49 1.2160s 1.03 1.21 LegandBlotch LEGN 61.20 1.03 1.21 1.22 1.48 LegandBlotch LEGN 46.20 1.03 1.21 1.22 1.24 LibertyGlobal LETW 19.25 0.06 1.20 1.21 1.22
 | NationalGrid NGG 64.58 0.36 NatWest NWG 5.34 -0.08 NetApp NITES 0.06 0.81 NetAps NITES 1.08 1.43 NetFilix NITES 1.08 1.43 NetFilix NITES 0.087 2.88 Newronne NITES 0.87 0.89 Newronne NITES 0.87 0.80 Newronne NITES 0.77 NewsCorp NIVS 0.07 Newronne NITES 0.80 0.33 Newron 0.03 Newronne NITES 0.01 0.75 Newron 0.88 Newronne NITES 0.01 2.68 0.38 Nokia NOK 3.62 0.38 Nordia NOK 3.62 0.38 Nordia NOK 3.62 0.31 Nordia NOK 3.62 0.31 Nordia NOK 3.62 0.31 | RB (dobal RBA (68.14 -0.50 RELX REX 42.08 -0.40 RPM RPM (19:53) 1.72 RTX RTX 91.14 0.63 RalphLuere RL 1.730 2.79 RamondJames RJF 117.03 2.15 ReagiRexond RRX 154.32 2.28 RegencyCtrs REG 6.0.70 -0.62 Regensprint RF 18.46 0.40 RegionsFini RF 18.46 0.40 Reinscrp RGA 163.41 1.47 Realexond RX 157.7 -1.14 RenaissanceR RNZ 2.570 0.70 RepublicSvcs RSG 172.07 -1.91 ResMed RMD 18.252 -2.11 Resdemitibands QSR 78.27 -1.25 Revortalmetamads QSR 78.27 1.25 Revortalmetamads QSR 78.27 -1.25 Revortalmetamads QSR RAI 0.32 RioTinto RIO 6.80 0.80 Robinthood RU | I AL Education TAL 14.36 0.77 TC Energy TRP 38.31 0.78 TD Synnex SNX 10.100 0.76 TE Connectivity TEL 143.29 -0.76 Telus TU 17.62 0.06 Ternium TU 37.85 0.44 TFI Intt 143.84 1.54 TIM TIMB 13.73 0.15 TX TX X9.80 0.67 TKO TKO 80.80 0.67 TKOWEPICE TROWEPICE TROWEPICE 0.36 TaketwoSdruwer TWO 155.27 0.36 TaketwoSdruwer TWO 155.27 0.36 TaketwoSdruwer TROF 13.44 1.44 TargaResources TROF 14.40 2.87 Target TGT 14.40 2.87 1.42 Target
 1.42 1.42 Targets TGT 14.40 2.87 1.42 1.42 1.42 Targets TGT 14.40 2.87 1.42 1.42 1.42 1. | VulcanMatis VMC 240.13 0.13 WEX VMC 240.13 0.13 WEC Energy VEC 78.37 0.82 WEX VWE 210.35 1.70 WPC 565 0.53 VMP WPC 565 0.53 VMP WPC 565 0.53 VMP WPD 49.19 0.21 Wabtee WalgreensBoots WBA 22.63 0.39 WarnerBrosch WBA 22.63 0.39 WarnerBrosch WBD 9.96 0.32 WarnerBrosch WBD 19.66 0.32 WarnerBrosch WD 154.38 -2.33 Wastenditt WMI 183.26 0.60 Waters WT 212.30 2.62 WebsterFin WS 47.48 0.13 WeetshamSves WST 40.63 -3.01 WesterMidtittm WES 28.50 0.18 Weetshamsree WEX 42.66 0.12 WesterMidtittm WES 28.50 < |
| AlexandrikalEst ARE 11795 1.75 BankWortzel BMO 93.83 1.19 C AlexandrikalEst ARE 11795 1.75 BankWortX Mellon BK 55.62 0.40 1.2 AllgaTech ALEN 302.44 6.07 BankWortX Mellon BK 55.62 0.40 1.2 Allgatech ALEN 302.44 6.07 BankWortX Mellon BK 55.62 0.40 1.4 Allgate ALE 159.32 -0.71 BatkBodyWixs BBW 44.74 0.02 Cf Allphabet A G006, 147.53 -1.49 BelGene BCNE 146.57 -0.41 Ch Alphabet C G00G 148.73 -1.49 BelRing BRB 99.83 0.45 Cf AltarEng ALTR 90.02 2.24 Berkley WRB 80.71 0.23 Cf Amazon.com AMR 91.8 0.02 Iserklathwy B BKL 897.771 0.65 Cf Amcor AMCR 9.18 0.02 Iserklathwy A BKL 57072190.00 Ch Berklathwy B BKL 897.702.190.00 Ch Amercor AMCR 9.18 0.02 Iserklathwy A BKL 570702.190.00 Ch Amercor AMR 9.18 0.22 Ci Amercor AMCR 9.18 0.02 Iserklathwy A BKL
 | PartnaisEllias: EBR8.440.05CarevelTherap CER43.00.22CarevelTherap CER43.00.22CarevelTherap CER3.563.56harterCommsCHT. 297.83.56harterCommsCHT. 297.83.56harterCommsCHT. 297.83.56henerederafts:VIG15.831.48henerederafts:CHS7.560.73henerederafts:CHS7.560.73henerederafts:CHS7.560.73herwyCHY7.530.13herwyCHY7.530.13hundhowsCHS28.020.16hundhowsCHD12.241.34lanaCIEN56.800.14JunashowsCHN12.341.34lanashCIEN56.800.14lanashCIEN56.800.14lanashCIEN56.800.14lanashCIEN56.800.14lanashCIEN15.320.15lanchabardisCIEN17.800.12lanashCIEN17.810.13lanashCIEN17.820.02lanashCIEN17.810.13lanashCIEN17.820.10lanashCIEN17.820.10lanashCIEN17.820.10lanashCIEN17.820.20lanashCIEN17.820.20lanashCIEN17.82
 | EQTEQTSA(93)6.60i EagleMatterials EXP24.633.15i EagleMatterials EXP24.643.22EastWestBncp EVR7.16.32.22Eastmanchem EVN27.653.91EatomECP18.3081Eastmanchem EVN27.643.91eBayEDA4.341.06EcolabECQ12.900.03EdisonintELX6.730.03EdisonintELX16.170.00EdisonintELX10.170.00ElasticEST12.110.01ElasticEST12.110.01ElasticEST12.110.01ElasticEST12.110.01ElasticENT13.070.40EnongasHeiltTAS0.40EnongasHeiltTAS0.40EnongasHeiltTAS0.40EnterginsENTE10.02EnterginsENTE10.02EnterginsENTE10.02EquinarENTE10.02EquinarENTE10.02EquinarENTE10.02EquinarENTE10.02EquinarENTE10.02EquinarENTE10.02EquinarENTE10.02EquinarENTE10.02EquinarENTE10.02EquinarENTE10.02EquinarENTE10.02EquinarENTE10.02E | GODAddy GDDY 112.31 -0.41 GoldFields GFI 3.70 0.22 Godad GRAB 3.70 0.22 Granager GRAB 3.34 -0.90 Graco GGG 8.34 -0.90 Graco GGG S.14 -0.90 Graco GGG S.14 -0.90 Graco GGG S.14 -0.90 GopAeropAtra ASR 29.925 -7.66 Guidewire GWE T.778 -2.92 GopAeropatra GNR 23.00 -0.75 HF Sinclair DINO 53.00 -0.75 HSE MSE 3.83 -0.00 Haltor HLI 8.30 -0.75 HATOGATION HLI 8.33 -0.00 Haltor HLI 8.33 -0.01 Haltor HLI 8.33 -0.20 Haltor HLI -0.20 -0.11 Haltor HLI <td< td=""><td>KoreaElecPwr KEP 7.6 0.08 KraftHeinz
 KHC 36.36 0.39 Kroger KR 45.84 0.43 LKQ LKQ 49.17 1.23 LPL Financial LPLA 251.44 3.31 2.44 3.31 L3HarrisTech LHX 211.26 1.42 LabCopafAmerica LH 227.47 4.86 LamResearch LKX 201.00 -3.58 LamarAdv LAMR<107.20</td> 1.28 LasVegasSands LVS 5.4.66 0.84 LatticeSermi LSCC 71.00 1.26 1.24 LasVegasSands LVS 5.4.46 0.84 LatticeSermi LSCC 71.00 1.26 1.32 Lear LEA 1.37.46 7.11 Lear LEA 1.37.46 7.11 Lear LEM 1.47.18 4.06 Lear LEM 1.32 1.11 LibertyBroubad LBTYA 1.9.15 0.06 LibertyGlobalA L</td<> | KoreaElecPwr KEP 7.6 0.08 KraftHeinz KHC 36.36 0.39 Kroger KR 45.84 0.43 LKQ LKQ 49.17 1.23 LPL Financial LPLA 251.44 3.31 2.44 3.31 L3HarrisTech LHX 211.26 1.42 LabCopafAmerica LH 227.47 4.86 LamResearch LKX 201.00 -3.58 LamarAdv LAMR<107.20
 | NationalGrid NGG 64,58 0.36 NatWest NWG 5.34 -0.06 NetApp NITES 0.06 0.81 NetAps NTTES 10.05 1.43 NetFlix NTTES 10.05 1.43 NetRix NTES 10.03 1.83 Newronne NEW 20.39 Newront NEW 20.39 Newronne NEW 32.56 0.77 NewsCorp B WWS 20.0 0.03 NewrScorp A WMSA 20.0 0.03 NewtFachery NEE 57.55 0.97 Nextracker NKT 58.60 0.53 0.03 Nomura NMK 2.68 0.03 Noka NOK 32.6 0.01 Nordiso 0.02 0.01 Nordisource NI 2.58 0.91 Nordisource 0.01 Nordisource 0.01 Nordinormantrus NUS 10.05 0.01 Nordisource 0.01 Nordinormorus NUS< | RB (obal RBA (61.4) -0.50 RELX REX 42.08 -0.40 RPM RPM (95.53) 1.72 RTX RTX 91.14 0.63 RalphLaurer RL 1.730 2.15 RagmondJames FJ 117.03 2.15 ReagiRexond RX 154.32 2.28 RegeneryCtrs REG 6.0.70 -0.62 RegionSFinir RF 1.46 0.46 ReinsGrp RG 1.63.41 1.47 RealascanceR RNZ 2.570 0.10 Repligen REM 25.77 1.14 RenalascanceR RNM 25.27 1.25 Revtordinflexity RVT 1.25 1.40 Repligen RCM 1.25 1.41 RestarantBrands SCR 7.82 1.12 Revfordinflexity RVT 1.6.33 0.32 Robinhood RUN 18.23 1.21 0.42 Robinhood RUN | I AL Education TAL 14.36 0.77 TC Energy TRP 38.31 0.78 TD Synnex SNX 10190 0.76 TE Connectivity TEL 143.29 0.76 Telus TU 17.62 0.06 Ternium TX 37.95 0.44 TFI Intl 143.29 0.76 TEU 14.72 9.06 76 TFI Intl 143.84 1.54 TIM TIMB 16.37 0.15 TAK 70.69 0.67 760 760 0.80 0.57 T-MobileUS TNUS 161.76 0.43 0.44 0.87 77.80 0.80 0.57 TRAMORPICE TRO 170.49 2.80 0.42 0.36 7.80 0.42 0.36 Takendapharm TAK 14.43
 0.07 7.80 0.20 7.80 0.21 7.60 0.60 7.80 0.21 7.60 0.60 7.80 0.21 7.60 0.50 7.60 0.60 <td>VulcanMatis VMC 240.13 0.13 WLX YZ V WEC Energy WEC 78.37 0.82 WEX WWEX 210.35 1.79 WPC 56.55 0.95 WPP 49.19 -0.21 Wabree WPC 56.55 0.53 WPP 49.19 -0.21 Wabree WPC 56.55 0.39 WPP 49.19 -0.21 Wabree WAB 2005 WBD 200 0.32 WarnerMusic WMG 36.36 0.65 Watrers WM 188.6 0.60 WatrerStander WMS 120.20 -2.62 Watres WM 132.62 0.60 WAtres WAT 320.20 -2.62 Watsco WM 132.62 0.61 WAtsco 0.22 Webtarer WM 132.62 -0.61 Watsco WM 132.62 0.21 Webtarer 1.40 -2.62 Webtarer WT 20.53 -3.01 Webtarer -7.32 0.50 WesterNamSvS WST 406.63 -3.01 Webtarer -7.32 0.50 Webtarere</td> | VulcanMatis VMC 240.13 0.13 WLX YZ V WEC Energy WEC 78.37 0.82 WEX WWEX 210.35 1.79 WPC 56.55 0.95 WPP 49.19 -0.21 Wabree WPC 56.55 0.53 WPP 49.19 -0.21 Wabree WPC 56.55 0.39 WPP 49.19 -0.21 Wabree WAB 2005 WBD 200 0.32 WarnerMusic WMG 36.36 0.65 Watrers WM 188.6 0.60 WatrerStander WMS 120.20 -2.62 Watres WM 132.62 0.60 WAtres WAT 320.20 -2.62 Watsco WM 132.62 0.61 WAtsco 0.22 Webtarer WM 132.62 -0.61 Watsco WM 132.62 0.21 Webtarer 1.40 -2.62 Webtarer WT 20.53 -3.01 Webtarer -7.32 0.50 WesterNamSvS WST 406.63 -3.01 Webtarer -7.32 0.50 Webtarere |

New Highs and Lows		52-Wk %		52-Wk %		52-Wk %		52-Wk %		52-Wk %		52-Wk %		52-Wk %
	Stock Sym	Hi/Lo Chg	Stock Sym	Hi/Lo Chg	Stock S	ym Hi/Lo Cho	Stock	Sym Hi/Lo Cho	Stock Syr	n Hi/Lo Chạ	g Stock S	ym Hi/Lo Chg	Stock Sy	m Hi/Lo Chg
	BankofAmPfdE BACpE	23.22 1.4	CMSEngyPfdC CMSpC	c 21.68 2.4	Couchbase B	ASE 28.44 -1.5	5 EMCOR	EME 246.13 -0.3	7 Flowserve FLS	42.23 1.3	2 Groupon G	RPN 16.98 5.6	InterContinentl	5 98.40
The following explanations apply to the New York Stock Exchange, NYSE Arca, NYSE				29.79 20.0				EXP 249.01 1.3				EES 57.09 3.7	Interface TIL	
American and Nasdaq Stock Market stocks that hit a new 52-week intraday high or low	Beamrimaging BMR	34.94 371.6	CadenceDesign CDNS			RNX 40.50 -0.4	4 Ecolab	ECL 203.97 0.1	Fonar FON			CI 96.04 1.3	InvescoMtgPfdB	RpB 24.55 1.1
in the latest session. % CHG-Daily percentage change from the previous trading session.	BelFuse B BELFB				CullinanOncology C	GEM 19.68 1.7			FortuneBrands FBI	81.48 1.	5 HNI H	NI 43.47 1.5	InvescoMtgPfdC IV	RpC 23.45 1.4
Mandau Estimary 12 2024	BelFuse A BELFA	76.78 1.4	Caleres CAL	37.07 7.3	Curtiss-Wright C	N 229.92 -0.1	1 ElevanceHealth	ELV 506.98 -0.2	Freshpet FRP	T 89.90 1.4	4 HartfordFinl H	IG 91.91 0.2	IronwoodPharm IR	ND 15.54 0.3
Monday, February 12, 2024			Camtek CAMT	83.90 -1.4	CyberArkSoftware C	/BR 283.00 -3.9		ELTK 22.80 18.0	6 Frontline FRO	23.28 3.	⁸ HealthEquity H	QY 80.65 1.0	Jabil JB	L 142.44 0.5
52-Wk % 52-Wk % 52-Wk %	BerkHathwy A BRK.A		Canna-GlobalA CNGL	11.59 4.4	CymaBayTherap	32.24 25.4	⁴ EmeraldHldg	EEX 6.59 0.3	GMS GMS	89.26 -0.2	¹ HealthStream H	STM 27.77 1.2	JackHenry JK	HY 178.37 -0.1
Stock Sym Hi/Lo Chg Stock Sym Hi/Lo Chg Stock Sym Hi/Lo Ch	Derkindunity D Didid	399.48 -0.2	CapitalProduct CPLP	18.85 0.7		HAI 3.29 22.5		NIRE 246.75 0.0	GencorInds GEN	C 16.94 -1.	¹ HelixAcanIIA H	LXB 10.83 3.5	JacksonFinl JX	
AlamoGroup ALG 231.40 3.1 AppliedIndITechs AIT 189.48 -0.	Biohaven BHVN	50.23 0.3	Carlisle CSL	350.99 1.3	DLH Holdings D	LHC 17.58 0.4	⁴ Enpro	NPO 164.32 2.4	4 GeneralElec GE	140.82 0.0	⁶ Hibbett H	IBB 75.83 3.3	JacobsSolns J	145.77
	BlendLabs BLND	2.95 3.2	Carter's CRI	82.50 0.7	DTE EnergyDebE D		0 Entegris	ENTG 128.56 -0.0	6 Gentex GNT	X 35.44 -0.	⁵ HomeDepot H	D 368.72 0.6	JamesHardie JH	
AAON AAON 83.00 1.0 AlarumTech ALAR 14.98 -5.8 Aptargroup ATR 140.47 -1.		124.32 2.3	Cavcolndustries CVCO	375.25 3.1		AY 61.28 2.9	9 Equifax	EFX 256.21 2.0	GibraltarInds ROC			NST 3.55 -2.3	Janusinti JB	
ACCO Brands ACCO 6.59 2.8 Allarian ALLE 120.02 1.0 ArchCapitalPfdG ACGLN 20.73 -0.		143.56 0.9	Celcuity CELC	16.12 6.5		KS 167.05 2.0	5 Frielndemnity	ERIE 357.45 0.1	GigaCloudTech GCT			MN 38.29 0.9	JefferiesFinl JE	
ADC Theren ADCT 4.90 2.1 Allegion ALLE 133.93 1.3 Arcosa ACA 84.90 1.		148.07 -0.5	Celestica CLS	39.11 -1.1	DieboldNixdorf D			ESP 23.49 0.2	GladstoneNts2028 GLA		1 Hubbell H	UBB 364.76 -0.9	JFrog FR	
Allison Frank Low 62.99 1.8 Arcturus Inerap ARCI 41.68 5.	BowmanConsult BWMN	37.68 3.3	CentessaPharm CNTA			MRC 43.43 1.1	EvercoreA	EVR 183.99 2.8	Glaukos GKO		1 IBHunt II	SHT 217.02 0.5	JPMorganPfdGG JP	
Alpineimmune ALPN 30.65 4.6 Ardelyx AKDX 10.13 -0.		62.67 0.9	CerevelTherap CERE		DigitalRealtyPfdL D		Evertec	EVTC 42.14 1.9	GlobalIndl GIC	45.85 2.	HuntingIngalls		KB Financial KB	
ADS-TEC ADSE 9.83 0.8 Amazon.com AMZN 175.39 -1.2 AristaNetworks ANET 292.66 -0.	Braze BRZE	61.53 -0.7	CervoMed CRVO			LR 148.09 -2.3	Evolue	EOLS 14.10 0.2	GlobalPayments GPN		HysterYaleMatls H		KKR KK	
	BreezeHldgsWt BREZW	0.48 79.2		57.73 0.2	5	BRG 20.99 2.3	/	EZPW 10.57 2.0	GlobeLifeDeb2061 GLp			FI 149.11 1.5	Kadant KA	
Anerhidicken Ank 14.50 0.2 Anistongword AWI 100.45 0.		40.12 5.4	Cigna Cl	337.88 0.7		DS 429.15 3.3	ECCA possible shite	FGN 26.39	GlobeLife GL	127.36 0.		YA 46.86 1.3		MN 45.64 0.8
		22.28 2.2	CleanHarbors CLH	180.26		SGR 35.61 -3.2	2		GoldenOcean GOG	L 11.30 1.		SC 94.86 3.4	KaratPkg KR	
Affeter America and Affeter America and Avery Definison Avery	BrookfieldBusPtr BBU	25.75 1.5	CleanSpark CLSK		Donaldson D		5	FSLY 25.87 3.0	² GoldmanSachs GS		2	HR 43.93 0.8	KemperDeb2062 KN	
All Abbie of All All All All All All All All All Al	Brookfield BN	41.60 0.3	ClimbGlbl CLMB			FIN 65.58 -0.5	E-d-udcianal I	SS 80.85 1.3	GoldmanSachsPfA GSp		InceptionGrowth		KiniksaPharm KN	
	Brown&Brown BRO	81.12 -0.1 188.55 1.0	CognyteSoftware CGNT			ASH 120.57 -0.3			GoldmanSachsPfC GSp		· ·		KodiakGasSvcs KG	
	Condersi inse Babie		ColumbusMcKinn CMCO		DoubleDown D		9 FirstAdvantage		GoldmanSachsPfD GSp				KontoorBrands KT	
	ByrnaTech BYRN	10.09 1.0 363.85 0.3	ComfortSystems FIX		DrReddy'sLab		9 FirstWatchRest		GooseheadIns GSH Gorman-Rupp GRC	B OFFICE EN			Kopin KO	
ipogeezite in our zie britt teen britt our			Corre&Main CNM		DycomInds D						9 InteractiveBrkrs		KornFerry KF	
AimeiHlthTech AFJK 10.20 0.1 ApolloGlbPfdA APOpA 64.00 -0.5 BBVA BBVA 10.01 0. Airbnb ABNB 157.35 4.2 ApolloGlbMgmt APO 111.73 -1.0 BankofAmPfd4 BMLJ 22.82 1.	CBIZ CBZ CG Oncology CGON	00102 010	CoreScientificWt CORZW				-		4 GreenlightCapRe GLR 1 GridDynamics GDY			E 136.22	KymeraTherap KY	
Anono 197.39 4.2 Aponosioningine APO 111.73 -1.0 BankolAmpiru4 Binepi 22.82 1.		47.24 0.2	CORESCIENTING VIT COREM	¥ 2.08 2.1	endeauty E	F 1/9.26 -1.3	riexsteel	54.80 *1	Guadynamics GDT	N 14.50 0.		E 120.22	Continue	d on Page B11

Exchange-Traded Portfolios | wsJ.com/ETFresearch

	Largest 100 exchange-t	aded funds, latest se	ssion			ETF	Symbol		g Chg Y (%) (%		ETF	Symbo	Closing Price		YTD (%)	ETF	Symbo	Closin ol Price	g Chg (%)		ETF	Closi Symbol Pric	ng Chg æ (%)	
Monday,	, February 12, 2024 Closing Chg YTD	ETF		losing Chg Price (%)		iShMSCIEAFEValue iShNatlMuniBd	EFV MUB	51.13 107.86	0.51 - 0.14 -	0.5	JPM EqPrem JPM UltShIncm	JEPI JPST	56.15 50.33	 0.02	2.1	SPDR S&P Div TechSelectSector	SDY XLK	124.33 206.26	-0.76	-0.5 7.2	VangdMegaGrwth VangdMC	MGK 281.13 VO 235.43	0.44	1.2
ETF CommSvsSPDR	Symbol Price (%) (%) XLC 79.42 0.32 9.3	iShCoreS&P500 iShCoreS&P MC	IVV 503	3.38 -0.05 2.90 0.93		iSh1-5YIGCpBd iSh1-3YTreaBd iShRussMC	IGSB SHY IWR	51.16 81.82 70.12	0.02	-0.2 -0.3	PacerUSCashCows ProShUltPrQQQ SPDRBbg1-3MTB	COWZ TQQQ BIL		-1.19 -1.18 0.02	1.5	VangdInfoTech VangdSC Val	VGT VBR	518.19 180.87	-0.62 1.36	7.1 0.5	VangdMBS VangdRealEst VangdRuss1000Grw	VMBS 45.44 VNQ 84.40	-0.07 0.02 -0.59	
CnsmrDiscSel DimenUSCoreEg2	XLY 179.75 -0.08 0.5 DFAC 30.34 0.46 3.8	iShCoreS&P SC iShCoreS&PTotUS	IJR 107 ITOT 110			iShRuss1000 iShRuss1000Grw	IWB		-0.47	5.2 8.2	SPDR DJIA Tr SPDR Gold	DIA	388.11	0.36	3.0 -2.1	VangdExtMkt VangdDivApp	VXF VIG	168.26 175.83	1.02 0.08	3.2	VangdS&P500ETF VangdST Bond	VOO 460.46 BSV 76.71	-0.05	5.4 -0.4
EnSelSectorSPDR	XLE 84.23 1.10 0.5 XLF 39.26 0.46 4.4	iShCoreTotUSDBd iShCoreUSAggBd		5.40 7.65 0.02	-1.5 -1.6	iShRuss1000Val iShRuss2000	IWD	168.07	0.65	1.7 1.1	SPDRPtfDevxUS SPDRS&P500Value	SPDW	33.95 47.40		-0.2	VangdFTSEAWxUS VangdFTSEDevMk	VEU VEA	56.03 47.76	0.27 0.25	-0.3	VangdSTCpBd VangdShortTrea	VCSH 77.20 VGSH 58.14	0.05	-0.2
GrayscaleBitcoin HealthCrSelSect	GBTC 44.86 5.60 29.6 XLV 144.20 0.13 5.7	iShEdgeMSCIMinUS iShEdgeMSCIUSAQu		0.29 -0.07 7.63 -0.01	2.9 7.1	iShS&P500Grw iShS&P500Value	IVW IVE	81.62 176.62	-0.62 0.65	8.7 1.6	SPDRPtfS&P500 SPDRS&P500Growth	SPLG SPYG		-0.03 -0.62	5.4 8.7	VangdFTSE EM VangdFTSE Europe	VWO VGK	40.81 63.90	0.44 0.08	-0.9	VangdSC VangdTaxExemptBd	VB 216.52 VTEB 50.69	1.12 0.18	1.5 -0.7
InvscNasd100 InvscQQQI	QQQM 179.20 -0.39 6.3 QQQ 435.34 -0.39 6.3	iShGoldTr iShiBoxx\$HYCpBd	HYG 7	8.23 -0.23 7.19 -0.22	-0.3	iShSelectDiv iSh7-10YTreaBd	DVY IEF	115.61 94.58	1.27 - 0.10 -	·1.4 ·1.9	SPDR S&P 500 SchwabIntEquity	SCHF	36.93	-0.04 0.22	5.4 -0.1	VangdGrowth VangdHlthCr	VHT	264.25	0.30	8.0 5.4	VangdTotalBd VangdTotIntlBd	BND 72.39 BNDX 48.67	0.03 0.10	-1.6 -1.4
InvscS&P500EW iShCoreDivGrowth	RSP 160.01 0.68 1.4 DGRO 55.43 0.43 3.0	iShiBoxx\$IGCpBd iShMBS	LQD 108 MBB 92	2.16 -0.02	-2.0	iShShortTreaBd iShTIPSBond	SHV TIP	110.27 106.37	0104	0.1 1.0	SchwabUS BrdMkt SchwabUS Div	SCHB SCHD	58.43 77.26	0.02 0.61	5.0 1.5	VangdHiDiv VangdIntermBd	VYM BIV VCIT	113.66 75.25 80.10	0.12		VangdTotIntIStk VangdTotalStk	VXUS 57.72 VTI 249.14	0.10	-0.4 5.0
iShCoreMSCIEAFE iShCoreMSCIEM iShCoreMSCITotInt	IEFA 70.22 0.16 -0.2 IEMG 50.18 0.68 -0.8 IXUS 64.70 0.33 -0.4	iShMSCIACWI iShMSCIEAFE iSh MSCIEM		5.14 0.12 5.43 0.17 9.89 0.78	0.1	iSh20+YTreaBd iShUSTreasuryBd iSh0-3MTreaBd	TLT GOVT SGOV	93.96 22.70 100.43		·5.0 ·1.5 0.2	SchwabUS LC SchwabUS LC Grw SPDR S&PMdCpTr	SCHX SCHG MDY		-0.05 -0.57 0.95	5.4 8.4 2.0	VangdIntrCorpBd VangdIntermTrea VangdLC	VGIT VV	58.60 230.44	0.12 0.07 -0.04	-1.5 -1.2 5.6	VangdTotWrldStk VangdValue WT FRTrea	VT 105.84 VTV 153.27 USFR 50.38	0.13 0.57 -0.02	2.9 2.5 0.3

Mutual Funds Data provided by LIPPER O	Net Fund NAV Cha %		Net YTD AV Cha %Ret		Net YTE NAV Cha % Ret		et YTD ng %Ret Fund	Net YTD NAV Chg % Ret Fund	Net YTD NAV Cha %Ret
	LgCpGwld InstPre 31.90 -0.19		.24 +0.07 -0.5	LgCpGwth	66.95 -0.47 11.3	MidCap 103.58 +0	5	15.75 +0.01 0.2 Welltn	42.26 2.2
Top 250 mutual-funds listings for Nasdaq-published share classes by net assets.	MidCpInxInstPrem 30.48 +0.15			JPMorgan R Cla		NHoriz 58.46 -0			44.40 +0.09 3.5
e-Ex-distribution. f-Previous day's quotation. g-Footnotes x and s apply. j-Footnotes e and s	SAIUSLgCpIndxFd 20.80 -0.02				10.18 +0.01 -1.0				
apply. k-Recalculated by Lipper, using updated data. p-Distribution costs apply, 12b-1. r-				CorePlusBd	7.170.9				314.83 +3.01 2.3
Redemption charge may apply. s-Stock split or dividend. t-Footnotes p and r apply. v-Footnotes	SeriesOverseas 13.25			Lord Abbett I		R2040 28.30 +0		87.38 +0.72 2.8 IdxIntl	18.51 +0.06 -0.6
x and e apply. x-Ex-dividend. z-Footnote x, e and s apply. NA-Not available due to incomplete	SerLTTreBdIdx 5.60 +0.01 SmCpldxInstPrem 25.29 +0.43	-4.1 TotalBond 9 1.0 Fidelity SAI	.451.0	ShtDurInc p	3.85 0.0	5 Schwab Funds 1000 Inv r 107.74 -0	STBondAdml		
price, performance or cost data. NE-Not released by Lipper; data under review. NN-Fund not	TMktldxInstPrem 138.31 +0.07	210	.940.9	Metropolitan W	lest	5 S&P Sel 77.05 -0	JIIOIUUCHuii	1 10.17	77.68 +1.03 0.4
tracked. NS -Fund didn't exist at start of period.	TotalMarketIndex 17.46 +0.01			TotRetBdl TRBdPlan	9.011.5 8.451.5	TSM Sel r 85.00 +0	STIL SIARdin	23.81 SmValAdml 9.541.4 TotBd2	9.421.4
	TtlintidxinstPr 13.08 +0.05	-0.5 Fidelity Selects	.07 .0.01 1.2	MFS Funds	ö.421.:	TIAA/CREF Funds	Totbartanni		r 123.79 +0.34 -0.6
Monday, February 12, 2024			.16 -0.03 16.1		33.07 +0.10 0.4	EaldxInst 35.35 +0	0.02 5.0 TotintlAdmidx	1 19.47 10.02 I.I T IIII I I	r 123.82 +0.34 -0.6
Net YTD Net YTD Net YTD			ET 0.04 (0	MFS Funds Clas		IntlEaldxInst 21.91 +0		121.23 +0.05 5.0 TotSt	121.19 +0.04 4.9
Fund NAV Chg % Ret Fund NAV Chg % Ret Fund NAV Chg % R		-1.0 Tech 31		Growthl 1	100 97 -1 26 10 0	LrgCpGrldxInst 56.06 -0	.32 8.1 TxMCapAdm		INSTL FDS
	Fidelity Freedom	First Eagle Funds		Valuel	48.67 +0.16 2.2	VANGUARD ADMIRAL	TxMicapAdin TxMin r	15.34 +0.05 -0.4 Ballnst	45.70 +0.02 2.5
AB Funds US CoreEq1 37.75 +0.12 4 Murilians Shares 14.07			.11 +0.23 1.6	Natixis Funds	10.07 0.10 2.0	500Adml 463.80 -0	1.44 5.4 LISGroAdml	160.18 -0.82 9.2 DevMktsIndin	st 15.36 +0.05 -0.5
MunilnemShares 11.07 IntlVal Inst 46.18 +0.09 0.5 US CoreEq2 33.82 +0.14 4 AB Funds ADV Baird Funds US Small 44.67 +0.65 0	FF2040 10.75 +0.02	2.5 Franklin A1			25.12 -0.13 8.1	BalAdml 45.69 +0	0.02 2.5 ValAdml	59 78 +0 32 2 6 DevMktsInxin	
	Freedom2030 K 16.76 +0.03		.30 +0.01 -0.3	Northern Funds		CAITAdml 11.41	0.2 M/dcrllAdml	78 76 +0 16 3 5 ExtndInst	127.57 +1.22 2.3
LgCpGrAdv 101.43 -0.56 9.3 AggBdInst 9.711.3 US SmCpVal 44.91 +0.73 -0 American Century Inv CorBdInst 10.04 +0.01 -1.0 US TqdVal 31.77 +0.55 -0	Freedom2035 K 14.77 +0.03	1.8 FrankTemp/Frank	Adv		51.63 -0.05 5.4	CapOpAdml r 186.73 +0	4.2 Mollel Adml	50 70 ±0 16 -1 1 GrwthInst	172.71 -1.11 7.9
Ultra 79.93 -0.50 7.3 BlackRock Funds USLgVa 45.54 +0.37 2	⁴ Freedom2040 K 10.75 +0.02			Old Westbury F	ds	DivAppIdxAdm 47.71 +0	.04 3.2 Molltp Adml	72 07 2 2 InPrSein	9.281.1
American Funds Cl A HiYldBd Inst 7.02 0.5 Dodge & Cox	IUX2030IIISFIE 17.10 10.02	1.0 FrankTemp/Frankli		LrgCpStr	18.19 -0.03 4.8	EMAdmr 33.80 +0	1.05 -1.1 MinderAdml	71 02 +0 F2 0 0 INSUUX	414.78 -0.39 5.4
AmcpA 40.52 -0.05 6.3 BlackRock Funds III Balanced 101.28 +0.46	Idx2035InsPre 21.82 +0.03 Idx2040InsPre 22.66 +0.04		0.81 -0.54 6.7 .03 +0.02 2.9	Parnassus Fds		EqIncAdml 84.62 +0 ExplrAdml 106.05 +0		DS InstPlus	414.78 -0.38 5.4 86.44 +0.03 5.0
AMutIA 51.97 +0.11 1.9 iShS&P500ldxK 589.08 -0.55 5.4 GblStock 14.73 +0.08 -1	³ Idx2040InsPre 22.66 +0.04 Idx2045InsPre 23.69 +0.04	2.1 RISDV A 91 2.3 Guggenheim Funds		ParnEqFd	57.43 +0.05 4.2	ExtndAdml 127.58 +1		38.31 +0.02 3.0 MidCpInst	86.44 +0.03 5.0 64.40 +0.27 1.2
BalA 32.75 -0.01 2.4 BlackRock Funds Inst Income 12.471	² Idx2050InsPre 23.73 +0.04	2.3 TotRtnBdFdClinst 23		PGIM Funds CI		GNMAAdml 9.16	_1 6 IntlVal	40.19 +0.12 -0.4 MidCplist	317.59 +1.32 1.2
BondA 11.29 +0.01 -1.3 EqtyDivd 19.50 +0.13 1.7 Intl Stk 47.50 +0.28 -3	Fidelity Invest	Harbor Funds		TotalReturnBond			14 7.0 LifeCon	20.44 +0.02 0.3 SmCapInst	103.70 +1.15 1.5
CapIBA 65.96 +0.14 -0.4 StratincOpptyins 9.37 +0.01 -0.1 Stock 247.20 +1.41 1	⁵ Balanc 27.88 -0.01		.03 -0.69 10.9	PIMCO Fds Inst		GrwthAdml 172.70 -1		42.25 +0.06 2.0 SmCapIstPl	299.31 +3.31 1.5
CapWGrA 61.67 +0.01 2.6 TotRet 9.87 NA DoubleLine Funds	BluCh 190.06 -0.32	9.7 Harding Loevner	.05 0.07 10.7		10.95 +0.01 NA	HithCareAdml r 90.88 +0		30.79 +0.03 1.1 STIGradeIns	t 10.19
EupacA 55.66 -0.04 1.8 Calamos Funds TotRetBdl 8.72 +0.01 -1			NA NA	TotRt	8.53 NA	HYCorAdml r 5.38	PrmcpCor	33.09 +0.08 4.3 STIPSIxins	23.83
FdInvA 75.07 5.0 MktNeutl 14.32 +0.01 1.0 Edgewood Growth Instituti	Contra 18.02 -0.05	12.0 Invesco Funds A		PIMCO Funds A		InfProAd 22.78	1.1 STAR	27.23 +0.03 1.4 TotBdInst	9.54 +0.01 -1.4
GwthA 67.52 -0.12 6.9 Columbia Class I EdgewoodGrInst 48.04 -0.26 9			.25 +0.04 1.7		10.55 NA	IntlGrAdml 103.54 +0	.10 1.7 TgtRe2020	26.99 +0.02 0.4 TotBdInst2	9.421.4
HI TrA 9.49 +0.01 0.6 DivIncom I 31.29 +0.06 2.9 Federated Hermes Int	CpInc 9.76	1.7 Invesco Funds Y		PIMCO Funds 12		ITBondAdml 10.19 +0		18.54 +0.02 0.9 TotBdInstPI	9.54 +0.01 -1.4
ICAA 52.70 -0.03 4.6 Dimensional Fds TtlRtnBdl 9.421	² GroCo 35.13 -0.14		.67 +0.07 -2.5		10.55 NA	IIIGIdueAuIII 0.94	<u>1.1</u> TgtRe2030	35.91 +0.04 1.2 TotIntBdldxIn	st 29.22 +0.03 -1.1
IncoA 23.38 +0.07 -0.3 5GlbFxdInc 10.03 +0.01 0.7 Fidelity		-1.1 JHF III DispVal		PIMCO Funds In	40.55		.13 5.5 TgtRe2035	22.47 +0.03 1.6 TotStInst	121.25 +0.05 5.0
	4 LowP 44.38 +0.40		.72 +0.20 1.3		10.55 NA	LIGIQUEAUTII 7.04	3.0 TgtRe2040	40.03 +0.05 1.9 ValueInst	59.77 +0.31 2.5
NEcoA 57.41 -0.15 6.4 EmMktCorEq 22.20 -0.01 -0.9 Contrafund K6 25.71 -0.07 11		9.7 John Hancock		Price Funds	1/4/5 1 20 10 2		22 1.2 TgtRe2045	27.24 +0.04 2.2 WCM Focus	
	³ NASDAQ 202.07 -0.60		.42 +0.01 -1.0	BICRIP 1	164.65 -1.20 10.3	MuHYAdml 10.66	TgtRe2050		ns 24.09 -0.11 5.8
	0 OTC 19.90 -0.10	8.8 JPMorgan I Class			72.83 +0.01 2.9	MulntAdml 13.67	0.2 TgtRe2060	46.76 +0.07 2.3 Western Ass	
TxExA 12.40 +0.01 -0.2 IntSmVa 20.91 +0.14 -1.5 GrowthCompanyK6 24.85 -0.08 10					94.37 -0.69 9.0 72.13 -0.41 9.7	MuLTAdml 10.92	0.3 TgtRet2055	50.75 +0.07 2.3 CoreBondI	10.57 NA
WshA 59.28 +0.01 3.6 LgCo 33.33 -0.03 5.4 IntildxInstPrem 47.44 +0.15 (2 SAIUSQtyldx 20.97 -0.08	8.3 EqInc 23	.25 +0.11 1.3	LgCapGow I	/2.15 -0.41 9.7	MuLtdAdml 10.82	0.1 TgtRetInc	13.03 +0.01 0.1 CorePlusBdI	9.34 +0.01 NA

For military veteran caregivers, caregiving often starts earlier in life and lasts longer. **To better care for** your loved one, you must also care for yourself.



Get a FREE military veterans caregiving guide at Caregiving Caregiving



FINANCE & MARKETS



Coca-Cola is among a slew of companies scheduled to report their quarterly earnings results on Tuesday.

S&P Slips but Stays Above 5000 Ahead of CPI Report

By JACK PITCHER

The S&P 500 backed off its record ahead of inflation data and a spate of earnings this week

The benchmark index shed 0.1% **MONDAY'S** after 5021.84, MARKETS setting multi-

ple records last week and closing above 5000 for the first time Friday. The Dow Jones Industrial Average added 0.3% to hit a record 38797.38, while the Nasdaq Composite was 0.3% lower.

Strong economic data, encouraging corporate earnings and the rally in technology shares have continued to power U.S. stocks in 2024. Despite the S&P 500's slip on Monday, a big day for smallcaps—the Russell 2000 added 1.8%—had some investors optimistic that the index's gains can expand further beyond big tech and be sustained.

The Russell 2000 has outperformed the S&P 500 over the past two weeks after badly lagging behind in 2023.

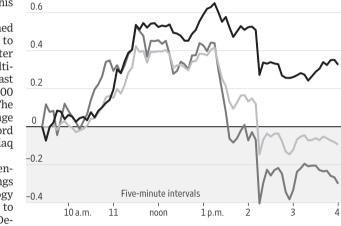
Stock-market gains have been unusually concentrated in seven large tech stocks since the beginning of last year.

Some analysts find encouragement in stocks holding up even as Wall Street has pared back its expectations for inter-

Index performance on Monday

0.8%

Dow Jones Industrial Average S&P 500 Nasdaq Composite



Source: FactSet

est-rate cuts this year. For the year, the S&P 500 is up 5.3%, after adding 24% in 2023.

Treasury yields edged lower, with the yield on the 10-year note dropping to 4.170% from 4.186% on Friday.

Investors will get their latest look at inflation data on Tuesday morning, when the consumer-price index for January is released. Price pressures have been easing, leading to expectations that the Federal Reserve will start cutting interest rates this year. A lower-

than-expected CPI reading would bolster the case for cuts sooner rather than later.

A flurry of major earnings are also due starting Tuesday, including from Coca-Cola, Kraft-Heinz, Airbnb and Marriott International. Results from S&P 500 companies so far have been encouraging, with more companies beating expectations than expected and corporate profits growing in the fourth quarter from a year earlier.

Diamondback Energy was among the S&P 500's best per-

Icahn Buys 10% Stake In JetBlue

Continued from page B1

marks his first potential public activist campaign since a short-seller attack last year shaved billions of dollars from his net worth and curtailed his ability to make big new bets. Hindenburg Research had argued his publicly traded firm, Icahn Enterprises, was overvalued and held assets at inflated prices.

Throughout the saga, Icahn continued to agitate at gene-

Carl Icahn has a

turbulent past

as a corporate

raider with the

defunct TWA.

sequencing company Illu-mina, which he had criticized for purchasing blood-test maker Grail, which it is now in the process of divesting itself of.

On Monday,

utility company **AEP** said it had reached a settlement with Icahn to add two of his representatives to the board.

Icahn has a turbulent past in the airline industry. As a corporate raider in the 1980s, he took control of struggling TWA in 1985 and sold assets. He clashed with the airline's unions and it continued to flounder, spending much of the 1990s in bankruptcy court. TWA was acquired by American Airlines in 2001.

JetBlue is plotting a new course after its plan to acquire Spirit Airlines was blocked by a federal judge last month. JetBlue battled for a year and a half to buy its no-frills rival, arguing that a merger would fuel its growth ambitions and allow it to compete more ef-

trust enforcers who had argued the deal would suppress competition and had sued to prevent it from going through. JetBlue and Spirit are appealing the decision, but industry observers are skeptical

it will be overturned. JetBlue shares have climbed since the deal was blocked, and some analysts and investors have said JetBlue might be better off avoiding the \$3.8 billion price tag to buy Spirit.

JetBlue has warned Spirit that it believes some of the deal conditions may not be met in time and it may scrap the tie-up.

JetBlue's challenges go beyond a failed

deal, however. The carrier pioneered passenger amenities such as free in-flight TV and Wi-Fi. But it hasn't turned a profit since 2019. even as larger

rivals have rebounded from the Covid-19 pandemic. Its operation has struggled with lackluster reliability, which the carrier has attributed in large part to the crowded, tricky skies above New York City, where it is based.

The carrier last month outlined a number of measures aimed at bringing down stubbornly high costs and boosting revenue. It plans to delay some aircraft deliveries and shift away from money-losing routes to focus on more lucrative leisure flying. Still, the airline's "key strategic challenge" remains its small size in an industry dominated by behemoths, Geraghty four said

-Ben Glickman contributed to this article.



fectively with the big airlines

that dominate the U.S. market. But U.S. District Judge Wil-

liam Young sided with anti-

B. Riley Bet Worries Investors

Continued from page B1

to financing statements filed with state agencies in Nevada, Delaware and Florida. known as Uniform Commercial Code filings. The UCC filings don't show the amounts borrowed.

Some of B. Riley's loans to Kahn were made or in place while two B. Riley senior executives were on Franchise Group's board, where they served from 2018 to 2020. Franchise Group didn't disclose them as related-party transactions in its proxy statements. A possible explanation for the lack of disclosure is it may not have been required. because Franchise Group itself wasn't a participant in the transactions.

A July 2023 slide presentation by the investment bank Nomura, which provided financing to B. Riley as part of the Franchise Group buyout,

included information about B. Riley's loans over the years to Kahn. The earliest one it listed was a \$37 million loan in July 2019, and by mid-2023 the principal balance on Kahn's loans was \$154 million.

The current drama has its roots in the collapse of Prophecy Asset Management, which claimed it was overseeing almost \$400 million of assets when it failed in March 2020. Prosecutors have called Prophecy a fraud that hid its trading losses. Kahn, as an outside adviser hired by Prophecy, managed most of its money and appears to have generated most of its losses.

Prophecy's former president and chief compliance officer, John Hughes, pleaded guilty in November to conspiracy to commit securities fraud and is cooperating with prosecutors. Hughes's attorney declined to comment. Kahn, 50 vears old, is one of two people referred to as unnamed coconspirators in the case, according to people familiar with the matter.

Prophecy clients in a nowresolved lawsuit alleged that Kahn secretly diverted Prophecy money to help build his





controlling stake in Franchise Group. He used his stake to help take Franchise Group private in the B. Riley-financed deal last year, which valued the company at \$1 billion.

Kahn declined to comment. He hasn't been charged, and he has denied wrongdoing. In a statement last month to Bloomberg, Kahn's lawyer, Douglas Brooks, said, "Mr. Kahn categorically denies any knowledge of wrongdoing perpetrated by the managers of Prophecy." He said that Prophdefrauded Kahn out of ecv

tens of millions of dollars and that neither B. Riley nor Franchise Group had any dealings with Prophecy.

Both issues are dated Feb. 15, 2024. The 13-week bills mature on May 16, 2024; the 26-week bills mature on

formers Monday, jumping 9.4%

after announcing a merger

with closely held rival En-

deavor Energy Resources, a

deal that will create an oil-and-

gas behemoth valued at more

its earnings release Tuesday, while **VF Corp.**, owner of

brands including the North

Face, jumped 14% after a report that an activist investor was

on Monday afternoon to trade

at the highest level since late 2021. Oil gave up some of last

week's gains, with Brent crude,

the international benchmark,

slipping 0.2% to \$82 a barrel.

At midday Tuesday, Japan's Nikkei 225 was up 2.4%. Much

of Asia is still closed for Lunar

New Year. S&P futures fell 0.1%.

AUCTION RESULTS

lere are the results of Monday's Treasury auctions. Il bids are awarded at a single price at the market-learne wield. Rates are determined by the difference

13-Week

\$2,403,294,000 \$0

98.677972

(5.230%)

5.388% 48.04%

912797FH5

26-Week

\$2,322,221,800

97.439361

912797KB2

(5.065%)

5.285% 62.75%

\$238,209,742,600 \$200,073,056,700

\$86,221,821,800 \$76,398,644,200

that price and the face value

aring yield. Rates

Applications Accepted bids

ncomp

foreign noncomp

Auction price (rate)

Bids at clearing yield accepted

Aug. 15, 2024.

Bitcoin rose above \$50,000

Airbnb added 4.2% ahead of

than \$50 billion.

gaining support.

Referring to the Franchise Group investment, a B. Riley spokeswoman, Jo Anne Mc-Cusker, said, "We remain confident in the investment proposition and believe this will turn out to be a value-enhancing transaction for our investors." She said B. Riley has secured its rights to the shares backing its loan to Kahn and has first priority over other creditors.

Whether B. Riley does have first priority is crucial. Kahn at one point pledged his Franchise Group stock to Prophecy, according to a Securities and Exchange Commission lawsuit that referred to him as "Individual 2." The SEC said Prophecy counted the amount-then worth almost \$200 million-in its net asset value shortly before it failed. It is unclear whether Kahn pledged the same shares twice-to both Prophecy and B. Riley.

Franchise Group itself had been struggling. It reported combined net losses of \$228 million during its last six quarters as a public company,

mainly owing to soaring interest expenses.

The fallout from the deal has shaken confidence in B. Riley, which manages about \$24 billion for clients and provides investment-banking services mostly for small firms.

The two B. Riley executives who served on Franchise Group's board were Bryant Riley, the financial company's co-founder and co-CEO, and Kenneth Young, its president. They stepped down from Franchise Group's board in March 2020, the same month Prophecy collapsed. The B. Riley spokeswoman said their departures had been previously planned and that "B. Riley had no role in Prophecy in any capacity."

Franchise Group reported other transactions with B. Riley as related-party dealings while the two executives were board members, but not B. Riley loans to Kahn. Bryant Riley and Young declined to answer questions about the disclosures, according to the B. Riley spokeswoman. Kahn joined Franchise Group's board in September 2018 and became its CEO in October 2019.

Prophecy investors grew anxious about its situation in early 2020. LyonRoss Capital Management, a New York investment firm, sent an analyst to figure out what Prophecy owned. He "dramatically discovered Prophecy's secret \$160 million side account with Kahn and an additional \$36 million in hidden soft loans to Kahn," LyonRoss said in a lawsuit against Prophecy, Kahn and others.

LvonRoss in its complaint said Kahn had used more than \$100 million of the side-account funds to buy Franchise Group shares. The lawsuit was dismissed in 2022, and the parties went to arbitration, the outcome of which wasn't disclosed.

The death blow to Prophecy came in March 2020 when its funds' accounting firm, Deloitte & Touche, withdrew its audit reports for 2018 and resigned. Prosecutors said Deloitte resigned after uncovering the fraud. Deloitte representatives didn't respond to requests for comment. Deloitte also was Franchise Group's auditor and remained so after resigning from Prophecy.

New Highs and Lows	52-Wi Stock Sym Hi/Lo		Wk % 52-Wk % /Lo Chg Stock Sym Hi/Lo Chg		52-Wk % Sym Hi/Lo Chg Stock	52-Wk % Sym Hi/Lo Chg Stock	52-Wk % Sym Hi/Lo Chg
Continued From Page B9 52-Wk % 52-Wk % 52-Wk %		2.1 SCETrustVIIPfd SCEpM 26.0 1.1 SEI Investments SEIC 67.5		TrueCar TRUE 4.00 2.6 Westlake Turkcellilletism TKC 5.73 2.7 WeycoGroup		URO 0.20 -14.0 Next.e.GO	EGOX 0.16 -3.1 NUTX 0.11 -1.3
Stock Sym Hi/Lo Chg MercurityFintech MFH 3.50 -2.8 NaviosMaritime NMM 29.92 5.	PebblebrookPfdG PEBpG 21.69			TwistBiosci TWST 40.83 6.3 WhiteMtnIns		OEV 0.15 -1.9 Peraso	PRSO 1.50 -9.3
Kyndryl KD 22.63 -2.8 MerrimackPharm MACK 14.21 1.4 NewOrientalEduc EDU 90.88 3.	PebblebrookPfdE PEBpE 22.82			TyraBiosciences TYRA 20.00 5.2 Williams-Sonor	na WSM 231.16 3.1 CareMax C	MAX 4.61 -7.1 PixieDustTech	PXDT 4.40 -5.2
Lensar LNSR 5.23 -3.3 Merus MRUS 42.56 2.5 Nkarta NKTX 12.20 1.				US Foods USFD 47.76 1.8 WillisTowers	279100 012	ETY 0.45 -6.9 RebornCoffee	REBN 1.99 -10.8
La-Z-Boy LZB 39.87 2.0 Metagenomi MGX 12.22 9.3 Nordson NDSN 266.51 0.		2.6 SeaStarMedicalWt ICUCW 0.1		US Lime&Min USLM 266.88 0.7 WooriFinI		OEP 0.45 -9.8 ReShapeLife	RSLS 0.18 -2.0
LamResearch LRCX 924.22 -0.4 Metlife pfA METpA 24.33 0.6 Nova NVMI 161.07 -2.			0.32 SynchronossNts26 SNCRL 20.89 4.8	Action Hamilton		YAN 0.56 -0.2 Scinailmmun	SCNI 0.46 2.4
				UltraClean UCTT 44.89 -1.4 Y-mAbsThera	p INAD 14.47 7.2	C.WS 0.47 62.2 ShiftPixy	PIXY 4.15 -1.6
LegacyHousing LEGH 26.30 2.6 MillerIndustries MLR 44.30 1.4 Nuvalent NUVL 84.61 1.	· ·			UnitedRentals URI 673.68 2.0 Zedge	ZDOL 9.10 -9.1	ATS 1.08 -11.0 SingularityFut	SGLY 3.31 -18.3
Ledos LDOS 119.40 0.9 minicials techs inter views in the set				UniversalHealthB UHS 164.96 1.3 Zymeworks	ZYME 11.87 6.0 eGain	GAN 5.50 2.8 SocialLvgl A	SLAC 8.33 -1.2
Lenna B LEND 147.90 2.6 modifienting most random the solution		3.7 SimonProperty SPG 147.4		UrbanOutfitters URBN 43.41 -0.7		ZFL 1.25 -3.0 SolidionTech	STI 0.86 -10.0
		1.2 SiriusPoinPfdB SPNTpB 25.5				FIE 0.08 -6.8 SunshineBio	SBFM 0.18 -11.5
Elletimebrands ECOI 9.59 0.1	5 PublicStoragePfG PSApG 24.91			Veecolnstr VECO 35.38 1.6 VeraTherap VERA 46.59 3.9 ADDvantage		BLG 6.53 7.4 Synaptogenix	SNPX 0.16 -13.3
	PublicStoragePfdR PSApR 19.30				inducyinedicii v	UTS 8.23 -14.4 Synlogic	SYBX 1.57 -2.8
Enconteduc Live 10.00 4.2		10.0 SmithDouglas SDHC 28.4				TBP 4.33 -9.8 TH Intl	THCH 1.30 3.3
Encontelectife and Estilization of the			7.72 -0.5 Tennant TNC 99.60 2.0			IDB 52.60 -1.4 Techprecision	TPCS 3.50 -5.3
		1.6 SpectrumBrands SPB 88.1				IAE 72.22 0.8 Tuniu	TOUR 0.60 1.5
			1.68 8.1 TevaPharm TEVA 13.02 7.5				UNG 16.06 -5.7
			4.82 -0.1 Textainer TGH 49.78 0.93 0.2 TopBuild BLD 403.34 2.1		indimentional i		
MYR Group MYRG 159.79 0.6 Napco Security NSSC 46.26 2.5 ProceptBio PRCT 51.18 1.						MNN 0.48 -4.7 UrbanOne D	
				WattsWater WTS 219.52 1.0 AtlasClear WellsFargoPfdAZ WFCpZ 21.23 0.5 AutonomixMe	ATCH 4.50 -31.8 IndependenceContr I ed AMIX 4.00 -13.4 LakeshoreAcgnII L		VIAO 0.76 -2.6
MartinMarietta MLM 541.81 1.0 NGL EnergyPfdC NGLpC 32.08 1.1 Paccar PCAR 106.41							VLCN 1.56 -1.1
	7 RenaissancePfdF RNRpF 25.10			WellsFargoPfdAA WFCpA 21.07 0.3 BBB Foods		FLY 3.26 -5.3 WiSA Tech	WISA 0.04 -36.9
				WellsFargoPfdADD WFCpD 19.16 0.3 BruushOralCa		EG 20.29 2.1 ZaiLab	ZLAB 18.18 -2.5
McGrathRent MGRC 130.86 0.1 NanoLabs NA 4.75 71.2 Parsons PSN 68.55 0.	6.01 RushStreetInt RSI 6.01	-0.7 Stereotaxis STXS 2.7	2.77 5.4 TriumphFinl TFIN 82.22 1.4	Wescolntl WCC 195.43 -0.7 CN Energy	CNEY 1.21 -1.2 MesaRoyalty	MTR 9.30 -6.1 Zoomcar	ZCAR 1.70 -4.6